

Golden Valley Charter Schools Regular Meeting of the Board of Trustees 6550 Filbert Ave. Orangevale, CA 95662

May 22, 2024

Board Meeting Access Information

Date: Wednesday, May 22, 2024

Time: 4:30 p.m.

Primary Location: Golden Valley Orchard, Room 9, 6550 Filbert Ave, Orangevale, CA 95662

Remote Location: Golden Valley River School, Library, 9601 Lake Natoma Dr, Orangevale, CA

95662

Zoom Link: Topic: BOT_2024.05.22

Time: May 22, 2024 04:30 AM Pacific Time (US and Canada)

Join Zoom Meeting

https://us02web.zoom.us/j/81795282345?pwd=ekt4OG5ZeWN4RmpWRVM3a2l

jSWRwQT09

Meeting ID: 817 9528 2345

Passcode: 503039

One tap mobile

+16694449171,,81795282345#,,,,*503039# US

Dial by your location • +1 669 900 9128 US

Find your local number: https://us02web.zoom.us/u/kd6DfqMBwb

This meeting is being conducted in person and will be available to the public via teleconference through the Zoom platform.

Members of the public who wish to comment during the Board meeting may do so in person at the primary meeting location, a remote meeting location, or use the "raise hand" tool on the Zoom platform. Members of the public may also email their comments to the Board at bot@qvcharter.org; emailed comments will be summarized by the board chair. Individual comments are limited to three (3) minutes. The Board will limit the total time for public comment to fifteen minutes. The Board reserves the right to mute or remove a participant from the meeting if the participant unreasonably disrupts the Board meeting.

Disability Accommodations. A person with a disability may contact the central office at (916) 597-1477, or email the board at bot@qvcharter.org at least 48 hours before the scheduled board meeting to request receipt of an agenda and other distributed writings in an appropriate alternative format or to request disability-related modifications or accommodations, including auxiliary aids or services, in order to participate in the public board meeting.



Golden Valley Charter Schools Regular Meeting of the Board of Trustees 6550 Filbert Ave. Orangevale, CA 95662

May 22, 2024

Regular Meeting Agenda

1. **Call to Order** – 4:30p.m.

(K. Gerski-Keller)

2. **Roll Call** – 4:30 p.m.

Board Members: Katie Gerski-Keller, Adam Errington, Ekaterina Khmelniker, Stephen Quadro, Meredith Willsen.

- 3. **Board Member Exigencies and Remote Attendance** 4:31 p.m. **(***K. Gerski-Keller***) Action:** Shall the board approve any board members to participate in this board meeting from a remote location due to unexpected emergencies per AB 2449?

 <u>Information</u>: Members must publicly disclose at the meeting before any action is taken, whether any other individuals 18 years of age or older are present in the room at the remote location with the member, and if so, the general nature of the member's relationship with any such individuals; and ensure their meeting participation using both visual and audio technology.
- 4. Flag Salute/Quote/Moment of Silence 4:35 p.m.

(C. Buckley)

5. **Public Comment** – 4:35 p.m.

This portion of the meeting is set aside for members of the audience to make public comments or raise issues that are not specifically on the agenda or for those that are on the agenda in areas of Board jurisdiction. These presentations are limited to three (3) minutes and the total time allotted to non-agenda items will not exceed fifteen (15) minutes.

- 6. **GVOS Local Control Accountability Plan PUBLIC HEARING** 4:50 p.m. (K. Gerski-Keller)

 <u>Discussion</u>: The board chair will open a public hearing to receive public comments on Golden Valley Orchard School's (GVOS) Local Control Accountability Plan (LCAP).
- 7. **GVRS Local Control Accountability Plan PUBLIC HEARING** 5:20 p.m. (K. Gerski-Keller)

 <u>Discussion</u>: The board chair will open a public hearing to receive public comments on Golden Valley River School's (GVRS) Local Control Accountability Plan (LCAP).
- 8. **2024/2025** Budget for Golden Valley Orchard (GVOS) 5:50 p.m. (S. Lefkowitz) Discussion: The board shall discuss the 2024/2025 budget for Golden Valley Orchard School.
- 9. **2024/2025** Budget for Golden Valley River (GVRS) 6:05 p.m. (S. Lefkowitz) Discussion: The board shall discuss the 2024/2025 budget for Golden Valley River School.
- 10. Faculty Reports 6:20 p.m.

<u>Faculty Chair Report, Orchard</u>: Orchard Faculty Chair, Heather Peery, will present items of interest to the board. (H. Peery)

<u>Faculty Chair Report, River</u>: River Faculty Chair, AJ Lacoste, will present items of interest to the board.

(A. Lacoste)



Golden Valley Charter Schools Regular Meeting of the Board of Trustees 6550 Filbert Ave. Orangevale, CA 95662

May 22, 2024

11. Executive Reports – 6:30 p.m.

Board Chair Report: Board of Trustees Chair, Katie Gerski-Keller, will present items of interest to the board.

Executive Director Report: Executive Director, Caleb Buckley, will present items of interest to the board.

12. **Public Employee Contract** – 6:45 p.m.

(K. Gerski-Keller)


Action: Shall the board approve an employment contract for the Executive Director for July 1, 2024-June 30, 2027?

13. Recitation of the Motto of the Social Ethic – 6:50 p.m.

The healing social life is found
When in the mirror of each human soul
The whole community finds its reflection,
And when, in the community,
The virtue of each one is living.

14. **Adjournment of the meeting** – 6:51 p.m.

(K. Gerski-Keller)



LOCAL CONTROL ACCOUNTABILITY PLAN (LCAP) 2024-25

- Purpose of Hearing
- New 3-year LCAP
- Educational Partner Engagement
- Drafts of LCAP Reports
- Annual Update



ALL STUDENTS WILL BE PROVIDED ACCESS TO A COMPREHENSIVE PUBLIC WALDORF-INSPIRED CURRICULUM THAT IS RIGOROUS, RELEVANT, AND ENGAGING.

Metrics will evaluate:



Appropriately assigned teachers



Access to instructional materials



Implementation and Access to Academic Content Standards



Pupil Achievement on Statewide Assessments



Broad Course of Study



Other Pupil
Outcomes (local
assessments)

3

DEVELOPMENTALLY APPROPRIATE EDUCATION:

ALL STUDENTS WILL BE PROVIDED ACCESS TO A COMPREHENSIVE PUBLIC WALDORF-INSPIRED CURRICULUM THAT IS RIGOROUS, RELEVANT, AND ENGAGING.

Actions related to goal:

Support teachers in creating classrooms with rich-academic language engaging tasks, and targeted assessment for ELA and mathematics.







Enrichment Opportunities

Professional Development

Specialty Classes

Central Office System Supports for Continuous Improvement

Supports and Services for Students with Exceptional Needs Class Teachers

Classroom Supplies



THE SCHOOL WILL PROMOTE THE COMPLETE EDUCATION, BOTH ACADEMICALLY AND SOCIALLY, TO ENSURE THE SUCCESS AND SAFETY OF ALL STUDENTS.

Metrics will evaluate:



Safe, Clean & Functional School Facility (FIT tool)



School Attendance Rate



Middle School Dropout Rate



School Climate Survey

5

INTENTIONAL CULTURE OF CARE:

THE SCHOOL WILL PROMOTE THE COMPLETE EDUCATION, BOTH ACADEMICALLY AND SOCIALLY, TO ENSURE THE SUCCESS AND SAFETY OF ALL STUDENTS

Actions related to goal:

Facility

Mindfulness/Renewal Room

School Climate Improvement

Universal Meals

VIBRANT LEARNING COMMUNITY:

THE SCHOOL WILL BUILD RELATIONSHIPS TO CONNECT STUDENTS AND FAMILIES WITH PROGRAMS AND RESOURCES TO HELP FOSTER HEALTHY LEARNING OPPORTUNITIES FOR ALL STUDENTS.

Metrics will evaluate:









Local Indicator: Parental Involvement and Family Engagement

Chronic Absenteeism Rates

Pupil Suspension Rates

Pupil Expulsion Rates

7

VIBRANT LEARNING COMMUNITY:

THE SCHOOL WILL BUILD RELATIONSHIPS TO CONNECT STUDENTS AND FAMILIES WITH PROGRAMS AND RESOURCES TO HELP FOSTER HEALTHY LEARNING OPPORTUNITIES FOR ALL STUDENTS.

Actions related to goal:

Accessible and Responsive Schools for Students with Exceptional Needs Accessible and Responsive Schools for Unduplicated Pupils

Family and Community Engagement



2023–24 Local Control and Accountability Plan Annual Update

The instructions for completing the Local Control and Accountability Plan (LCAP) follow the template.

Local Educational Agency (LEA) Name	Contact Name and Title	Email and Phone	
Golden Valley Orchard		cbuckley@goldenvalleycharter.org 916-597-1478	

Goals and Actions

Goal

Goal #	Description
Goal 1	The school will provide students with appropriate learning conditions.

Measuring and Reporting Results

Metric#	Metric	Baseline	Year 1 Outcome	Year 2 Outcome	Target for Year 3 Outcome	Current Difference from Baseline
1	Teachers will be evaluated using the approved Golden Valley evaluation process and forms.	100% of teachers are evaluated. Due to the pandemic and distance learning, no teachers were formally observed in person during the 2020-21 school year.	achieved at least 75% of their evaluation in the	teachers achieved at least 75% of their evaluation in the "Meeting	evaluated class teachers achieved at least 75% of	100% of teachers will be formally evaluated in person and will achieve 75% of their evaluation in the "Meeting Expectation" range.
	teachers attending professional development opportunities.	offered online	Over 95% of teachers attended professional development opportunities offered in 2021-22.	teachers attended professional development opportunities	teachers attended professional development	95% of full-time teachers will attend annual professional development opportunities in person.

		conference platform or online self-study during the 2020-21 school year.				
3	Monitoring teachers' credential status.	currently hold a preliminary or clear California teaching credential.	teachers hold a preliminary or clear credential, while 20% hold an internship	90% of the teachers hold a	for their cleared	100% of teachers will hold a California preliminary or clear teaching credential.

Goal Analysis

An analysis of how this goal was carried out in the previous year.

A description of any substantive differences in planned actions and actual implementation of these actions.

No substantive difference between planned and actual implementation of actions.

An explanation of material differences between Budgeted Expenditures and Estimated Actual Expenditures and/or Planned Percentages of Improved Services and Estimated Actual Percentages of Improved Services.

One difference in expenditures was with the Teaching Staff action. The school expanded and opened an additional kindergarten and first grade classroom. This resulted in higher than planned expenditures for the current school year. Lastly, expenditures for the Waldorf Teacher Training action were higher that anticipated due to more staff than planned participating in the last portion of the Waldorf training that necessitate much high travel expenses and tuition.

An explanation of how effective the specific actions were in making progress toward the goal.

The actions were effective in making progress toward the anticipated end result of most metrics. One area where the school did not meet the anticipated outcomes was for monitoring teacher credential statuses. With the statewide teacher shortage the school has had to employee teachers in internship programs and these teachers lack a preliminary or clear credential. The school has also had to utilize teachers that are teaching out-of-field for their given CA credential in order to provide accelerated math classes to middle school students. This also resulted in the school not meeting the goal of having 100% of teachers holding a preliminary or clear CA credential for their current teaching assignment.

A description of any changes made to the planned goal, metrics, desired outcomes, or actions for the coming year that resulted from reflections on prior practice.

Moving forward Goals 1 and 2 will be combined into one goal with more comprehensive metrics and actions. Actions will be more focused and specific to meet the specific needs of students as data reflects a need.

Goal

Goal #	Description
Goal 2	The school will provide a high-quality educational system and comprehensive instructional public Waldorf inspired program to increase achievement in the classroom through the use of multiple measures including local and state assessments and accountability targets.

Measuring and Reporting Results

Metric #	Metric	Baseline	Year 1 Outcome	Year 2 Outcome	Target for Year 3 Outcome	Current Difference from Baseline
1	Smarter Balanced Mathematics Assessment- average distance from standard	administered, local assessments were used in lieu of the CAASPP per	Incal accessments	Dashboard, school was 50.9 points below standard in	On the 2023 Dashboard, school was 48.2 points below standard in mathematics.	The school will achieve and average distance from standard of 45.9 points below standard or higher in mathematics 2023 on the Dashboard.
	ELA-average distance from	administered, local	21CAASPP was not administered,	Dashboard, school	Dashboard, school was 7.9 points	The school will achieve an average distance from standard score of 5

		CAASPP.	were used in lieu of the CAASPP. The 2021-22 CAASPP data will be reported in Year 2 Outcome.		Arts.	points below standard or higher in ELA on the 2023 Dashboard.
3	to California state content standards and curriculum frameworks, as well as any necessary intervention, accommodations, and account for the needs of individual students, including unduplicated students (i.e. English learners, low-income students, and foster youth) and students with disabilities.	students had access to a broad course of study that includes all subject areas defined in Ed Code 51210 and 51220 as measured by master schedules and course offerings.	students had access to a broad course of study that includes all subject areas defined in Ed Code 51210 and 51220 as measured by master schedules and course offerings.	students had access to a broad course of study that includes all subject areas defined in Ed Code 51210 and 51220 as measured by master schedules and course offerings.	access to a broad course of study that includes all subject areas defined in Ed Code 51210 and 51220 as measured by master schedules and course offerings.	All students have access to a broad course of study that includes all subject areas defined in Ed Code 51210 and 51220 as measured by master schedules and course offerings.
4		become the baseline.	of the students in grade 3-8 that were assessed scored at or above grade level in language	students assessed in grades 3-8 scored at or above grade level in language arts on	students assessed in grades 3-8 scored at or above	Maintain or improve performance as measured by Fastbridge Reading.

			aReading assessment. 58% of the students in grade 3-8 that were assessed scored at or above grade level in language arts on the Fastbridge AUTOreading assessment. This data is the baseline for the next two school years.	assessment. 56% of students assessed scored at or above grade level on the Fastbridge AUTOreading	aReading assessment. 58.2% of students assessed scored at or above grade level on the Fastbridge AUTOreading assessment.	
5	Fastbridge Math	2021 data will become the baseline.	level in mathematics on the Fastbridge aMath assessment. 40% of the students in grade 3-8 that were assessed scored at or above grade level in mathematics on the Fastbridge CBM Math Automaticity	students assessed in grades 3-8 scored at or above grade level in mathematics on the Fastbridge aMath assessment, and 41% of students assessed scored at or above grade level on the Fastbridge	Fastbridge aMath assessment, and 54.2% of students	Maintain or improve performance as measured by Fastbridge Math.

Goal Analysis

An analysis of how this goal was carried out in the previous year.

A description of any substantive differences in planned actions and actual implementation of these actions.

There were no substantive difference in planned actions and actual implementation of these actions.

An explanation of material differences between Budgeted Expenditures and Estimated Actual Expenditures and/or Planned Percentages of Improved Services and Estimated Actual Percentages of Improved Services.

The actual expenses related to the Educational Support action were considerably higher. Due to the increased behavioral and social emotional needs of the students coming out of the pandemic, the school had to bring in two contracted Registered Behavioral Technicians under the supervision of a Board-Certified Behavior Analyst to provided necessary support and interventions to students. The instructional materials and supplies costs were nearly double what was planned. While the school prioritized the funds available to each class teacher it did not anticipate the increased cost for the specialty class program and educational support program.

An explanation of how effective the specific actions were in making progress toward the goal.

While the LEA did not meet the expected outcome for ELA and Mathematics on the Dashboard (metric 1 and 2) there was improvement from the baseline Dashboard data from 2022, therefore, the actions were effective in making progress toward the goal (a gain of 2.1 points in mathematics and 2.7 points in ELA).

A description of any changes made to the planned goal, metrics, desired outcomes, or actions for the coming year that resulted from reflections on prior practice.

The goal of the LEA moving forward will be to build upon the progress made in student achievement scores. Overall, the students are closing the learning loss that was the result of the pandemic. The LEA will aim to improve achievement scores for unduplicated pupils, students with exceptional needs, and chronically absent students as the achievement scores for these student groups have not increased at the rate of the whole student population of the LEA.

Goal

Goal #	Description
Goal 3	The school will enhance parent engagement and improve communication among home and school stakeholders.

Measuring and Reporting Results

Metric #	Metric	Baseline	Year 1 Outcome	Year 2 Outcome	Target for Year 3 Outcome	Current Difference from Baseline
1	Provide Parent Enrichment opportunities to all parents.	In 2020-21, GVOS was able to offer 7 virtual parent enrichment opportunities on various relevant topics.	In 2021-22, GVOS was able to offer two virtual and one in-person parent enrichment opportunities on various relevant topics.	In 2022-23, GVOS was able to offer 3 parent enrichment opportunities on various relevant topics.	parent enrichment opportunities on	GVOS offered parent enrichment opportunities for all parents.
2		the school utilized Parent Square to communicate with families. The school also will be utilizing	In 2021-22 100% of the school utilized Parent Square to communicate with families. The school also will be utilizing the Aeries platform starting in the 2021-22 school year.	the school utilized Parent Square to communicate with families in	communicate with families in conjunction with the Aeries Student	100% of school utilized Aeries Communication/Parer
3	Seek parent input & promote parental participation in programs for unduplicated students and students with exceptional needs.		Full Implementation according to the local indicator self-reflection tool Fall 2021 Dashboard.	Full Implementation according to the local indicator self-reflection tool Fall 2022 Dashboard.	according to the local indicator self-reflection tool Fall	Full Implementation according to the local indicator self-reflection tool Fall 2023 Dashboard.

Goal Analysis

An analysis of how this goal was carried out in the previous year.

A description of any substantive differences in planned actions and actual implementation of these actions.

There were no substantive difference in planned actions and actual implementation of these actions.

An explanation of material differences between Budgeted Expenditures and Estimated Actual Expenditures and/or Planned Percentages of Improved Services and Estimated Actual Percentages of Improved Services.

All planned budgeted expenditures were relatively close to the actual expenditures.

An explanation of how effective the specific actions were in making progress toward the goal.

The actions were effective in meeting the desired outcomes listed for each of the metrics for this goal.

A description of any changes made to the planned goal, metrics, desired outcomes, or actions for the coming year that resulted from reflections on prior practice.

In the next LCAP cycle there will be an emphasis on collaborating with educational partners more to engage in discussion and collaboration to better meet the unique needs of identified student groups to support the continued improvement of students.

Goal

Goal #	Description
1030314	The school will promote complete education, both academically and socially, by providing support systems to ensure that all students successfully access the curriculum.

Measuring and Reporting Results

Metric #	Metric	Baseline	Year 1 Outcome	Year 2 Outcome	Target for Year 3 Outcome	Current Difference from Baseline
1	Students in grade 5 and higher will participate annually in the GVOS feedback survey.	with an opportunity to participate in the GVOS feedback survey via link in	6-8 were provided with an opportunity to participate in the GVOS feedback survey.	grades 5-8 were provided with an opportunity to participate in the GVOS feedback	grades 5-8 were provided with an opportunity to participate in the School Climate	Students in grades 5-8 will be provided with an opportunity to participate in the GVOS feedback survey.
	Maintain 1% or lower suspension rate	.01% in 2020-21	· •	The school had a suspension rate of 2.15% in 2022-23	suspension rate of	1% or lower

				0.26% from the	an increase of 1.79% from the previous year.	
3	Decrease pupil chronic absenteeism rate annually between 0.1 to 0.3%	4.37%	34% as of May 2022-quarantines an isolations due to COVID-19 seriously impacted the 2021-22 chronic absenteeism rate.	the chronic absenteeism rate is 30.1%a decrease		4.07% or lower
4	Maintain student attendance above the 95% average.	97.442%	86% as of May 2022-quarantines an isolations due to COVID-19 seriously impacted the 2021-22 attendance rate.	91.6% as of May 2023	93.5% as of May 2024	more than 95%

Goal Analysis

An analysis of how this goal was carried out in the previous year.

A description of any substantive differences in planned actions and actual implementation of these actions.

There were no substantive difference in planned actions and actual implementation of these actions.

An explanation of material differences between Budgeted Expenditures and Estimated Actual Expenditures and/or Planned Percentages of Improved Services and Estimated Actual Percentages of Improved Services.

The expenditures for actions 2,3, and 4 were higher than originally budgeted for. The cost for food and cost increased the actual expenditures for the meal program offered at the LEA substantially. Another large factor in the difference in cost was that the school does not have an operational cost and would not be able to run a more cost-effective self-operational meal program unless our authorizing district was willing and able to remodel the school kitchen. In Sacramento there is only one school meal vendor available, and the cost was considerable to the school due to transporting meals from out of town every day. The reimbursement for meals covered the cost of the meals but did not cover most of the operational costs associated with the meal program. The expenditures for the ELO program

were higher than anticipated mostly due to the need for additional staff to maintain program ratios as well as the addition of a position to oversee the program management. The costs for materials increased significantly over what was budgeted due to the increased student enrollment in the program. The Mindfulness Room budget underestimated the total personnel and materials cost for the management of the new program.

An explanation of how effective the specific actions were in making progress toward the goal.

While the LEA did not meet the expected outcome for attendance rates there was vast improvement in this area. The attendance rates continue to improve each year and look more like pre-pandemic attendance rates. In the same respect, chronic absenteeism rates, while still high, have decreased significantly. From 22-23 to 23-24 the chronic absenteeism rate was reduced by nearly half. While there are programs and systems in place to help students with behavior and social emotional learning, the suspension rates continue to increase each year.

A description of any changes made to the planned goal, metrics, desired outcomes, or actions for the coming year that resulted from reflections on prior practice.

The LEA will continue to work towards improving attendance rates and chronic absenteeism rates annually. There will be a shift toward implementing early interventions with students categorized as being chronically absent. The LEA will continue it's work with behavioral intervention and supports, but will monitor and adjust actions to better support the students. The LEA will focus on student groups that have not shown progress at the same rate as the "overall" student group, such as homeless students, socioeconomically disadvantaged students, and students with disabilities.

Goal

Goal #	Description
10-0215	The school will have positive growth in math and language arts assessment scores for unduplicated pupils identified as socioeconomically disadvantaged.

Measuring and Reporting Results

Metric#	Metric	Baseline	Year 1 Outcome	Year 2 Outcome	Target for Year 3 Outcome	Current Difference from Baseline
	increase the average distance from standard	Dashboard, students identified as	CAASPP was not administered, local assessments were	Dashboard, students identified as	Dashboard, students identified as	On the 2023 Dashboard, students identified as socioeconomically

	0 0	scored 66.8 points below standard on	2021-22 CAASPP data will be reported in Year 2	scored 66.8 points below standard on	disadvantaged scored 65.9 points below standard on the Mathematics SBAC assessment.	disadvantaged will score at least 61.8 points below standard (or higher) on the mathematics SBAC assessment.
2	The school will increase the number of unduplicated pupils identified as socioeconomically disadvantaged that score at or above grade level	In 2021-22, 46% unduplicated pupils performed at or above grade level on the aMath Fastbridge	performed at or	pupils identified as socioeconomically disadvantaged in	In 23-24, 12.5% of students identified as unduplicated pupils identified as socioeconomically disadvantaged in grades 3-8 were at or above grade level on the aMath assessment.	By 2023-24, 56% unduplicated pupils identified as socioeconomically disadvantaged will perform at or above grade level on the aMath Fastbridge assessment.
3	The school will increase the number of unduplicated pupils identified as socioeconomically disadvantaged that score at or above grade level (College Pathways and Low Risk	students identified as socioeconomically disadvantaged in grades 3-8 were at	N/A	students identified as socioeconomically disadvantaged in	In 23-24, 55.6% of students identified as socioeconomically disadvantaged in grades 3-8 were at or above grade level on the aReading assessment.	In 23-24, 71% of students identified as socioeconomically disadvantaged in grades 3-8 were at or above grade level on the aReading assessment.

each	ssment by 5% year.					
increa avera from (DFS undu identi socio disad at lea annu SBAC Engli	standard b) points for plicated pupils ified as beconomically dvantaged by ast 5 points ally on the	Students identified as socioeconomically disadvantaged scored 11.6 points below standard on the English Language Arts SBAC assessment.	N/A	as socioeconomically disadvantaged scored 11.6 points below standard on the English Language Arts	Students identified as socioeconomically disadvantaged scored 12.4 points below standard on the English Language Arts	On the 2023 Dashboard, students identified as socioeconomically disadvantaged will score at least 5.6 points below standard on the English Language Arts SBAC assessment.

Goal Analysis

An analysis of how this goal was carried out in the previous year.

A description of any substantive differences in planned actions and actual implementation of these actions.

No further materials or support was needed for the newly adopted math curriculum.

An explanation of material differences between Budgeted Expenditures and Estimated Actual Expenditures and/or Planned Percentages of Improved Services and Estimated Actual Percentages of Improved Services.

All of the expenditures tied to this goal were for devices to support the implementation of programs to provide interventions for low income students with identified need. Title I funds were used to purchase the materials.

An explanation of how effective the specific actions were in making progress toward the goal.

The actions for interventions were not effective in meeting the metrics of this goal. Identified students did not meet the desired outcomes for any of the metrics for the goal.

A description of any changes made to the planned goal, metrics, desired outcomes, or actions for the coming year that resulted from reflections on prior practice.

The goals and actions for the new LCAP will focus on improving identifying students in need of intensive academic interventions with an emphasis on all unduplicated pupils. Actions for professional development will focus on supporting students in the classroom with differentiation, unique needs of unduplicated pupils, and increasing academic rigor and depth of knowledge. There will also be actions to develop advisory committees to increase the educational partners voice around the needs of specific student groups and how to support these student at home and school. The process for identifying students in need of more intensive academic interventions will be developed to improve upon the efficiency and efficacy of intensive interventions with an emphasis on unduplicated pupils.

Instructions

For additional questions or technical assistance related to the completion of the Local Control and Accountability Plan (LCAP) template, please contact the local county office of education (COE), or the California Department of Education's (CDE's) Local Agency Systems Support Office, by phone at 916-319-0809 or by email at LCFF@cde.ca.gov.

Complete the prompts as instructed for each goal included in the 2023–24 LCAP. Duplicate the tables as needed. The 2023–24 LCAP Annual Update must be included with the 2024–25 LCAP.

Goals and Actions

Goal(s)

Description:

Copy and paste verbatim from the 2023–24 LCAP.

Measuring and Reporting Results

Copy and paste verbatim from the 2023–24 LCAP.

Metric:

Copy and paste verbatim from the 2023–24 LCAP.

Baseline:

• Copy and paste verbatim from the 2023–24 LCAP.

Year 1 Outcome:

• Copy and paste verbatim from the 2023–24 LCAP.

Year 2 Outcome:

Copy and paste verbatim from the 2023–24 LCAP.

Year 3 Outcome:

 When completing the 2023–24 LCAP Annual Update, enter the most recent data available. Indicate the school year to which the data applies.

Desired Outcome:

• Copy and paste verbatim from the 2023–24 LCAP.

Timeline for completing the "Measuring and Reporting Results" part of the Goal.

Metric	Baseline	Year 1 Outcome	Year 2 Outcome	Year 3 Outcome	Desired Outcome for Year 3 (2023–24)
verbatim from the	verbatim from the	verbatim from the	Copy and paste verbatim from the	completing the 2023-	Copy and paste verbatim from the 2023–24 LCAP.

Goal Analysis

Using actual annual measurable outcome data, including data from the Dashboard, analyze whether the planned actions were effective in achieving the goal. Respond to the prompts as instructed.

A description of any substantive differences in planned actions and actual implementation of these actions.

• Describe the overall implementation of the actions to achieve the articulated goal. Include a discussion of relevant challenges and successes experienced with the implementation process. This must include any instance where the LEA did not implement a planned action or implemented a planned action in a manner that differs substantively from how it was described in the adopted LCAP.

An explanation of material differences between Budgeted Expenditures and Estimated Actual Expenditures and/or Planned Percentages of Improved Services and Estimated Actual Percentages of Improved Services.

Explain material differences between Budgeted Expenditures and Estimated Actual Expenditures and between the Planned
Percentages of Improved Services and Estimated Actual Percentages of Improved Services, as applicable. Minor variances in
expenditures or percentages do not need to be addressed, and a dollar-for-dollar accounting is not required.

An explanation of how effective or ineffective the specific actions were in making progress toward the goal during the three-year LCAP cycle.

- Describe the effectiveness or ineffectiveness of the specific actions in making progress toward the goal during the three-year LCAP cycle. "Effectiveness" means the degree to which the actions were successful in producing the desired result and "ineffectiveness" means that the actions did not produce any significant or desired result.
 - o In some cases, not all actions in a goal will be intended to improve performance on all of the metrics associated with the goal.
 - When responding to this prompt, LEAs may assess the effectiveness of a single action or group of actions within the goal in the context of performance on a single metric or group of specific metrics within the goal that are applicable to the action(s).
 Grouping actions with metrics will allow for more robust analysis of whether the strategy the LEA is using to impact a specified set of metrics is working and increase transparency for educational partners. LEAs are encouraged to use such an approach when goals include multiple actions and metrics that are not closely associated.
 - Beginning with the development of the 2024–25 LCAP, the LEA must change actions that have not proven effective over a three-year period.

A description of any changes made to the planned goal, metrics, desired outcomes, or actions for the coming year that resulted from reflections on prior practice.

- Describe any changes made to this goal, expected outcomes, metrics, or actions to achieve this goal as a result of this analysis and analysis of the data provided in the Dashboard or other local data, as applicable.
 - As noted above, beginning with the development of the 2024–25 LCAP, the LEA must change actions that have not proven
 effective over a three-year period. For actions that have been identified as ineffective, the LEA must identify the ineffective
 action and must include a description of the following:
 - The reasons for the ineffectiveness, and
 - How changes to the action will result in a new or strengthened approach.

Local Control and Accountability Plan

The instructions for completing the Local Control and Accountability Plan (LCAP) follow the template.

Local Educational Agency (LEA) Name	Contact Name and Title	Email and Phone
ICapiden Valley Orchard		cbuckley@goldenvalleycharter.org 916-597-1478

Plan Summary 2024-25

General Information

A description of the LEA, its schools, and its students in grades transitional kindergarten–12, as applicable to the LEA.

Golden Valley is a vibrant learning community of forward thinkers, open and enthusiastically moving toward a better future for public charter schools. Students, staff, teachers, administrators, and families work together purposefully and respectfully, developing longlasting and productive relationships. Teams of like-minded individuals work with care to produce outcomes beneficial for our children now and in the future. Developmentally appropriate education is at the heart of all our decisions and drives our speech and action in every encounter. Mission: We nurture a passion for learning through head, heart, and hand experiences which prepare students to engage in a dynamic world. Vision: Expanding access for children and families to a community of public Waldorf Schools. Core Values: 1.) Curiosity- at Golden Valley Charter Schools we value and nurture curiosity and approach learning wholeheartedly with eagerness. We live with enthusiasm and are open to the wonders that each day holds. 2.) Reverence- The Golden Valley Charter Schools community honors and respects each other, ourselves, our environment, and all living things. Through our rituals and actions, we demonstrate care and courtesy and nurture both our physical and emotional wellbeing. As lifelong learners we give our best to all we do and compassionately build honest relationships and appreciation of diversity. 3.) Creating Community- At Golden Valley Charter Schools we invest in creating community. We see ourselves as part of the larger world, honor the value and diversity of each individual and invest in a community where we have compassion for and trust one another, are inclusive, build strong relationships, appreciate differences, seek strong relationships, appreciate differences, seek common ground, and resolve conflict peacefully. 4.) Joyful Service-At Golden Valley Charter Schools we freely participate, share, and contribute with enthusiasm. Teachers, students, staff, and volunteers willingly share our time, our talents, and our donations to serve our students and our community. 5.) Empathy- At Golden Valley Charter Schools we practice empathy and have compassion, care, and concern for one another's needs. We endeavor to be present for each other's thoughts and feelings and seek to understand their experience. With empathy we reflect on how our actions affect others and create spaces of safety and well-being. 6.) Commitment- The Golden Valley community is committed to Waldorf inspired learning and the gentle unfolding of learning. We are willing to make and meet commitments to one another and carry responsibility for our agreements and our stated policies bridging school and home. We are faithful to our relationships. We endeavor to act in integrity with our values and commitments, be accountable and take responsibility for our choices with grace. People can rely on us. Strategic Goals: 1.) Vibrant Learning Communities- We are a unified mosaic of diverse students, families, employees, and volunteers committed to

fostering healthy learning opportunities for all. We build meaningful relationships sustaining our shared lifelong passion for learning and growth. 2.) Holistic Waldorf Education- We inspire and educate our students by providing an engaging Waldorf education that integrates the head, heart, and hands experiences. Our highly qualified educators deliver a comprehensive and integrated curriculum. Within a collaborative atmosphere main lessons and specialty classes are taught to our thriving community of learners. As early advocates of public Waldorf education, we continue to be leaders in the growing Waldorf charter school movement. 3.) Exemplary Sustainable Rhythms- Our school operates effectively, efficiently, and comfortably. Employees and volunteers conduct our educational and administrative responsibilities at a sustainable pace. Our daily and seasonal rhythms cultivate a positive learning experience. We demonstrate an exceptional ability to meet operational needs in service to our community. We prioritize our goals and objectives and measure our success. 4.) Accessible Harmonious Environments- Our learning environments include our classrooms, campuses, gardens, facilities, and surrounding natural spaces. Working together, we create a safe, sustainable, healthy, and vibrant atmosphere that promotes learning through all the senses. We are accessible to families in the Sacramento area who desire public Waldorf educational model. 5.) Responsible Fiscal Stewardship- We maintain a healthy and balanced budget. This enables our schools to achieve our short- and long-term educational and operational goals. The business team stays current on legal, political, and technological trends. We work together with Golden Valley Educational Foundation and the community for developing beneficial fundraisers. Golden Valley Orchard School: Our school is a community of parents and teachers using a curriculum inspired by Waldorf education that nourishes and inspires our students from transitional kindergarten through eighth grade. This type of education brings forth creative imagination, critical thinking, self-confidence, a sense of delight, and respect for nature and humanity while building a strong academic foundation. Within this framework, each teacher selects and presents the subject matter using a curriculum inspired by Waldorf Education or other best practices tailored to the learning needs of the children in their class and aligned with Common Core Content Standards. Golden Valley Orchard School serves approximately 296 students in grades TK through 8. Our student population is: • English Learner- 3.04% • Low income- 39.2% • Homeless- 1.35% • Students with Disabilities- 7.7% • White- 69.59% • Hispanic-19.93% • Native American or Alaskan Native- 0.34% • Black or African American- 0.34% • Asian- 0.34% • Filipino- 0.68% • Multiple-8.45% • Not Reported- 0.34%

Reflections: Annual Performance

A reflection on annual performance based on a review of the California School Dashboard (Dashboard) and local data.

Using data from the California School Dashboard for 2023-24, Golden Valley Orchard did not have any groups with 30 or more students in the "Red" category for any area. In the area of Academic Performance for English Language Arts the "All Students" group was in the "Orange" category for maintaining the distance from standard from the previous school year. In English Language Arts, white students increased the distance from standard four points from the previous year and achieved the "Green" category and hispanic students increased the distance from standard over fifteen points from the previous school year (no color assigned as the student group had less than 30 students). Socioeconomically disadvantaged students maintained distance from standard in English Language Arts from 2022-23 year. Students with disabilities declined by 45 points and students with two or more races declined by 33 points in English Language Arts from the previous year. In the area of Academic Performance for Mathematics, the "All Students" group was in the "Orange" category for maintaining the distance from standard from the previous school year. White students increased over 11 points, while Hispanic and Socioeconomically Disadvantaged students maintained distance from standard in mathematics. Students with two or more

races declined by 69 points and students with disabilities declined by 19 points from the 22-23 year. Due to having fewer than 11 English Language students, not data was reported on the dashboard for this subgroup. Overall, Golden Valley Orchard decreased chronic absenteeism rates for all students by 5% (yellow category) from the 22-23 year. White students decreased chronic absenteeism rates by 5% and Hispanic students decreased by 15% from the prior year. Socioeconomically disadvantaged students saw an increase in their chronic absenteeism rates by 5% from the previous year. Golden Valley Orchard had an increase in suspension rates from the prior year for all identified groups: all students (1% increase), socioeconomically disadvantaged students (1.9% increase), Hispanic students (6% increase), and White students (2.3%).

Reflections: Technical Assistance

As applicable, a summary of the work underway as part of technical assistance.

Not applicable.

Comprehensive Support and Improvement

An LEA with a school or schools eligible for comprehensive support and improvement must respond to the following prompts.

Schools Identified

A list of the schools in the LEA that are eligible for comprehensive support and improvement.

Not applicable.


Support for Identified Schools

A description of how the LEA has or will support its eligible schools in developing comprehensive support and improvement plans.

Not applicable.

Monitoring and Evaluating Effectiveness

A description of how the LEA will monitor and evaluate the plan to support student and school improvement.



Engaging Educational Partners

A summary of the process used to engage educational partners in the development of the LCAP.

School districts and county offices of education must, at a minimum, consult with teachers, principals, administrators, other school personnel, local bargaining units, parents, and students in the development of the LCAP.

Charter schools must, at a minimum, consult with teachers, principals, administrators, other school personnel, parents, and students in the development of the LCAP.

An LEA receiving Equity Multiplier funds must also consult with educational partners at schools generating Equity Multiplier funds in the development of the LCAP, specifically, in the development of the required focus goal for each applicable school.

Educational Partner(s)	Process for Engagement			
1. LCAP Committee	Weekly meetings during April and May to review state priorities, evaluate needs assessment data, and develop goals and actions.			
2. Title 1 Families	Meeting in December to review data and set priorities and actions for student identified as Title I; Climate survey in February 2024; LCAP Feedback Survey April-May 2024.			
3. Leadership Team	Weekly updates on LCAP goals and priorities for current school year as well as for the new LCAP.			
4. Faculty & Staff	Climate survey in February 2023; staff meeting feedback on goals and actions being developed (April-May 2024); LCAP Feedback Survey in May 2024.			
5. Board of Trustees	Mid-year update on LCAP in February 2024; LCAP Hearing May 22, 2024			
6. Students	Climate survey in February 2024			
7. Families of Students with Exceptional Needs	Climate survey in February 2024; LCAP Feedback Survey April-May 2024.			
8. Golden Valley Parents & Families	Climate survey in February 2024; LCAP Feedback Survey April-May 2024.			
Families of identified unduplicated pupils	Climate survey in February 2024; LCAP Feedback Survey April-May 2024.			
10. San Juan Unified	Collaboration with FACE Department staff regarding attendance and chronic absenteeism improvement interventions and supports			

A description of how the adopted LCAP was influenced by the feedback provided by educational partners.

The LCAP was influenced by educational partners in the following ways: 1. School Climate Survey: Based on the results of the survey from all educational partners on the school climate survey Goal 2 Action 2 and 3 were written into the LCAP to increase the social emotional wellbeing, decrease student behavior challenges, and improve overall school climate. 2. LCAP Feedback Survey: Base on the

results of the feedback survey the LEA icorporate actions in Goal 1 to improve the rigor of instruction, provide professional development (differentiation, working with neurodivergent students, building relationships and trust with families, etc.), and academic interventions and enrichment opportunities. 3. Educational Partner Collaboration: implementing family engagement opportunities to improve chronic absenteeism rates in Goal 3.

Goals and Actions

Goal

Goal #	Description	Type of Goal
(₇ 02) 1	Developmentally Appropriate Education: All students will be provided access to a comprehensive public Waldorf-inspired curriculum that is rigorous, relevant, and engaging.	Broad

State Priorities addressed by this goal.

1, 2, 4, 7, 8

An explanation of why the LEA has developed this goal.

In an effort to align with the LEA"s continuous improvement work the LEA in conjunction with educational partners in response to state and local Dashboard data areas, and are reflective of the shared interests across educational partner groups. The goal, metrics, and actions have been strategically groups together based on careful analysis of quantitative and qualitative data to identify underlying causes contributing to the Dashboard results. Analysis of data consisted of careful review of state and local data, educational partner voice, and research with a focus on increasing student outcomes, experiences, and access to opportunities. Performance will be measured using the multiple metrics under the Measuring and Reporting Results section of the goal. To achieve each goal, actions and expenditures will be implemented and updated on an annual basis and will reflect educational partner input and state and local data.

Measuring and Reporting Results

Metric #	Metric	Baseline	Year 1 Outcome	Year 2 Outcome	Target for Year 3 Outcome	Current Difference from Baseline
1	Assigned Teachers (Percentage of	82.3% of teachers are clear out of the 13.68 FTE teachers.			85% of teachers or higher will be clear out of the FTE teachers.	

	Monitoring Outcomes report)		
2	students with access to	100% of students have access to standards aligned instructional materials.	100% of students have access to standards aligned instructional materials.
3	-	Full Implementation in all areas	Full Implementation in all areas
4	EL Access to CA Standards including ELD standards (Local Indicator Priority 2 Self- Reflection Tool)	Full Implementation	Full Implementation
5	Pupil Achievement on Statewide Assessments (ELA Academic Indicator: Distance from Standard (DFS))	points below standard;	Each student group listed will score at or above the following distance from standard: All students 6 points below standard; socioeconomically disadvantaged students 10 points below standard; white students 3 points below standard; hispanic students 25 below

		below standard; students with disabilities 115.4 points below standard	standard; student with two or more races 7 points below standard; students with disabilities 100 points below standard.
6	Pupil Achievement on Statewide Assessments (Mathematics Academic Indicator: Distance from Standard (DFS))	All students 48.2 points below standard; socioeconomically disadvantaged students 65.9 points below standard; white students 44.1 points below standard; hispanic students 70.1 below standard; student with two or more races 58.9 points below standard; students with disabilities 113.8 points below standard.	Each student group listed will score at or above the following distance from standard: All students 43 points below standard; socioeconomically disadvantaged students 58 points below standard; white students 40 points below standard; white students 40 points below standard; hispanic students 63 below standard; student with two or more races 52 points below standard; students with disabilities 100 points below standard.
7	on Statewide Assessments (CAST Percent	34.54% students met or exceeded standard for science.	38% of students will meet or exceed standard for science
8		In 2022-23, all students had	All students will have access to a

	courses described under EC Sections 51210 and 51220 as applicable (Local Indicator Priority 7 Self- Reflection Tool).	access to a broad course of study that included all subject areas.	broad course of study that included all subject areas.	
9	Other Pupil Outcomes (Fastbridge aReading percent of students at or above grade level)	55.6% of students in grade 3-8 are at or above grade level on the aReading assessment.	60% of students in grade 3-8 will be at or above grade level on the aReading assessment.	
10	Other Pupil Outcomes (Fastbridge AUTOread percent of students at or above grade level)	58.2% of students in grade 4-8 are at or above grade level on the AUTOread assessment.	62% of students in grade 4-8 are at or above grade level on the AUTOread assessment.	
11	Other Pupil Outcomes (Fastbridge aMath percent of students making 1 year's growth)	46.6% of students in grade 3-8 are at or above grade level on the aMath assessment.	50% of students in grade 3-8 at or above grade level on the aMath assessment.	
12	Other Pupil Outcomes (Fastbridge CBM Math Automaticity assessment-at or above grade level)	54.2% of students in grade 3-8 are at or above grade level on the Math Automaticity assessment.	58% of students in grade 3-8 are at or above grade level on the Math Automaticity assessment.	

A report of the Total Estimated Actual Expenditures for last year's actions may be found in the Annual Update Table. A report of the Estimated Actual Percentages of Improved Services for last year's actions may be found in the Contributing Actions Annual Update Table.

Goal Analysis

An analysis of how this goal was carried out in the previous year.

A description of any substantive differences in planned actions and actual implementation of these actions.

[Intentionally Blank]

An explanation of material differences between Budgeted Expenditures and Estimated Actual Expenditures and/or Planned Percentages of Improved Services and Estimated Actual Percentages of Improved Services.

[Intentionally Blank]

An explanation of how effective the specific actions were in making progress toward the goal.

[Intentionally Blank]

A description of any changes made to the planned goal, metrics, desired outcomes, or actions for the coming year that resulted from reflections on prior practice.

[Intentionally Blank]

Actions

Action #	Title	Description	Total Funds	Contributing
Action #1	Math	Support teachers in creating classrooms with rich-academic language, engaging tasks, and targeted assessment. Strategies and materials to incorporate real-world problem-solving situations, and equitable access to learning for all students.		Yes
Action #2		Support teachers in creating classrooms with rich academic language, engaging tasks, and targeted assessment in English Language Arts. Teachers will be supported to participate in	\$10,300.00	Yes

Action #	Title	Description	Total Funds	Contributing
		meaningful professional learning around increasing rigor and depth of knowledge with literacy-related lessons and activities as well as how to adjust instruction to ensure the instruction and content is meeting the needs of all students. This includes materials.		
Action #3	Interventions	Support implementation of tiered interventions using relevant data to target instruction and monitor literacy and math. Students that are identified and Title I and Unduplicated Pupils will be prioritized for receiving interventions; Staff to provide instructional and support services for all students; ensure that there are research-based materials and technology needed to perform interventions that meet the needs of all students.	\$131,300.00	Yes
Action #4	Academic Supports for EL Students	Provide support for implementation of English Language Development (ELD) and content standards to support teachers in meeting the needs of English Language Learners (ELs). This includes support staff to provide professional learning focused on data analysis, strategies for designated ELD instruction, and	\$45,000.00	Yes

Action #	Title	Description	Total Funds	Contributing
		strategies for integrated ELD instruction.		
Action #5	Title I Supports	Provide support to school focused on meeting the needs of Title I students focused on academic and social emotional learning.	\$0.00	Yes
Action #6	Enrichment Opportunities	Provide access to after school, intersession, and summer enrichment programs, prioritizing unduplicated pupils, to provide enriching academic, physical, visual and performing arts, and STEM related activities and opportunities that extend learning beyond the instructional day; professional learning opportunities for Eagle's Nest (ELO-P) staff; and ensure that students have the materials needed for all enrichment opportunities.	\$100,934.00	Yes
Action #7	Professional Development	Provide support and training to new and veteran teachers in a system of professional growth; trainings in Waldorf pedagogy; curriculum development and support. This includes mentoring ervices and supports.	\$50,000.00	Yes
Action #8	Specialty Classes	Students will receive instruction related to arts, music, world languages, physical education,	\$237,340.00	No

Action #	Title	Description	Total Funds	Contributing
Action #9	Central Office System Supports for Continuous Improvement	Support to school from central office staff to support continuous improvement principles and practices with educational partners with a focus on increasing and improving services and supports for targeted student groups. This includes staff and professional learning.	\$405,956.00	No
Action #10	Supports and Services for Students with Exceptional Needs	Support for implementing inclusive practices for students with exceptional needs. This includes staff, professional development opportunities, and materials.	\$319,411.00	Yes
Action #11	Class Teachers	Appropriately assigned and credentialed class teachers to provide instruction in grades TK-8.	\$890,617.00	Yes
Action #12	Classroom Materials	All classroom materials will be provided for all students.	\$65,000.00	Yes

Goal

Goal #	Description	Type of Goal
1030317	Intentional Culture of Care: The school will promote the complete education, both academically and socially, to ensure the success and safety of all students.	Broad

State Priorities addressed by this goal.

1, 5, 6

An explanation of why the LEA has developed this goal.

In an effort to align with the LEA"s continuous improvement work the LEA in conjunction with educational partners in response to state and local Dashboard data areas, and are reflective of the shared interests across educational partner groups. The goal, metrics, and

actions have been strategically groups together based on careful analysis of quantitative and qualitative data to identify underlying causes contributing to the Dashboard results. Analysis of data consisted of careful review of state and local data, educational partner voice, and research with a focus on increasing student outcomes, experiences, and access to opportunities. Performance will be measured using the multiple metrics under the Measuring and Reporting Results section of the goal. To achieve each goal, actions and expenditures will be implemented and updated on an annual basis and will reflect educational partner input and state and local data.

Measuring and Reporting Results

Metric #	Metric	Baseline	Year 1 Outcome	Year 2 Outcome	Target for Year 3 Outcome	Current Difference from Baseline
1	Safe, Clean & Functional School Facility (SARC)	Instances Where Facilities Do Not Meet The "Good Repair" Standard: 0			Instances Where Facilities Do Not Meet The "Good Repair" Standard: 0	
2	School Attendance Rate (Local: Aeries- SIS)	93.5 %			>95%	
3	Middle School Dropout Rate (CALPADS)	0%			Maintain 0%	
4	Local School Climate Survey (ASSC School Climate Assessment Instrument)	Overall School Climate: 3.75 (staff); 3.92 (parents); 3.32 (students)			Overall School Climate: 4.00 (staff); 4.00 (parents); 3.50 (students)	

A report of the Total Estimated Actual Expenditures for last year's actions may be found in the Annual Update Table. A report of the Estimated Actual Percentages of Improved Services for last year's actions may be found in the Contributing Actions Annual Update Table.

Goal Analysis

An analysis of how this goal was carried out in the previous year.

A description of any substantive differences in planned actions and actual implementation of these actions.

[Intentionally Blank]

An explanation of material differences between Budgeted Expenditures and Estimated Actual Expenditures and/or Planned Percentages of Improved Services and Estimated Actual Percentages of Improved Services.

[Intentionally Blank]

An explanation of how effective the specific actions were in making progress toward the goal.

[Intentionally Blank]

A description of any changes made to the planned goal, metrics, desired outcomes, or actions for the coming year that resulted from reflections on prior practice.

[Intentionally Blank]

Actions

Action #	Title	Description	Total Funds	Contributing
Action #1	Facility	Students and staff will have a safe and clean school to support the instructional program.	\$324,900.00	No
Action #2	Mindfulness Room	Students will have access to a physical space and staff to help with social-emotional learning and behavioral supports.	\$70,000.00	No
Action #3	School Climate Improvement	Build and create culturally responsive, psychologically, socially, emotionally, and academically safe environments by providing professional development to support the school with student engagement, alternative practices to suspensions (Restorative Practice, Positive	\$3,500.00	Yes

Action #	Title	Description	Total Funds	Contributing
		Behavioral Interventions and Supports, and social-emotional learning).		
Action #4	Universal Meals	Students will have access to two meals each day at no cost each instructional day.	\$170,000.00	No

Goal

Goal #	Description	Type of Goal
Goal 3	Vibrant Learning Community: The school will build relationships to connect students and families with	Broad
Goal 3	programs and resources to help foster healthy learning opportunities for all students.	

State Priorities addressed by this goal.

3, 6, 7

An explanation of why the LEA has developed this goal.

In an effort to align with the LEA's continuous improvement work the LEA in conjunction with educational partners in response to state and local Dashboard data areas, and are reflective of the shared interests across educational partner groups. The goal, metrics, and actions have been strategically groups together based on careful analysis of quantitative and qualitative data to identify underlying causes contributing to the Dashboard results. Analysis of data consisted of careful review of state and local data, educational partner voice, and research with a focus on increasing student outcomes, experiences, and access to opportunities. Performance will be measured using the multiple metrics under the Measuring and Reporting Results section of the goal. To achieve each goal, actions and expenditures will be implemented and updated on an annual basis and will reflect educational partner input and state and local data.

Measuring and Reporting Results

Metric#	Metric	Baseline	Year 1 Outcome	Year 2 Outcome	Target for Year 3 Outcome	Current Difference from Baseline
1	Promote parental	Full Implementation			Full Implementation	
	participation in programs (Local Indicator Priority 3 Self-Reflection Tool: Parental Involvement and	in all areas			in all areas	

	Family Engagement)				
2	Chronic Absenteeism Rate (CA School Dashboard)	All Students: 30% Socioeconomically Disadvantaged: 47.2% Students with Disabilities: 48.3% Hispanic: 26% White: 32.7% Two or More Races: 15%		10% or less for all student groups	
3	Pupil Suspension Rates (CA School Dashboard)	All Students: 2.7% Socioeconomically Disadvantaged: 5.5% Students with Disabilities: 6.7% Hispanic: 6.0% White: 2.3% Two or More Races: 0%		All Students: 1.5% Socioeconomically Disadvantaged: 3.0% Students with Disabilities: 4.0% Hispanic: 3.0% White: 1.5% Two or More Races: 0%	
4	Pupil Expulsion Rates (DataQuest Expulsion Rate)	0%		Maintain 0%	

A report of the Total Estimated Actual Expenditures for last year's actions may be found in the Annual Update Table. A report of the Estimated Actual Percentages of Improved Services for last year's actions may be found in the Contributing Actions Annual Update Table.

Goal Analysis

An analysis of how this goal was carried out in the previous year.

A description of any substantive differences in planned actions and actual implementation of these actions.

[Intentionally Blank]

An explanation of material differences between Budgeted Expenditures and Estimated Actual Expenditures and/or Planned

Percentages of Improved Services and Estimated Actual Percentages of Improved Services.

[Intentionally Blank]

An explanation of how effective the specific actions were in making progress toward the goal.

[Intentionally Blank]

A description of any changes made to the planned goal, metrics, desired outcomes, or actions for the coming year that resulted from reflections on prior practice.

[Intentionally Blank]

Actions

Action #	Title	Description	Total Funds	Contributing
Action #1	Accessible and Responsive Schools for Students with Exceptional Needs	Provide responsive programs, curriculum, and instruction to support the needs of students with exceptional needs.	\$54,346.00	No
Action #2	Accessible and Responsive Schools for Unduplicated Pupils	Provide responsive programs, curriculum, and instruction to support unduplicated pupils (students identified and socioeconomically disadvantaged, foster/homeless youth, and English Language Learners).	\$54,346.00	Yes
Action #3	Family and Community Engagement	Provide avenues where families are valued as active participants in building and fostering strong school and community relationships and connections. Provide information to families on how to support the efforts of the school at home. Build capacity with families to take		Yes

Action #	Title	Description	Total Funds	Contributing
		leadership roles that address specific school needs.		

Increased or Improved Services for Foster Youth, English Learners, and Low-Income Students for 2024-25

Total Projected LCFF Supplemental and/or Concentration Grants	Projected Additional 15 percent LCFF Concentration Grant
\$194,678.00	\$0.00

Required Percentage to Increase or Improve Services for the LCAP Year

Projected Percentage to Increase or Improve Services for the Coming School Year	LCFF Carryover — Percentage	LCFF Carryover — Dollar	Total Percentage to Increase or Improve Services for the Coming School Year
6.11%	0.00%	\$0.00	6.11%

The Budgeted Expenditures for Actions identified as Contributing may be found in the Contributing Actions Table.

Required Descriptions

LEA-wide and Schoolwide Actions

For each action being provided to an entire LEA or school, provide an explanation of (1) the unique identified need(s) of the unduplicated student group(s) for whom the action is principally directed, (2) how the action is designed to address the identified need(s) and why it is being provided on an LEA or schoolwide basis, and (3) the metric(s) used to measure the effectiveness of the action in improving outcomes for the unduplicated student group(s).

Goal and Action #(s)	Identified Need(s)	How the Action(s) Address Need(s) and Why it is Provided on an LEA-wide or Schoolwide Basis	Metric(s) to Monitor Effectiveness
Goal 1	Socioeconomically disadvantaged (SED)	The actions related to accelerating	Monitoring teacher assignments, local
Action	students are currently the only	academic achievement will prioritizes	indicator self-reflection tool for priority 2,
1,Goal	unduplicated pupil group with more than	SED students when implementing	ELA academic indicator on Dashboard,
1 Action	11 students for GVRS. While the overall	interventions, planning professional	

1 Action 3,Goal 1 Action 5,Goal 1 Action 6,Goal	Dashboard, SED students are currently performing slightly lower than the overall group for both subject areas. The data shows a need to address these slight achievement gaps in ELA and mathematics for SED students.	development, and program development but will also help to address the identified decificts for the overall student group as a result of the implementation of these actions.	Dashboard, and local assessment data.
	SED students have higher rates of chronic absenteeism and suspension than the overall student group at the LEA.	interventions shown to improve chronic	Local indicator self-reflection tool for priority, chronic absenteeism rates, and pupil suspension rates

Limited Actions

For each action being solely provided to one or more unduplicated student group(s), provide an explanation of (1) the unique identified need(s) of the unduplicated student group(s) being served, (2) how the action is designed to address the identified need(s), and (3) how the effectiveness of the action in improving outcomes for the unduplicated student group(s) will be measured.

Goal			
and	lidentified Need(s)	How the Action(s) are Designed to	Metric(s) to Monitor Effectiveness
Action		Address Need(s)	
#(s)			

Goal 1 Action 4	The EL student group is below 11 students, but the LEA wants to monitor the progress of identified EL students to ensure academic achievement and success in the instructional program.	collaborate with class teachers to ensure effective instructional strategies and	ELA and mathematics indicator on Dashboard, and local assessment data (Fastbridge)
Goal 3 Action 2	SED students are performing below the overall student group in academic areas, chronic absenteeism, and suspension.	feedback to identify and address the	Local indicator priority 3 self-reflection, chronic absenteeism and pupil suspension rates

For any limited action contributing to meeting the increased or improved services requirement that is associated with a Planned Percentage of Improved Services in the Contributing Summary Table rather than an expenditure of LCFF funds, describe the methodology that was used to determine the contribution of the action towards the proportional percentage, as applicable.

Not applicable

Additional Concentration Grant Funding

A description of the plan for how the additional concentration grant add-on funding identified above will be used to increase the number of staff providing direct services to students at schools that have a high concentration (above 55 percent) of foster youth, English learners, and low-income students, as applicable.

Not applicable

	Schools with a student concentration of 55 percent or less	Schools with a student concentration of greater than 55 percent
Staff-to-student ratio of classified staff providing direct services to students	1 to 12.3	N/A
Staff-to-student ratio of certificated staff providing	1 to 21.07	N/A

direct services to students	

2024-25 Total Planned Expenditures Table

LCAP Year	1. Projected LCFF Base Grant	2. Projected LCFF Supplemental and/or Concentration Grants	3. Projected Percentage to Increase or Improve Services for the Coming School Year (2 divided by 1)	Percentage from	Total Percentage to Increase or Improve Services for the Coming School Year (3 + Carryover %)
2024-25	\$3,188,300.00	\$194,678.00	6.11%	0.00%	6.11%

Totals	LCFF Funds	Other State Funds	Local Funds	Federal Funds	Total Funds	Total Personnel	Total Non- Personnel
Totals	\$2,647,162.00	\$278,368.00	\$0.00	\$35,720.00	\$2,961,250.00	\$1,723,243.00	\$1,238,007.00

Goal #	Action #	Action Title	Student Group(s)	Contributing to Increased or Improved Services?	Scope	Unduplicated Student Group(s)	Location	Time Span
1	1	Math	All	Yes	LEA-Wide	Low Income	LEA Wide	Ongoing
1	2	English Language Arts	All	Yes	LEA-Wide	Low Income	All Schools	Ongoing
1	3	Interventions	All	Yes	LEA-Wide	Low Income	All Schools	Ongoing
1	4	Academic Supports for EL Students	EL	Yes	Limited	EL	All Schools	Ongoing
1	5	Title I Supports	All	Yes	LEA-Wide	Low Income, Homeless/Fost Youth, EL	a∕rll Schools	Ongoing
1	6	Enrichment Opportunities	All	Yes	LEA-Wide	Low Income, Homeless/Fost Youth, EL	ardl Schools	Ongoing
1	7	Professional Development	All	Yes	LEA-Wide	Low Income, Homeless and	All Schools	Ongoing

Goal #	Action #	Action Title	Student Group(s)	Contributing to Increased or Improved Services?	Scope	Unduplicated Student Group(s)	Location	Time Span
						Foster Youth, EL		
1	8	Specialty Classes	All	No	LEA-Wide	Low Income, Homeless and Foster Youth, EL	All Schools	Ongoing
1	9	Central Office System Supports for Continuous Improvement	All	No	LEA-Wide	Low Income, Homeless/Fost Youth, EL	All Schools	Ongoing
1	10	Supports and Services for Students with Exceptional Needs	All	Yes	LEA-Wide	Low Income, Homeless/Fost Youth, EL	≱ dl Schools	Ongoing
1	11	Class Teachers	All	Yes	LEA-Wide	Low Income, Homeless/Fost Youth, EL	⊭ dl Schools	Ongoing
1	12	Classroom Materials	All	Yes	LEA-Wide	Low Income, Homeless/Fost Youth, EL	Adl Schools	Ongoing
2	1	Facility	All	No	LEA-Wide	Low Income, Homeless and Foster Youth, EL	All Schools	Ongoing
2	2	Mindfulness Room	All	No	LEA-Wide	Low Income, Homeless and Foster Youth, EL	All Schools	Ongoing
2	3	School Climate	All	Yes	LEA-Wide	Low Income, Homeless and	All Schools	Ongoing

Goal #	Action #	Action Title	Student Group(s)	Contributing to Increased or Improved Services?	Scope	Unduplicated Student Group(s)	Location	Time Span
		Improvement				Foster Youth, EL		
2	4	Universal Meals	All	No	LEA-Wide	Low Income	LEA Wide	Ongoing
3	1	Accessible and Responsive Schools for Students with Exceptional Needs	Students with Disabilities	No	LEA-Wide	Low Income, Homeless/Fost Youth, EL	≱ dl Schools	Ongoing
3	2	Accessible and Responsive Schools for Unduplicated Pupils	Unduplicated Pupils	Yes	Limited	Low Income	All Schools	Ongoing
3	3	Family and Community Engagement	All	Yes	LEA-Wide	Low Income, Homeless/Fost Youth, EL	≱ ll Schools	Ongoing

Goal #	Action #	Total Personnel	Total Non- personnel	LCFF Funds	Other State Funds	Local Funds	Federal Funds	Total Funds	Planned Percentage of Improved Services
1	1	\$0.00	\$10,300.00	\$0.00	\$0.00	\$0.00	\$10,300.00	\$10,300.00	0.00%
1	2	\$0.00	\$10,300.00	\$0.00	\$0.00	\$0.00	\$10,300.00	\$10,300.00	0.00%
1	3	\$100,000.00	\$31,300.00	\$80,000.00	\$41,000.00	\$0.00	\$10,300.00	\$131,300.00	0.00%
1	4	\$45,000.00	\$0.00	\$45,000.00	\$0.00	\$0.00	\$0.00	\$45,000.00	0.00%
1	5	\$0.00	\$0.00	\$0.00	\$0.00	\$0.00	\$0.00	\$0.00	0.00%
1	6	\$100,934.00	\$0.00	\$100,934.00	\$0.00	\$0.00	\$0.00	\$100,934.00	0.00%

Goal #	Action #	Total Personnel	Total Non- personnel	LCFF Funds	Other State Funds	Local Funds	Federal Funds	Total Funds	Planned Percentage of Improved Services
1	7	\$0.00	\$50,000.00	\$45,180.00	\$0.00	\$0.00	\$4,820.00	\$50,000.00	0.00%
1	8	\$200,000.00	\$37,340.00	\$200,000.00	\$37,340.00	\$0.00	\$0.00	\$237,340.00	0.00%
1	9	\$0.00	\$405,956.00	\$405,956.00	\$0.00	\$0.00	\$0.00	\$405,956.00	0.00%
1	10	\$150,000.00	\$169,411.00	\$170,000.00	\$149,411.00	\$0.00	\$0.00	\$319,411.00	0.00%
1	11	\$890,617.00	\$0.00	\$840,000.00	\$50,617.00	\$0.00	\$0.00	\$890,617.00	0.00%
1	12	\$0.00	\$65,000.00	\$65,000.00	\$0.00	\$0.00	\$0.00	\$65,000.00	0.00%
2	1	\$0.00	\$324,900.00	\$324,900.00	\$0.00	\$0.00	\$0.00	\$324,900.00	0.00%
2	2	\$68,000.00	\$2,000.00	\$70,000.00	\$0.00	\$0.00	\$0.00	\$70,000.00	0.00%
2	3	\$0.00	\$3,500.00	\$3,500.00	\$0.00	\$0.00	\$0.00	\$3,500.00	0.00%
2	4	\$60,000.00	\$110,000.00	\$170,000.00	\$0.00	\$0.00	\$0.00	\$170,000.00	0.00%
3	1	\$54,346.00	\$0.00	\$54,346.00	\$0.00	\$0.00	\$0.00	\$54,346.00	0.00%
3	2	\$54,346.00	\$0.00	\$54,346.00	\$0.00	\$0.00	\$0.00	\$54,346.00	0.00%
3	3	\$0.00	\$18,000.00	\$18,000.00	\$0.00	\$0.00	\$0.00	\$18,000.00	0.00%

2024-25 Contributing Actions Table

1. Projected LCFF Base Grant	2. Projected LCFF Supplemental and/or Concentration Grants	3. Projected Percentage to Increase or Improve Services for the Coming School Year (2 divided by 1)	LCFF Carryover - Percentage (Percentage from Prior Year)	Total Percentage to Increase or Improve Services for the Coming School Year (3 + Carryover %)		5. Total Planned Percentage of Improved Services (%)	Planned Percentage to Increase or Improve Services for the Coming School Year (4 divided by 1 plus 5)
\$3,188,300.00	\$194,678.00	6.11%	0.00%	6.11%	\$2,647,162.00	0.00%	83.03%

Totals by Type	Total LCFF Funds
Total:	\$2,647,162.00
LEA-wide Total:	\$2,547,816.00
Limited Total:	\$99,346.00
Schoolwide Total:	\$0.00

Goal #	Action #	Action Title	Contributing to Increased or Improved Services?	Scope	Unduplicated Student Group(s)	Location		Percentage of Improved Services (%)
1	1	Math	Yes	LEA-Wide	Low Income	LEA Wide	\$0.00	0.00%
1	2	English Language Arts	Yes	LEA-Wide	Low Income	All Schools	\$0.00	0.00%
1	3	Interventions	Yes	LEA-Wide	Low Income	All Schools	\$80,000.00	0.00%
1	4	Academic Supports for EL Students	Yes	Limited	EL	All Schools	\$45,000.00	0.00%
1	5	Title I Supports	Yes	LEA-Wide	Low Income, Homeless/Fost Youth, EL	⊭ dl Schools	\$0.00	0.00%
1	6	Enrichment Opportunities	Yes		Low Income, Homeless/Fost Youth, EL	A ll Schools	\$100,934.00	0.00%
1	7	Professional Development	Yes	II HA-WVIGE	Low Income, Homeless and Foster Youth, EL	All Schools	\$45,180.00	0.00%
1	10	Supports and Services for Students with Exceptional Needs	Yes	LEA-Wide	Low Income, Homeless/Fost Youth, EL	A ll Schools	\$170,000.00	0.00%

Goal #	Action #	Action Title	Contributing to Increased or Improved Services?	Scope	Unduplicated Student Group(s)	Location	Planned Expenditures for Contributing Actions (LCFF Funds)	Planned Percentage of Improved Services (%)
1	11	Class Teachers	Yes	LEA-Wide	Low Income, Homeless/Fost Youth, EL	A dl Schools	\$840,000.00	0.00%
1	12	Classroom Materials	Yes	LEA-Wide	Low Income, Homeless/Fost Youth, EL	≱ dl Schools	\$65,000.00	0.00%
2	3	School Climate Improvement	Yes	LEA-Wide	Low Income, Homeless and Foster Youth, EL	All Schools	\$3,500.00	0.00%
3	2	Accessible and Responsive Schools for Unduplicated Pupils	Yes	Limited	Low Income	All Schools	\$54,346.00	0.00%
3	3	Family and Community Engagement	Yes	LEA-Wide	Low Income, Homeless/Fost Youth, EL	A dl Schools	\$18,000.00	0.00%

2023-24 Annual Update Table

Totals	Last Year's Total Planned Expenditures	Total Estimated Actual Expenditures		
Totals	(Total Funds)	(Total Funds)		
Totals	\$1,996,919.00	\$2,629,945.66		

Last Year's Goal #	Last Year's Action #	Action Title	Contributed to Increased or Improved Services?	Last Year's Total Planned Expenditures (Total Funds)	Estimated Actual Expenditures (Input Total Funds)
1	1	Induction Program	No	\$8,200.00	\$6,525.00
1	2	School Site	No	\$299,900.00	\$299,900.00
1	3	Teaching Staff	No	\$600,000.00	\$753,432.00
1	4	Waldorf Teacher Training	No	\$35,419.00	\$52,392.25
1	5	Mentorship	No	\$30,000.00	\$35,554.95
2	1	Specialty Class Staff	No	\$135,000.00	\$112,580.94
2	2	Fastbridge	No	\$2,000.00	\$2,090.00
2	3	Professional Development	Yes	\$1,000.00	\$288.80
2	4	Instructional Aides	No	\$100,000.00	\$250,000.00
2	5	Educational Support Staff	Yes	\$350,000.00	\$461,349.34
2	6	Instructional Materials and Supplies	No	\$40,000.00	\$157,065.21
3	1	Aeries Communication/Parent Square	No	\$5,200.00	\$1,324.40
3	2	Family and community engagement, enrichment, marketing, and supplies	No	\$5,000.00	\$3,150.04
4	1	Mindfulness Room	No	\$30,000.00	\$71,999.00
4	2	Expanded learning opportunities program	No	\$150,000.00	\$234,513.00
4	3	Universal meals	No	\$170,000.00	\$167,592.19
4	4	Student Survey	No	\$200.00	\$934.00
4	5	Attendance	No	\$0.00	\$0.00
4	6	Positive Behavioral Intervention and Supports (PBIS)	No	\$4,000.00	\$6,144.54
5	1	Math Curriculum	Yes	\$1,000.00	\$0.00
5	2	Targeted and Intensive Interventions	Yes	\$30,000.00	\$13,110.00

2023-24 Contributing Actions Annual Update Table

Totals	6. Estimated Actual LCFF Supplemental and/or Concentration Grants (Input Dollar Amount)	4. Total Planned Contributing Expenditures (LCFF Funds)	7. Total Estimated Actual Expenditures for Contributing Actions (LCFF Funds)	Difference Between Planned and Estimated Actual Expenditures for Contributing Actions (Subtract 7 from 4)	5. Total Planned Percentage of Improved Services (%)	8. Total Estimated Actual Percentage of Improved Services (%)	Difference Between Planned and Estimated Actual Percentage of Improved Services (Subtract 5 from 8)
Totals	\$175,264.00	\$352,000.00	\$461,638.14	(\$109,638.14)	14.60%	16.31%	1.71%

Last Year's Goal #	Last Year's Action #	Action Title	Contributed to Increased or Improved Services?	Last Year's Total Planned Expenditures for Contributing Actions(LCFF Funds)	Expenditures for Contributing	•	Estimated Actual Percentage of Improved Services (Input Percentage)
2	3	Professional Development	Yes	\$1,000.00	\$288.80	0.38%	0.01%
2	5	Educational Support Staff	Yes	\$350,000.00	\$461,349.34	13.19%	15.85%
5	1	Math Curriculum	Yes	\$1,000.00	\$0.00	0.00%	0.00%
5		Targeted and Intensive Interventions	Yes	\$0.00	\$0.00	1.03%	0.45%

9. Estimated Actual LCFF Base Grant (Input Dollar Amount)	Supplemental and/or	(Input Percentage	10. Total Percentage to Increase or Improve Services for the Current School Year (6 divided by 9 plus Carryover %)	Actual Expenditures for Contributing	Percentage of Improved Services (%)	Actual Percentage of Increased	12. LCFF Carryover — Dollar Amount (Subtract 11	Carryover — Percentage (12 divided by 9)
\$2,911,365.00	\$175,264.00	0.00%	6.02%	\$461,638.14	16.31%	132 17%	,	0.00% - No Carryover

Local Control and Accountability Plan Instructions

Plan Summary

Engaging Educational Partners

Goals and Actions

Increased or Improved Services for Foster Youth, English Learners, and Low-Income Students

For additional questions or technical assistance related to the completion of the Local Control and Accountability Plan (LCAP) template, please contact the local county office of education (COE), or the California Department of Education's (CDE's) Local Agency Systems Support Office, by phone at 916-319-0809 or by email at LCFF@cde.ca.gov.

Introduction and Instructions

The Local Control Funding Formula (LCFF) requires local educational agencies (LEAs) to engage their local educational partners in an annual planning process to evaluate their progress within eight state priority areas encompassing all statutory metrics (COEs have 10 state priorities). LEAs document the results of this planning process in the LCAP using the template adopted by the State Board of Education.

The LCAP development process serves three distinct, but related functions:

- Comprehensive Strategic Planning: The process of developing and annually updating the LCAP supports comprehensive strategic planning, particularly to address and reduce disparities in opportunities and outcomes between student groups indicated by the California School Dashboard (California Education Code [EC] Section 52064[e][1]). Strategic planning that is comprehensive connects budgetary decisions to teaching and learning performance data. LEAs should continually evaluate the hard choices they make about the use of limited resources to meet student and community needs to ensure opportunities and outcomes are improved for all students.
- **Meaningful Engagement of Educational Partners:** The LCAP development process should result in an LCAP that reflects decisions made through meaningful engagement (*EC* Section 52064[e][1]). Local educational partners possess valuable perspectives and insights about an LEA's programs and services. Effective strategic planning will incorporate these perspectives and insights in order to identify potential goals and actions to be included in the LCAP.
- Accountability and Compliance: The LCAP serves an important accountability function because the nature of some LCAP
 template sections require LEAs to show that they have complied with various requirements specified in the LCFF statutes and
 regulations, most notably:
 - Demonstrating that LEAs are increasing or improving services for foster youth, English learners, including long-term
 English learners, and low-income students in proportion to the amount of additional funding those students generate under LCFF (EC Section 52064[b][4-6]).
 - Establishing goals, supported by actions and related expenditures, that address the statutory priority areas and statutory metrics (EC sections 52064[b][1] and [2]).
 - **NOTE:** As specified in *EC* Section 62064(b)(1), the LCAP must provide a description of the annual goals, for all pupils and each subgroup of pupils identified pursuant to *EC* Section 52052, to be achieved for each of the state priorities. Beginning in 2023–24, *EC* Section 52052 identifies long-term English learners as a separate and distinct pupil subgroup with a numerical significance at 15 students.
 - Annually reviewing and updating the LCAP to reflect progress toward the goals (EC Section 52064[b][7]).
 - Ensuring that all increases attributable to supplemental and concentration grant calculations, including concentration grant add-on funding and/or LCFF carryover, are reflected in the LCAP (*EC* sections 52064[b][6], [8], and [11]).

The LCAP template, like each LEA's final adopted LCAP, is a document, not a process. LEAs must use the template to memorialize the outcome of their LCAP development process, which must: (a) reflect comprehensive strategic planning, particularly to address and

reduce disparities in opportunities and outcomes between student groups indicated by the California School Dashboard (Dashboard), (b) through meaningful engagement with educational partners that (c) meets legal requirements, as reflected in the final adopted LCAP. The sections included within the LCAP template do not and cannot reflect the full development process, just as the LCAP template itself is not intended as a tool for engaging educational partners.

If a county superintendent of schools has jurisdiction over a single school district, the county board of education and the governing board of the school district may adopt and file for review and approval a single LCAP consistent with the requirements in *EC* sections 52060, 52062, 52066, 52068, and 52070. The LCAP must clearly articulate to which entity's budget (school district or county superintendent of schools) all budgeted and actual expenditures are aligned.

The revised LCAP template for the 2024–25, 2025–26, and 2026–27 school years reflects statutory changes made through Senate Bill 114 (Committee on Budget and Fiscal Review), Chapter 48, Statutes of 2023.

At its most basic, the adopted LCAP should attempt to distill not just what the LEA is doing for students in transitional kindergarten through grade twelve (TK–12), but also allow educational partners to understand why, and whether those strategies are leading to improved opportunities and outcomes for students. LEAs are strongly encouraged to use language and a level of detail in their adopted LCAPs intended to be meaningful and accessible for the LEA's diverse educational partners and the broader public.

In developing and finalizing the LCAP for adoption, LEAs are encouraged to keep the following overarching frame at the forefront of the strategic planning and educational partner engagement functions:

Given present performance across the state priorities and on indicators in the Dashboard, how is the LEA using its budgetary resources to respond to TK–12 student and community needs, and address any performance gaps, including by meeting its obligation to increase or improve services for foster youth, English learners, and low-income students?

LEAs are encouraged to focus on a set of metrics and actions which, based on research, experience, and input gathered from educational partners, the LEA believes will have the biggest impact on behalf of its TK–12 students.

These instructions address the requirements for each section of the LCAP, but may include information about effective practices when developing the LCAP and completing the LCAP document. Additionally, the beginning of each template section includes information emphasizing the purpose that section serves.

Plan Summary

Purpose

A well-developed Plan Summary section provides a meaningful context for the LCAP. This section provides information about an LEA's community as well as relevant information about student needs and performance. In order to present a meaningful context for the rest of

the LCAP, the content of this section should be clearly and meaningfully related to the content included throughout each subsequent section of the LCAP.

Requirements and Instructions

General Information

A description of the LEA, its schools, and its students in grades transitional kindergarten–12, as applicable to the LEA.

Briefly describe the LEA, its schools, and its students in grades TK-12, as applicable to the LEA.

- For example, information about an LEA in terms of geography, enrollment, employment, the number and size of specific schools, recent community challenges, and other such information the LEA may wish to include can enable a reader to more fully understand the LEA's LCAP.
- As part of this response, identify all schools within the LEA receiving Equity Multiplier funding.

Reflections: Annual Performance

A reflection on annual performance based on a review of the California School Dashboard (Dashboard) and local data.

Reflect on the LEA's annual performance on the Dashboard and local data. This may include both successes and challenges identified by the LEA during the development process.

LEAs are encouraged to highlight how they are addressing the identified needs of student groups, and/or schools within the LCAP as part of this response.

As part of this response, the LEA must identify the following, which will remain unchanged during the three-year LCAP cycle:

- Any school within the LEA that received the lowest performance level on one or more state indicators on the 2023 Dashboard;
- Any student group within the LEA that received the lowest performance level on one or more state indicators on the 2023 Dashboard; and/or
- Any student group within a school within the LEA that received the lowest performance level on one or more state indicators on the 2023 Dashboard.

Reflections: Technical Assistance

As applicable, a summary of the work underway as part of technical assistance.

Annually identify the reason(s) the LEA is eligible for or has requested technical assistance consistent with *EC* sections 47607.3, 52071, 52071.5, 52072, or 52072.5, and provide a summary of the work underway as part of receiving technical assistance. The most common form of this technical assistance is frequently referred to as Differentiated Assistance, however this also includes LEAs that have requested technical assistance from their COE.

If the LEA is not eligible for or receiving technical assistance, the LEA may respond to this prompt as "Not Applicable."

Comprehensive Support and Improvement

An LEA with a school or schools identified for comprehensive support and improvement (CSI) under the Every Student Succeeds Act must respond to the following prompts:

Schools Identified

A list of the schools in the LEA that are eligible for comprehensive support and improvement.

• Identify the schools within the LEA that have been identified for CSI.

Support for Identified Schools

A description of how the LEA has or will support its eligible schools in developing comprehensive support and improvement plans.

• Describe how the LEA has or will support the identified schools in developing CSI plans that included a school-level needs assessment, evidence-based interventions, and the identification of any resource inequities to be addressed through the implementation of the CSI plan.

Monitoring and Evaluating Effectiveness

A description of how the LEA will monitor and evaluate the plan to support student and school improvement.

 Describe how the LEA will monitor and evaluate the implementation and effectiveness of the CSI plan to support student and school improvement.

Engaging Educational Partners

Purpose

Significant and purposeful engagement of parents, students, educators, and other educational partners, including those representing the student groups identified by LCFF, is critical to the development of the LCAP and the budget process. Consistent with statute, such engagement should support comprehensive strategic planning, particularly to address and reduce disparities in opportunities and

outcomes between student groups indicated by the Dashboard, accountability, and improvement across the state priorities and locally identified priorities (*EC* Section 52064[e][1]). Engagement of educational partners is an ongoing, annual process.

This section is designed to reflect how the engagement of educational partners influenced the decisions reflected in the adopted LCAP. The goal is to allow educational partners that participated in the LCAP development process and the broader public to understand how the LEA engaged educational partners and the impact of that engagement. LEAs are encouraged to keep this goal in the forefront when completing this section.

Requirements

School districts and COEs: *EC* sections <u>52060(g) (California Legislative Information)</u> and <u>52066(g) (California Legislative Information)</u> specify the educational partners that must be consulted when developing the LCAP:

- Teachers,
- Principals,
- Administrators,
- Other school personnel,
- Local bargaining units of the LEA,
- Parents, and
- Students

A school district or COE receiving Equity Multiplier funds must also consult with educational partners at schools generating Equity Multiplier funds in the development of the LCAP, specifically, in the development of the required focus goal for each applicable school.

Before adopting the LCAP, school districts and COEs must share it with the applicable committees, as identified below under Requirements and Instructions. The superintendent is required by statute to respond in writing to the comments received from these committees. School districts and COEs must also consult with the special education local plan area administrator(s) when developing the LCAP.

Charter schools: *EC* Section <u>47606.5(d)</u> (California Legislative Information) requires that the following educational partners be consulted with when developing the LCAP:

- Teachers,
- Principals,
- Administrators,
- Other school personnel,

- Parents, and
- Students

A charter school receiving Equity Multiplier funds must also consult with educational partners at the school generating Equity Multiplier funds in the development of the LCAP, specifically, in the development of the required focus goal for the school.

The LCAP should also be shared with, and LEAs should request input from, schoolsite-level advisory groups, as applicable (e.g., schoolsite councils, English Learner Advisory Councils, student advisory groups, etc.), to facilitate alignment between schoolsite and district-level goals. Information and resources that support effective engagement, define student consultation, and provide the requirements for advisory group composition, can be found under Resources on the CDE's LCAP webpage.

Before the governing board/body of an LEA considers the adoption of the LCAP, the LEA must meet the following legal requirements:

- For school districts, see Education Code Section 52062 (California Legislative Information);
 - Note: Charter schools using the LCAP as the School Plan for Student Achievement must meet the requirements of EC Section 52062(a).
- For COEs, see <u>Education Code Section 52068 (California Legislative Information)</u>; and
- For charter schools, see <u>Education Code Section 47606.5 (California Legislative Information)</u>.
- **NOTE:** As a reminder, the superintendent of a school district or COE must respond, in writing, to comments received by the applicable committees identified in the *Education Code* sections listed above. This includes the parent advisory committee and may include the English learner parent advisory committee and, as of July 1, 2024, the student advisory committee, as applicable.

Instructions

Respond to the prompts as follows:

A summary of the process used to engage educational partners in the development of the LCAP.

School districts and county offices of education must, at a minimum, consult with teachers, principals, administrators, other school personnel, local bargaining units, parents, and students in the development of the LCAP.

Charter schools must, at a minimum, consult with teachers, principals, administrators, other school personnel, parents, and students in the development of the LCAP.

An LEA receiving Equity Multiplier funds must also consult with educational partners at schools generating Equity Multiplier funds in the development of the LCAP, specifically, in the development of the required focus goal for each applicable school.

Complete the table as follows:

Educational Partners

Identify the applicable educational partner(s) or group(s) that were engaged in the development of the LCAP.

Process for Engagement

Describe the engagement process used by the LEA to involve the identified educational partner(s) in the development of the LCAP. At a minimum, the LEA must describe how it met its obligation to consult with all statutorily required educational partners, as applicable to the type of LEA.

- A sufficient response to this prompt must include general information about the timeline of the process and meetings or other engagement strategies with educational partners. A response may also include information about an LEA's philosophical approach to engaging its educational partners.
- An LEA receiving Equity Multiplier funds must also include a summary of how it consulted with educational partners at schools
 generating Equity Multiplier funds in the development of the LCAP, specifically, in the development of the required focus goal for
 each applicable school.

A description of how the adopted LCAP was influenced by the feedback provided by educational partners.

Describe any goals, metrics, actions, or budgeted expenditures in the LCAP that were influenced by or developed in response to the educational partner feedback.

- A sufficient response to this prompt will provide educational partners and the public with clear, specific information about how the
 engagement process influenced the development of the LCAP. This may include a description of how the LEA prioritized requests
 of educational partners within the context of the budgetary resources available or otherwise prioritized areas of focus within the
 LCAP.
- An LEA receiving Equity Multiplier funds must include a description of how the consultation with educational partners at schools generating Equity Multiplier funds influenced the development of the adopted LCAP.
- For the purposes of this prompt, this may also include, but is not necessarily limited to:
 - Inclusion of a goal or decision to pursue a Focus Goal (as described below)
 - Inclusion of metrics other than the statutorily required metrics

- Determination of the target outcome on one or more metrics
- Inclusion of performance by one or more student groups in the Measuring and Reporting Results subsection
- Inclusion of action(s) or a group of actions
- Elimination of action(s) or group of actions
- Changes to the level of proposed expenditures for one or more actions
- Inclusion of action(s) as contributing to increased or improved services for unduplicated students
- Analysis of effectiveness of the specific actions to achieve the goal
- Analysis of material differences in expenditures
- Analysis of changes made to a goal for the ensuing LCAP year based on the annual update process
- Analysis of challenges or successes in the implementation of actions

Goals and Actions

Purpose

Well-developed goals will clearly communicate to educational partners what the LEA plans to accomplish, what the LEA plans to do in order to accomplish the goal, and how the LEA will know when it has accomplished the goal. A goal statement, associated metrics and expected outcomes, and the actions included in the goal must be in alignment. The explanation for why the LEA included a goal is an opportunity for LEAs to clearly communicate to educational partners and the public why, among the various strengths and areas for improvement highlighted by performance data and strategies and actions that could be pursued, the LEA decided to pursue this goal, and the related metrics, expected outcomes, actions, and expenditures.

A well-developed goal can be focused on the performance relative to a metric or metrics for all students, a specific student group(s), narrowing performance gaps, or implementing programs or strategies expected to impact outcomes. LEAs should assess the performance of their student groups when developing goals and the related actions to achieve such goals.

Requirements and Instructions

LEAs should prioritize the goals, specific actions, and related expenditures included within the LCAP within one or more state priorities. LEAs must consider performance on the state and local indicators, including their locally collected and reported data for the local indicators that are included in the Dashboard, in determining whether and how to prioritize its goals within the LCAP. As previously stated, strategic planning that is comprehensive connects budgetary decisions to teaching and learning performance data. LEAs should continually evaluate the hard choices they make about the use of limited resources to meet student and community needs to ensure opportunities and outcomes are improved for all students, and to address and reduce disparities in opportunities and outcomes between student groups indicated by the Dashboard.

In order to support prioritization of goals, the LCAP template provides LEAs with the option of developing three different kinds of goals:

- Focus Goal: A Focus Goal is relatively more concentrated in scope and may focus on a fewer number of metrics to measure improvement. A Focus Goal statement will be time bound and make clear how the goal is to be measured.
 - All Equity Multiplier goals must be developed as focus goals. For additional information, see Required Focus Goal(s) for LEAs Receiving Equity Multiplier Funding below.
- Broad Goal: A Broad Goal is relatively less concentrated in its scope and may focus on improving performance across a wide range of metrics.
- Maintenance of Progress Goal: A Maintenance of Progress Goal includes actions that may be ongoing without significant changes and allows an LEA to track performance on any metrics not addressed in the other goals of the LCAP.

Requirement to Address the LCFF State Priorities

At a minimum, the LCAP must address all LCFF priorities and associated metrics articulated in *EC* sections 52060(d) and 52066(d), as applicable to the LEA. The *LCFF State Priorities Summary* provides a summary of *EC* sections 52060(d) and 52066(d) to aid in the development of the LCAP.

Respond to the following prompts, as applicable:

Focus Goal(s)

Description

The description provided for a Focus Goal must be specific, measurable, and time bound.

- An LEA develops a Focus Goal to address areas of need that may require or benefit from a more specific and data intensive approach.
- The Focus Goal can explicitly reference the metric(s) by which achievement of the goal will be measured and the time frame according to which the LEA expects to achieve the goal.

Type of Goal

Identify the type of goal being implemented as a Focus Goal.

State Priorities addressed by this goal.

Identify each of the state priorities that this goal is intended to address.

An explanation of why the LEA has developed this goal.

Explain why the LEA has chosen to prioritize this goal.

- An explanation must be based on Dashboard data or other locally collected data.
- LEAs must describe how the LEA identified this goal for focused attention, including relevant consultation with educational partners.
- LEAs are encouraged to promote transparency and understanding around the decision to pursue a focus goal.

Required Focus Goal(s) for LEAs Receiving Equity Multiplier Funding

Description

LEAs receiving Equity Multiplier funding must include one or more focus goals for each school generating Equity Multiplier funding. In addition to addressing the focus goal requirements described above, LEAs must adhere to the following requirements.

Focus goals for Equity Multiplier schoolsites must address the following:

- (A) All student groups that have the lowest performance level on one or more state indicators on the Dashboard, and
- (B) Any underlying issues in the credentialing, subject matter preparation, and retention of the school's educators, if applicable.
- Focus Goals for each and every Equity Multiplier schoolsite must identify specific metrics for each identified student group, as applicable.
- An LEA may create a single goal for multiple Equity Multiplier schoolsites if those schoolsites have the same student group(s)
 performing at the lowest performance level on one or more state indicators on the Dashboard or, experience similar issues in the
 credentialing, subject matter preparation, and retention of the school's educators.
 - When creating a single goal for multiple Equity Multiplier schoolsites, the goal must identify the student groups and the performance levels on the Dashboard that the Focus Goal is addressing; or,
 - The common issues the schoolsites are experiencing in credentialing, subject matter preparation, and retention of the school's educators, if applicable.

Type of Goal

Identify the type of goal being implemented as an Equity Multiplier Focus Goal.

State Priorities addressed by this goal.

Identify each of the state priorities that this goal is intended to address.

An explanation of why the LEA has developed this goal.

Explain why the LEA has chosen to prioritize this goal.

- An explanation must be based on Dashboard data or other locally collected data.
- LEAs must describe how the LEA identified this goal for focused attention, including relevant consultation with educational partners.
- LEAs are encouraged to promote transparency and understanding around the decision to pursue a focus goal.
- In addition to this information, the LEA must also identify:
 - The school or schools to which the goal applies

LEAs are encouraged to approach an Equity Multiplier goal from a wholistic standpoint, considering how the goal might maximize student outcomes through the use of LCFF and other funding in addition to Equity Multiplier funds.

- Equity Multiplier funds must be used to supplement, not supplant, funding provided to Equity Multiplier schoolsites for purposes of the LCFF, the Expanded Learning Opportunities Program (ELO-P), the Literacy Coaches and Reading Specialists (LCRS) Grant Program, and/or the California Community Schools Partnership Program (CCSPP).
- This means that Equity Multiplier funds must not be used to replace funding that an Equity Multiplier schoolsite would
 otherwise receive to implement LEA-wide actions identified in the LCAP or that an Equity Multiplier schoolsite would otherwise
 receive to implement provisions of the ELO-P, the LCRS, and/or the CCSPP.

Note: *EC* Section <u>42238.024(b)(1)</u> (California Legislative Information) requires that Equity Multiplier funds be used for the provision of evidence-based services and supports for students. Evidence-based services and supports are based on objective evidence that has informed the design of the service or support and/or guides the modification of those services and supports. Evidence-based supports and strategies are most commonly based on educational research and/or metrics of LEA, school, and/or student performance.

Broad Goal

Description

Describe what the LEA plans to achieve through the actions included in the goal.

- The description of a broad goal will be clearly aligned with the expected measurable outcomes included for the goal.
- The goal description organizes the actions and expected outcomes in a cohesive and consistent manner.
- A goal description is specific enough to be measurable in either quantitative or qualitative terms. A broad goal is not as specific as
 a focus goal. While it is specific enough to be measurable, there are many different metrics for measuring progress toward the
 goal.

Type of Goal

Identify the type of goal being implemented as a Broad Goal.

State Priorities addressed by this goal.

Identify each of the state priorities that this goal is intended to address.

An explanation of why the LEA has developed this goal.

Explain why the LEA developed this goal and how the actions and metrics grouped together will help achieve the goal.

Maintenance of Progress Goal

Description

Describe how the LEA intends to maintain the progress made in the LCFF State Priorities not addressed by the other goals in the LCAP.

- Use this type of goal to address the state priorities and applicable metrics not addressed within the other goals in the LCAP.
- The state priorities and metrics to be addressed in this section are those for which the LEA, in consultation with educational partners, has determined to maintain actions and monitor progress while focusing implementation efforts on the actions covered by other goals in the LCAP.

Type of Goal

Identify the type of goal being implemented as a Maintenance of Progress Goal.

State Priorities addressed by this goal.

Identify each of the state priorities that this goal is intended to address.

An explanation of why the LEA has developed this goal.

Explain how the actions will sustain the progress exemplified by the related metrics.

Measuring and Reporting Results:

For each LCAP year, identify the metric(s) that the LEA will use to track progress toward the expected outcomes.

- LEAs must identify metrics for specific student groups, as appropriate, including expected outcomes that address and reduce disparities in outcomes between student groups.
- The metrics may be quantitative or qualitative; but at minimum, an LEA's LCAP must include goals that are measured using all of the applicable metrics for the related state priorities, in each LCAP year, as applicable to the type of LEA.
- To the extent a state priority does not specify one or more metrics (e.g., implementation of state academic content and performance standards), the LEA must identify a metric to use within the LCAP. For these state priorities, LEAs are encouraged to use metrics based on or reported through the relevant local indicator self-reflection tools within the Dashboard.
- Required metrics for LEA-wide actions: For each action identified as 1) contributing towards the requirement to increase or improve services for foster youth, English learners, including long-term English learners, and low-income students and 2) being provided on an LEA-wide basis, the LEA must identify one or more metrics to monitor the effectiveness of the action and its budgeted expenditures.
 - These required metrics may be identified within the action description or the first prompt in the increased or improved services section, however the description must clearly identify the metric(s) being used to monitor the effectiveness of the action and the action(s) that the metric(s) apply to.
- Required metrics for Equity Multiplier goals: For each Equity Multiplier goal, the LEA must identify:
 - The specific metrics for each identified student group at each specific schoolsite, as applicable, to measure the progress toward the goal, and/or

• The specific metrics used to measure progress in meeting the goal related to credentialing, subject matter preparation, or educator retention at each specific schoolsite.

Complete the table as follows:

Metric

Enter the metric number.

Metric

• Identify the standard of measure being used to determine progress towards the goal and/or to measure the effectiveness of one or more actions associated with the goal.

Baseline

- Enter the baseline when completing the LCAP for 2024–25.
 - Use the most recent data associated with the metric available at the time of adoption of the LCAP for the first year of the three-year plan. LEAs may use data as reported on the 2023 Dashboard for the baseline of a metric only if that data represents the most recent available data (e.g., high school graduation rate).
 - Using the most recent data available may involve reviewing data the LEA is preparing for submission to the California Longitudinal Pupil Achievement Data System (CALPADS) or data that the LEA has recently submitted to CALPADS.
 - o Indicate the school year to which the baseline data applies.
 - The baseline data must remain unchanged throughout the three-year LCAP.
 - This requirement is not intended to prevent LEAs from revising the baseline data if it is necessary to do so. For example, if an LEA identifies that its data collection practices for a particular metric are leading to inaccurate data and revises its practice to obtain accurate data, it would also be appropriate for the LEA to revise the baseline data to align with the more accurate data process and report its results using the accurate data.
 - If an LEA chooses to revise its baseline data, then, at a minimum, it must clearly identify the change as part of its response to the description of changes prompt in the Goal Analysis for the goal. LEAs are also strongly encouraged to involve their educational partners in the decision of whether or not to revise a baseline and to communicate the proposed change to their educational partners.

 Note for Charter Schools: Charter schools developing a one- or two-year LCAP may identify a new baseline each year, as applicable.

Year 1 Outcome

- When completing the LCAP for 2025–26, enter the most recent data available. Indicate the school year to which the data applies.
 - Note for Charter Schools: Charter schools developing a one-year LCAP may provide the Year 1 Outcome when completing the LCAP for both 2025–26 and 2026–27 or may provide the Year 1 Outcome for 2025–26 and provide the Year 2 Outcome for 2026–27.

Year 2 Outcome

- When completing the LCAP for 2026–27, enter the most recent data available. Indicate the school year to which the data applies.
 - Note for Charter Schools: Charter schools developing a one-year LCAP may identify the Year 2 Outcome as not applicable when completing the LCAP for 2026–27 or may provide the Year 2 Outcome for 2026–27.

Target for Year 3 Outcome

- When completing the first year of the LCAP, enter the target outcome for the relevant metric the LEA expects to achieve by the end of the three-year LCAP cycle.
 - Note for Charter Schools: Charter schools developing a one- or two-year LCAP may identify a Target for Year 1 or Target for Year 2, as applicable.

Current Difference from Baseline

- When completing the LCAP for 2025–26 and 2026–27, enter the current difference between the baseline and the yearly outcome, as applicable.
 - Note for Charter Schools: Charter schools developing a one- or two-year LCAP will identify the current difference between the baseline and the yearly outcome for Year 1 and/or the current difference between the baseline and the yearly outcome for Year 2, as applicable.

Timeline for school districts and COEs for completing the "Measuring and Reporting Results" part of the Goal.

Metric	Baseline	Year 1 Outcome	Year 2 Outcome	Target for Year 3	Current Difference
Metric	Daseillie	real i Outcome	real 2 Outcome	Outcome	from Baseline
Enter information in					
this box when completing the					
LCAP for 2024–25	LCAP for 2024 –	LCAP for 2025–26 .	LCAP for 2026–27 .	LCAP for 2024–25	LCAP for 2025–26
or when adding a	25 or when adding a	Leave blank until	Leave blank until	or when adding a	and 2026–27 . Leave
new metric.	new metric.	then.	then.	new metric.	blank until then.

Goal Analysis:

Enter the LCAP Year.

Using actual annual measurable outcome data, including data from the Dashboard, analyze whether the planned actions were effective towards achieving the goal. "Effective" means the degree to which the planned actions were successful in producing the target result. Respond to the prompts as instructed.

Note: When completing the 2024–25 LCAP, use the 2023–24 Local Control and Accountability Plan Annual Update template to complete the Goal Analysis and identify the Goal Analysis prompts in the 2024–25 LCAP as "Not Applicable."

A description of overall implementation, including any substantive differences in planned actions and actual implementation of these actions, and any relevant challenges and successes experienced with implementation.

- Describe the overall implementation of the actions to achieve the articulated goal, including relevant challenges and successes experienced with implementation.
 - o Include a discussion of relevant challenges and successes experienced with the implementation process.
 - This discussion must include any instance where the LEA did not implement a planned action or implemented a planned action in a manner that differs substantively from how it was described in the adopted LCAP.

An explanation of material differences between Budgeted Expenditures and Estimated Actual Expenditures and/or Planned Percentages of Improved Services and Estimated Actual Percentages of Improved Services.

• Explain material differences between Budgeted Expenditures and Estimated Actual Expenditures and between the Planned Percentages of Improved Services and Estimated Actual Percentages of Improved Services, as applicable. Minor variances in expenditures or percentages do not need to be addressed, and a dollar-for-dollar accounting is not required.

A description of the effectiveness or ineffectiveness of the specific actions to date in making progress toward the goal.

- Describe the effectiveness or ineffectiveness of the specific actions to date in making progress toward the goal. "Effectiveness" means the degree to which the actions were successful in producing the target result and "ineffectiveness" means that the actions did not produce any significant or targeted result.
 - o In some cases, not all actions in a goal will be intended to improve performance on all of the metrics associated with the goal.
 - When responding to this prompt, LEAs may assess the effectiveness of a single action or group of actions within the goal in the context of performance on a single metric or group of specific metrics within the goal that are applicable to the action(s). Grouping actions with metrics will allow for more robust analysis of whether the strategy the LEA is using to impact a specified set of metrics is working and increase transparency for educational partners. LEAs are encouraged to use such an approach when goals include multiple actions and metrics that are not closely associated.
 - Beginning with the development of the 2024–25 LCAP, the LEA must change actions that have not proven effective over a three-year period.

A description of any changes made to the planned goal, metrics, target outcomes, or actions for the coming year that resulted from reflections on prior practice.

- Describe any changes made to this goal, expected outcomes, metrics, or actions to achieve this goal as a result of this analysis and analysis of the data provided in the Dashboard or other local data, as applicable.
 - As noted above, beginning with the development of the 2024–25 LCAP, the LEA must change actions that have not proven effective over a three-year period. For actions that have been identified as ineffective, the LEA must identify the ineffective action and must include a description of the following:
 - The reasons for the ineffectiveness, and
 - How changes to the action will result in a new or strengthened approach.

Actions:

Complete the table as follows. Add additional rows as necessary.

Action

Enter the action number.

Title

• Provide a short title for the action. This title will also appear in the action tables.

Description

- Provide a brief description of the action.
 - For actions that contribute to meeting the increased or improved services requirement, the LEA may include an explanation
 of how each action is principally directed towards and effective in meeting the LEA's goals for unduplicated students, as
 described in the instructions for the Increased or Improved Services for Foster Youth, English Learners, and Low-Income
 Students section.
 - As previously noted, for each action identified as 1) contributing towards the requirement to increase or improve services
 for foster youth, English learners, including long-term English learners, and low-income students and 2) being provided on
 an LEA-wide basis, the LEA must identify one or more metrics to monitor the effectiveness of the action and its budgeted
 expenditures.
 - These required metrics may be identified within the action description or the first prompt in the increased or improved services section; however, the description must clearly identify the metric(s) being used to monitor the effectiveness of the action and the action(s) that the metric(s) apply to.

Total Funds

• Enter the total amount of expenditures associated with this action. Budgeted expenditures from specific fund sources will be provided in the action tables.

Contributing

- Indicate whether the action contributes to meeting the increased or improved services requirement as described in the Increased or Improved Services section using a "Y" for Yes or an "N" for No.
 - Note: for each such contributing action, the LEA will need to provide additional information in the Increased or Improved Services section to address the requirements in *California Code of Regulations*, Title 5 [5 *CCR*] Section 15496 in the Increased or Improved Services section of the LCAP.

Actions for Foster Youth: School districts, COEs, and charter schools that have a numerically significant foster youth student subgroup are encouraged to include specific actions in the LCAP designed to meet needs specific to foster youth students.

Required Actions

- LEAs with 30 or more English learners and/or 15 or more long-term English learners must include specific actions in the LCAP related to, at a minimum:
 - Language acquisition programs, as defined in EC Section 306, provided to students, and
 - Professional development for teachers.
 - If an LEA has both 30 or more English learners and 15 or more long-term English learners, the LEA must include actions for both English learners and long-term English learners.
- LEAs eligible for technical assistance pursuant to *EC* sections 47607.3, 52071, 52071.5, 52072, or 52072.5, must include specific actions within the LCAP related to its implementation of the work underway as part of technical assistance. The most common form of this technical assistance is frequently referred to as Differentiated Assistance.
- LEAs that have Red Dashboard indicators for (1) a school within the LEA, (2) a student group within the LEA, and/or (3) a student group within any school within the LEA must include one or more specific actions within the LCAP:
 - The specific action(s) must be directed towards the identified student group(s) and/or school(s) and must address the identified state indicator(s) for which the student group or school received the lowest performance level on the 2023 Dashboard. Each student group and/or school that receives the lowest performance level on the 2023 Dashboard must be addressed by one or more actions.
 - These required actions will be effective for the three-year LCAP cycle.

Increased or Improved Services for Foster Youth, English Learners, and Low-Income Students

Purpose

A well-written Increased or Improved Services section provides educational partners with a comprehensive description, within a single dedicated section, of how an LEA plans to increase or improve services for its unduplicated students as defined in *EC* Section 42238.02 in grades TK–12 as compared to all students in grades TK–12, as applicable, and how LEA-wide or schoolwide actions identified for this purpose meet regulatory requirements. Descriptions provided should include sufficient detail yet be sufficiently succinct to promote a broader understanding of educational partners to facilitate their ability to provide input. An LEA's description in this section must align with the actions included in the Goals and Actions section as contributing.

Please Note: For the purpose of meeting the Increased or Improved Services requirement and consistent with *EC* Section 42238.02, long-term English learners are included in the English learner student group.

Statutory Requirements

An LEA is required to demonstrate in its LCAP how it is increasing or improving services for its students who are foster youth, English learners, and/or low-income, collectively referred to as unduplicated students, as compared to the services provided to all students in proportion to the increase in funding it receives based on the number and concentration of unduplicated students in the LEA (*EC* Section 42238.07[a][1], *EC* Section 52064[b][8][B]; 5 *CCR* Section 15496[a]). This proportionality percentage is also known as the "minimum proportionality percentage" or "MPP." The manner in which an LEA demonstrates it is meeting its MPP is two-fold: (1) through the expenditure of LCFF funds or through the identification of a Planned Percentage of Improved Services as documented in the Contributing Actions Table, and (2) through the explanations provided in the Increased or Improved Services for Foster Youth, English Learners, and Low-Income Students section.

To improve services means to grow services in quality and to increase services means to grow services in quantity. Services are increased or improved by those actions in the LCAP that are identified in the Goals and Actions section as contributing to the increased or improved services requirement, whether they are provided across the entire LEA (LEA-wide action), provided to an entire school (Schoolwide action), or solely provided to one or more unduplicated student group(s) (Limited action).

Therefore, for any action contributing to meet the increased or improved services requirement, the LEA must include an explanation of:

- How the action is increasing or improving services for the unduplicated student group(s) (Identified Needs and Action Design),
 and
- How the action meets the LEA's goals for its unduplicated pupils in the state and any local priority areas (Measurement of Effectiveness).

LEA-wide and Schoolwide Actions

In addition to the above required explanations, LEAs must provide a justification for why an LEA-wide or Schoolwide action is being provided to all students and how the action is intended to improve outcomes for unduplicated student group(s) as compared to all students.

- Conclusory statements that a service will help achieve an expected outcome for the goal, without an explicit connection or further explanation as to how, are not sufficient.
- Further, simply stating that an LEA has a high enrollment percentage of a specific student group or groups does not meet the increased or improved services standard because enrolling students is not the same as serving students.

For School Districts Only

Actions provided on an **LEA-wide** basis at **school districts with an unduplicated pupil percentage of less than 55 percent** must also include a description of how the actions are the most effective use of the funds to meet the district's goals for its unduplicated pupils in the state and any local priority areas. The description must provide the basis for this determination, including any alternatives considered, supporting research, experience, or educational theory.

Actions provided on a **Schoolwide** basis for **schools with less than 40 percent enrollment of unduplicated pupils** must also include a description of how these actions are the most effective use of the funds to meet the district's goals for its unduplicated pupils in the state and any local priority areas. The description must provide the basis for this determination, including any alternatives considered, supporting research, experience, or educational theory.

Requirements and Instructions

Complete the tables as follows:

Total Projected LCFF Supplemental and/or Concentration Grants

 Specify the amount of LCFF supplemental and concentration grant funds the LEA estimates it will receive in the coming year based on the number and concentration of foster youth, English learner, and low-income students. This amount includes the Additional 15 percent LCFF Concentration Grant.

Projected Additional 15 percent LCFF Concentration Grant

• Specify the amount of additional LCFF concentration grant add-on funding, as described in *EC* Section 42238.02, that the LEA estimates it will receive in the coming year.

Projected Percentage to Increase or Improve Services for the Coming School Year

• Specify the estimated percentage by which services for unduplicated pupils must be increased or improved as compared to the services provided to all students in the LCAP year as calculated pursuant to 5 CCR Section 15496(a)(7).

LCFF Carryover — Percentage

• Specify the LCFF Carryover — Percentage identified in the LCFF Carryover Table. If a carryover percentage is not identified in the LCFF Carryover Table, specify a percentage of zero (0.00%).

LCFF Carryover — Dollar

• Specify the LCFF Carryover — Dollar amount identified in the LCFF Carryover Table. If a carryover amount is not identified in the LCFF Carryover Table, specify an amount of zero (\$0).

Total Percentage to Increase or Improve Services for the Coming School Year

Add the Projected Percentage to Increase or Improve Services for the Coming School Year and the Proportional LCFF Required
Carryover Percentage and specify the percentage. This is the LEA's percentage by which services for unduplicated pupils must
be increased or improved as compared to the services provided to all students in the LCAP year, as calculated pursuant to
5 CCR Section 15496(a)(7).

Required Descriptions:

LEA-wide and Schoolwide Actions

For each action being provided to an entire LEA or school, provide an explanation of (1) the unique identified need(s) of the unduplicated student group(s) for whom the action is principally directed, (2) how the action is designed to address the identified need(s) and why it is being provided on an LEA or schoolwide basis, and (3) the metric(s) used to measure the effectiveness of the action in improving outcomes for the unduplicated student group(s).

If the LEA has provided this required description in the Action Descriptions, state as such within the table.

Complete the table as follows:

Identified Need(s)

Provide an explanation of the unique identified need(s) of the LEA's unduplicated student group(s) for whom the action is principally directed.

An LEA demonstrates how an action is principally directed towards an unduplicated student group(s) when the LEA explains the need(s), condition(s), or circumstance(s) of the unduplicated student group(s) identified through a needs assessment and how the action addresses them. A meaningful needs assessment includes, at a minimum, analysis of applicable student achievement data and educational partner feedback.

How the Action(s) are Designed to Address Need(s) and Why it is Provided on an LEA-wide or Schoolwide Basis

Provide an explanation of how the action as designed will address the unique identified need(s) of the LEA's unduplicated student group(s) for whom the action is principally directed and the rationale for why the action is being provided on an LEA-wide or schoolwide basis.

- As stated above, conclusory statements that a service will help achieve an expected outcome for the goal, without an explicit connection or further explanation as to how, are not sufficient.
- Further, simply stating that an LEA has a high enrollment percentage of a specific student group or groups does not meet the increased or improved services standard because enrolling students is not the same as serving students.

Metric(s) to Monitor Effectiveness

Identify the metric(s) being used to measure the progress and effectiveness of the action(s).

Note for COEs and Charter Schools: In the case of COEs and charter schools, schoolwide and LEA-wide are considered to be synonymous.

Limited Actions

For each action being solely provided to one or more unduplicated student group(s), provide an explanation of (1) the unique identified need(s) of the unduplicated student group(s) being served, (2) how the action is designed to address the identified need(s), and (3) how the effectiveness of the action in improving outcomes for the unduplicated student group(s) will be measured.

If the LEA has provided the required descriptions in the Action Descriptions, state as such.

Complete the table as follows:

Identified Need(s)

Provide an explanation of the unique need(s) of the unduplicated student group(s) being served identified through the LEA's needs assessment. A meaningful needs assessment includes, at a minimum, analysis of applicable student achievement data and educational partner feedback.

How the Action(s) are Designed to Address Need(s)

Provide an explanation of how the action is designed to address the unique identified need(s) of the unduplicated student group(s) being served.

Metric(s) to Monitor Effectiveness

Identify the metric(s) being used to measure the progress and effectiveness of the action(s).

For any limited action contributing to meeting the increased or improved services requirement that is associated with a Planned Percentage of Improved Services in the Contributing Summary Table rather than an expenditure of LCFF funds, describe the

methodology that was used to determine the contribution of the action towards the proportional percentage, as applicable.

- For each action with an identified Planned Percentage of Improved Services, identify the goal and action number and describe the methodology that was used.
- When identifying a Planned Percentage of Improved Services, the LEA must describe the methodology that it used to determine
 the contribution of the action towards the proportional percentage. The percentage of improved services for an action
 corresponds to the amount of LCFF funding that the LEA estimates it would expend to implement the action if it were funded.
- For example, an LEA determines that there is a need to analyze data to ensure that instructional aides and expanded learning providers know what targeted supports to provide to students who are foster youth. The LEA could implement this action by hiring additional staff to collect and analyze data and to coordinate supports for students, which, based on the LEA's current pay scale, the LEA estimates would cost \$165,000. Instead, the LEA chooses to utilize a portion of existing staff time to analyze data relating to students who are foster youth. This analysis will then be shared with site principals who will use the data to coordinate services provided by instructional assistants and expanded learning providers to target support to students. In this example, the LEA would divide the estimated cost of \$165,000 by the amount of LCFF Funding identified in the Total Planned Expenditures Table and then convert the quotient to a percentage. This percentage is the Planned Percentage of Improved Services for the action.

Additional Concentration Grant Funding

A description of the plan for how the additional concentration grant add-on funding identified above will be used to increase the number of staff providing direct services to students at schools that have a high concentration (above 55 percent) of foster youth, English learners, and low-income students, as applicable.

An LEA that receives the additional concentration grant add-on described in *EC* Section 42238.02 is required to demonstrate how it is using these funds to increase the number of staff who provide direct services to students at schools with an enrollment of unduplicated students that is greater than 55 percent as compared to the number of staff who provide direct services to students at schools with an enrollment of unduplicated students that is equal to or less than 55 percent. The staff who provide direct services to students must be certificated staff and/or classified staff employed by the LEA; classified staff includes custodial staff.

Provide the following descriptions, as applicable to the LEA:

- An LEA that does not receive a concentration grant or the concentration grant add-on must indicate that a response to this prompt
 is not applicable.
- Identify the goal and action numbers of the actions in the LCAP that the LEA is implementing to meet the requirement to increase the number of staff who provide direct services to students at schools with an enrollment of unduplicated students that is greater

than 55 percent.

- An LEA that does not have comparison schools from which to describe how it is using the concentration grant add-on funds, such
 as a single-school LEA or an LEA that only has schools with an enrollment of unduplicated students that is greater than 55
 percent, must describe how it is using the funds to increase the number of credentialed staff, classified staff, or both, including
 custodial staff, who provide direct services to students at selected schools and the criteria used to determine which schools
 require additional staffing support.
- In the event that an additional concentration grant add-on is not sufficient to increase staff providing direct services to students at a school with an enrollment of unduplicated students that is greater than 55 percent, the LEA must describe how it is using the funds to retain staff providing direct services to students at a school with an enrollment of unduplicated students that is greater than 55 percent.

Complete the table as follows:

- Provide the staff-to-student ratio of classified staff providing direct services to students with a concentration of unduplicated students that is 55 percent or less and the staff-to-student ratio of classified staff providing direct services to students at schools with a concentration of unduplicated students that is greater than 55 percent, as applicable to the LEA.
 - The LEA may group its schools by grade span (Elementary, Middle/Junior High, and High Schools), as applicable to the LEA.
 - The staff-to-student ratio must be based on the number of full-time equivalent (FTE) staff and the number of enrolled students as counted on the first Wednesday in October of each year.
- Provide the staff-to-student ratio of certificated staff providing direct services to students at schools with a concentration of unduplicated students that is 55 percent or less and the staff-to-student ratio of certificated staff providing direct services to students at schools with a concentration of unduplicated students that is greater than 55 percent, as applicable to the LEA.
 - The LEA may group its schools by grade span (Elementary, Middle/Junior High, and High Schools), as applicable to the LEA.
 - The staff-to-student ratio must be based on the number of FTE staff and the number of enrolled students as counted on the first Wednesday in October of each year.

Action Tables

Complete the Total Planned Expenditures Table for each action in the LCAP. The information entered into this table will automatically populate the other Action Tables. Information is only entered into the Total Planned Expenditures Table, the Annual Update Table, and the LCFF Carryover Table. The word "input" has been added to column headers to aid in identifying the column(s) where information will be entered. Information is not entered on the remaining Action tables.

The following tables are required to be included as part of the LCAP adopted by the local governing board or governing body:

- Table 1: Total Planned Expenditures Table (for the coming LCAP Year)
- Table 2: Contributing Actions Table (for the coming LCAP Year)
- Table 3: Annual Update Table (for the current LCAP Year)
- Table 4: Contributing Actions Annual Update Table (for the current LCAP Year)
- Table 5: LCFF Carryover Table (for the current LCAP Year)

Note: The coming LCAP Year is the year that is being planned for, while the current LCAP year is the current year of implementation. For example, when developing the 2024–25 LCAP, 2024–25 will be the coming LCAP Year and 2023–24 will be the current LCAP Year.

Total Planned Expenditures Table

In the Total Planned Expenditures Table, input the following information for each action in the LCAP for that applicable LCAP year:

- LCAP Year: Identify the applicable LCAP Year.
- 1. Projected LCFF Base Grant: Provide the total amount estimated LCFF entitlement for the coming school year, excluding the supplemental and concentration grants and the add-ons for the Targeted Instructional Improvement Block Grant program, the former Home-to-School Transportation program, and the Small School District Transportation program, pursuant to 5 CCR Section 15496(a)(8). Note that the LCFF Base Grant for purposes of the LCAP also includes the Necessary Small Schools and Economic Recovery Target allowances for school districts, and County Operations Grant for COEs.

See *EC* sections 2574 (for COEs) and 42238.02 (for school districts and charter schools), as applicable, for LCFF entitlement calculations.

• 2. Projected LCFF Supplemental and/or Concentration Grants: Provide the total amount of LCFF supplemental and concentration grants estimated on the basis of the number and concentration of unduplicated students for the coming school year.

- 3. Projected Percentage to Increase or Improve Services for the Coming School Year: This percentage will not be entered; it is calculated based on the Projected LCFF Base Grant and the Projected LCFF Supplemental and/or Concentration Grants, pursuant to 5 CCR Section 15496(a)(8). This is the percentage by which services for unduplicated pupils must be increased or improved as compared to the services provided to all students in the coming LCAP year.
- LCFF Carryover Percentage: Specify the LCFF Carryover Percentage identified in the LCFF Carryover Table from the prior LCAP year. If a carryover percentage is not identified in the LCFF Carryover Table, specify a percentage of zero (0.00%).
- Total Percentage to Increase or Improve Services for the Coming School Year: This percentage will not be entered; it is
 calculated based on the Projected Percentage to Increase or Improve Services for the Coming School Year and the LCFF
 Carryover Percentage. This is the percentage by which the LEA must increase or improve services for unduplicated
 pupils as compared to the services provided to all students in the coming LCAP year.
- Goal #: Enter the LCAP Goal number for the action.
- Action #: Enter the action's number as indicated in the LCAP Goal.
- Action Title: Provide a title of the action.
- **Student Group(s)**: Indicate the student group or groups who will be the primary beneficiary of the action by entering "All," or by entering a specific student group or groups.
- Contributing to Increased or Improved Services?: Type "Yes" if the action is included as contributing to meeting the increased or improved services requirement; OR, type "No" if the action is **not** included as contributing to meeting the increased or improved services requirement.
- If "Yes" is entered into the Contributing column, then complete the following columns:
 - **Scope**: The scope of an action may be LEA-wide (i.e., districtwide, countywide, or charterwide), schoolwide, or limited. An action that is LEA-wide in scope upgrades the entire educational program of the LEA. An action that is schoolwide in scope upgrades the entire educational program of a single school. An action that is limited in its scope is an action that serves only one or more unduplicated student groups.
 - Unduplicated Student Group(s): Regardless of scope, contributing actions serve one or more unduplicated student groups. Indicate one or more unduplicated student groups for whom services are being increased or improved as

compared to what all students receive.

- Location: Identify the location where the action will be provided. If the action is provided to all schools within the LEA, the LEA must indicate "All Schools." If the action is provided to specific schools within the LEA or specific grade spans only, the LEA must enter "Specific Schools" or "Specific Grade Spans." Identify the individual school or a subset of schools or grade spans (e.g., all high schools or grades transitional kindergarten through grade five), as appropriate.
- **Time Span**: Enter "ongoing" if the action will be implemented for an indeterminate period of time. Otherwise, indicate the span of time for which the action will be implemented. For example, an LEA might enter "1 Year," or "2 Years," or "6 Months."
- **Total Personnel**: Enter the total amount of personnel expenditures utilized to implement this action.
- **Total Non-Personnel**: This amount will be automatically calculated based on information provided in the Total Personnel column and the Total Funds column.
- **LCFF Funds**: Enter the total amount of LCFF funds utilized to implement this action, if any. LCFF funds include all funds that make up an LEA's total LCFF target (i.e., base grant, grade span adjustment, supplemental grant, concentration grant, Targeted Instructional Improvement Block Grant, and Home-To-School Transportation).
 - Note: For an action to contribute towards meeting the increased or improved services requirement, it must include some measure of LCFF funding. The action may also include funding from other sources, however the extent to which an action contributes to meeting the increased or improved services requirement is based on the LCFF funding being used to implement the action.
- Other State Funds: Enter the total amount of Other State Funds utilized to implement this action, if any.
 - Note: Equity Multiplier funds must be included in the "Other State Funds" category, not in the "LCFF Funds" category. As a reminder, Equity Multiplier funds must be used to supplement, not supplant, funding provided to Equity Multiplier schoolsites for purposes of the LCFF, the ELO-P, the LCRS, and/or the CCSPP. This means that Equity Multiplier funds must not be used to replace funding that an Equity Multiplier schoolsite would otherwise receive to implement LEA-wide actions identified in the LEA's LCAP or that an Equity Multiplier schoolsite would otherwise receive to implement provisions of the ELO-P, the LCRS, and/or the CCSPP.
- Local Funds: Enter the total amount of Local Funds utilized to implement this action, if any.

- Federal Funds: Enter the total amount of Federal Funds utilized to implement this action, if any.
- **Total Funds**: This amount is automatically calculated based on amounts entered in the previous four columns.
- Planned Percentage of Improved Services: For any action identified as contributing, being provided on a Limited basis to unduplicated students, and that does not have funding associated with the action, enter the planned quality improvement anticipated for the action as a percentage rounded to the nearest hundredth (0.00%). A limited action is an action that only serves foster youth, English learners, and/or low-income students.
 - As noted in the instructions for the Increased or Improved Services section, when identifying a Planned Percentage of Improved Services, the LEA must describe the methodology that it used to determine the contribution of the action towards the proportional percentage. The percentage of improved services for an action corresponds to the amount of LCFF funding that the LEA estimates it would expend to implement the action if it were funded. For example, an LEA determines that there is a need to analyze data to ensure that instructional aides and expanded learning providers know what targeted supports to provide to students who are foster youth. The LEA could implement this action by hiring additional staff to collect and analyze data and to coordinate supports for students, which, based on the LEA's current pay scale, the LEA estimates would cost \$165,000. Instead, the LEA chooses to utilize a portion of existing staff time to analyze data relating to students who are foster youth. This analysis will then be shared with site principals who will use the data to coordinate services provided by instructional assistants and expanded learning providers to target support to students. In this example, the LEA would divide the estimated cost of \$165,000 by the amount of LCFF Funding identified in the Data Entry Table and then convert the quotient to a percentage. This percentage is the Planned Percentage of Improved Services for the action.

Contributing Actions Table

As noted above, information will not be entered in the Contributing Actions Table; however, the 'Contributing to Increased or Improved Services?' column will need to be checked to ensure that only actions with a "Yes" are displaying. If actions with a "No" are displayed or if actions that are contributing are not displaying in the column, use the drop-down menu in the column header to filter only the "Yes" responses.

Annual Update Table

In the Annual Update Table, provide the following information for each action in the LCAP for the relevant LCAP year:

• **Estimated Actual Expenditures**: Enter the total estimated actual expenditures to implement this action, if any.

Contributing Actions Annual Update Table

In the Contributing Actions Annual Update Table, check the 'Contributing to Increased or Improved Services?' column to ensure that only actions with a "Yes" are displaying. If actions with a "No" are displayed or if actions that are contributing are not displaying in the column, use the drop-down menu in the column header to filter only the "Yes" responses. Provide the following information for each contributing action in the LCAP for the relevant LCAP year:

- 6. Estimated Actual LCFF Supplemental and/or Concentration Grants: Provide the total amount of LCFF supplemental and concentration grants estimated based on the number and concentration of unduplicated students in the current school year.
- Estimated Actual Expenditures for Contributing Actions: Enter the total estimated actual expenditure of LCFF funds used to implement this action, if any.
- **Estimated Actual Percentage of Improved Services:** For any action identified as contributing, being provided on a Limited basis only to unduplicated students, and that does not have funding associated with the action, enter the total estimated actual quality improvement anticipated for the action as a percentage rounded to the nearest hundredth (0.00%).
 - Building on the example provided above for calculating the Planned Percentage of Improved Services, the LEA in the example implements the action. As part of the annual update process, the LEA reviews implementation and student outcome data and determines that the action was implemented with fidelity and that outcomes for foster youth students improved. The LEA reviews the original estimated cost for the action and determines that had it hired additional staff to collect and analyze data and to coordinate supports for students that estimated actual cost would have been \$169,500 due to a cost of living adjustment. The LEA would divide the estimated actual cost of \$169,500 by the amount of LCFF Funding identified in the Data Entry Table and then convert the quotient to a percentage. This percentage is the Estimated Actual Percentage of Improved Services for the action.

LCFF Carryover Table

- 9. Estimated Actual LCFF Base Grant: Provide the total amount of estimated LCFF Target Entitlement for the current school year, excluding the supplemental and concentration grants and the add-ons for the Targeted Instructional Improvement Block Grant program, the former Home-to-School Transportation program, and the Small School District Transportation program, pursuant to 5 CCR Section 15496(a)(8). Note that the LCFF Base Grant for purposes of the LCAP also includes the Necessary Small Schools and Economic Recovery Target allowances for school districts, and County Operations Grant for COEs. See EC sections 2574 (for COEs) and 42238.02 (for school districts and charter schools), as applicable, for LCFF entitlement calculations.
- 10. Total Percentage to Increase or Improve Services for the Current School Year: This percentage will not be entered. The percentage is calculated based on the amounts of the Estimated Actual LCFF Base Grant (9) and the Estimated Actual LCFF Supplemental and/or Concentration Grants (6), pursuant to 5 CCR Section 15496(a)(8), plus the LCFF Carryover Percentage from the prior year. This is the percentage by which services for unduplicated pupils must be increased or improved as compared to the services provided to all students in the current LCAP year.

Calculations in the Action Tables

To reduce the duplication of effort of LEAs, the Action Tables include functionality such as pre-population of fields and cells based on the information provided in the Data Entry Table, the Annual Update Summary Table, and the Contributing Actions Table. For transparency, the functionality and calculations used are provided below.

Contributing Actions Table

- 4. Total Planned Contributing Expenditures (LCFF Funds)
 - This amount is the total of the Planned Expenditures for Contributing Actions (LCFF Funds) column.
- 5. Total Planned Percentage of Improved Services
 - This percentage is the total of the Planned Percentage of Improved Services column.
- Planned Percentage to Increase or Improve Services for the coming school year (4 divided by 1, plus 5)
 - This percentage is calculated by dividing the Total Planned Contributing Expenditures (4) by the Projected LCFF Base
 Grant (1), converting the quotient to a percentage, and adding it to the Total Planned Percentage of Improved Services (5).

Contributing Actions Annual Update Table

Pursuant to *EC* Section 42238.07(c)(2), if the Total Planned Contributing Expenditures (4) is less than the Estimated Actual LCFF Supplemental and Concentration Grants (6), the LEA is required to calculate the difference between the Total Planned Percentage of Improved Services (5) and the Total Estimated Actual Percentage of Improved Services (7). If the Total Planned Contributing Expenditures (4) is equal to or greater than the Estimated Actual LCFF Supplemental and Concentration Grants (6), the Difference Between Planned and Estimated Actual Percentage of Improved Services will display "Not Required."

- 6. Estimated Actual LCFF Supplemental and Concentration Grants
 - This is the total amount of LCFF supplemental and concentration grants the LEA estimates it will actually receive based on
 of the number and concentration of unduplicated students in the current school year.
- 4. Total Planned Contributing Expenditures (LCFF Funds)
 - This amount is the total of the Last Year's Planned Expenditures for Contributing Actions (LCFF Funds).
- 7. Total Estimated Actual Expenditures for Contributing Actions
 - This amount is the total of the Estimated Actual Expenditures for Contributing Actions (LCFF Funds).
- Difference Between Planned and Estimated Actual Expenditures for Contributing Actions (Subtract 7 from 4)

This amount is the Total Estimated Actual Expenditures for Contributing Actions (7) subtracted from the Total Planned
 Contributing Expenditures (4).

5. Total Planned Percentage of Improved Services (%)

• This amount is the total of the Planned Percentage of Improved Services column.

• 8. Total Estimated Actual Percentage of Improved Services (%)

• This amount is the total of the Estimated Actual Percentage of Improved Services column.

• Difference Between Planned and Estimated Actual Percentage of Improved Services (Subtract 5 from 8)

This amount is the Total Planned Percentage of Improved Services (5) subtracted from the Total Estimated Actual
 Percentage of Improved Services (8).

LCFF Carryover Table

- 10. Total Percentage to Increase or Improve Services for the Current School Year (6 divided by 9 plus Carryover %)
 - This percentage is the Estimated Actual LCFF Supplemental and/or Concentration Grants (6) divided by the Estimated
 Actual LCFF Base Grant (9) plus the LCFF Carryover Percentage from the prior year.

• 11. Estimated Actual Percentage of Increased or Improved Services (7 divided by 9, plus 8)

• This percentage is the Total Estimated Actual Expenditures for Contributing Actions (7) divided by the LCFF Funding (9), then converting the quotient to a percentage and adding the Total Estimated Actual Percentage of Improved Services (8).

• 12. LCFF Carryover — Dollar Amount LCFF Carryover (Subtract 11 from 10 and multiply by 9)

If the Estimated Actual Percentage of Increased or Improved Services (11) is less than the Estimated Actual Percentage to
 Increase or Improve Services (10), the LEA is required to carry over LCFF funds.

The amount of LCFF funds is calculated by subtracting the Estimated Actual Percentage to Increase or Improve Services (11) from the Estimated Actual Percentage of Increased or Improved Services (10) and then multiplying by the Estimated Actual LCFF Base Grant (9). This amount is the amount of LCFF funds that is required to be carried over to the coming year.

• 13. LCFF Carryover — Percentage (12 divided by 9)

• This percentage is the unmet portion of the Percentage to Increase or Improve Services that the LEA must carry over into the coming LCAP year. The percentage is calculated by dividing the LCFF Carryover (12) by the LCFF Funding (9).

LCFF Budget Overview for Parents

Local Educational Agency (LEA) Name: Golden Valley Orchard

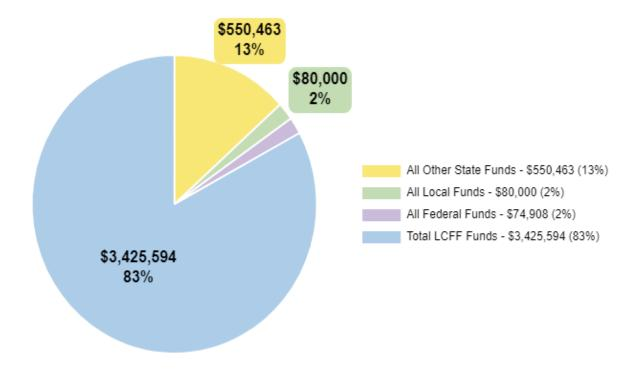
CDS Code: 34674470132399

School Year: 2024-25

LEA Contact Information: Caleb Buckley | cbuckley@goldenvalleycharter.org | 916-597-1478

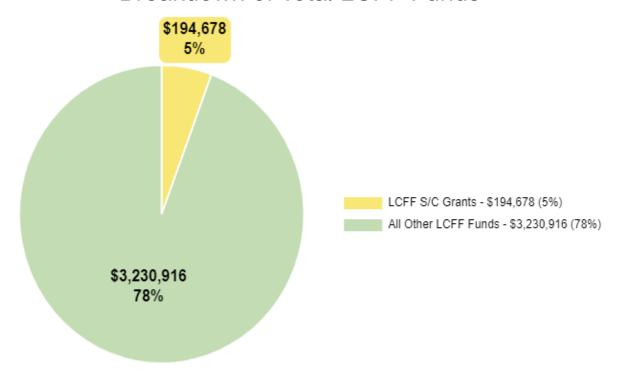
School districts receive funding from different sources: state funds under the Local Conmprove services for high needs studentstrol Funding Formula (LCFF), other state funds, local funds, and federal funds. LCFF funds include a base level of funding for all LEAs and extra funding - called "supplemental and concentration" grants - to LEAs based on the enrollment of high needs students (foster youth, English learners, and low-income students).

Budget Overview for the 2024-25 School Year Projected Revenue by Fund Source



Source	Funds	Percentage	
All Other State Funds	\$550,463	13%	
All Local Funds	\$80,000	2%	
All Federal Funds	\$74,908	2%	
Total LCFF Funds	\$3,425,594	83%	

Breakdown of Total LCFF Funds



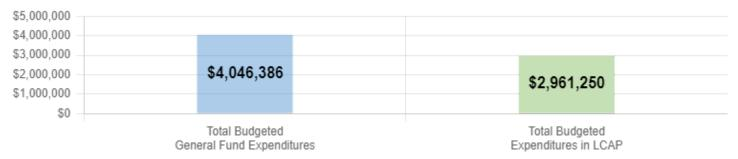
Source	Funds	Percentage	
LCFF S/C Grants	\$194,678	5%	
All Other LCFF Funds	\$3,230,916	78%	

These charts show the total general purpose revenue Golden Valley Orchard expects to receive in the coming year from all sources.

The total revenue projected for Golden Valley Orchard is \$4,130,965, of which \$3,425,594 is Local Control Funding Formula (LCFF), \$550,463 is other state funds, \$80,000 is local funds, and \$74,908 is federal funds. Of the \$3,425,594 in LCFF Funds, \$194,678 is generated based on the enrollment of high needs students (foster youth, English learner, and low-income students).

The LCFF gives school districts more flexibility in deciding how to use state funds. In exchange, school districts must work with parents, educators, students, and the community to develop a Local Control and Accountability Plan (LCAP) that shows how they will use funds to serve students.

Budgeted Expenditures in the LCAP



This chart provides a quick summary of how much Golden Valley Orchard plans to spend for 2024-25. It shows how much of the total is tied to planned actions and services in the LCAP.

Golden Valley Orchard plans to spend \$4,046,386 for the 2024-25 school year. Of that amount, \$2,961,250 is tied to actions/services in the LCAP and \$1,085,136 is not included in the LCAP. The budgeted expenditures that are not included in the LCAP will be used for the following:

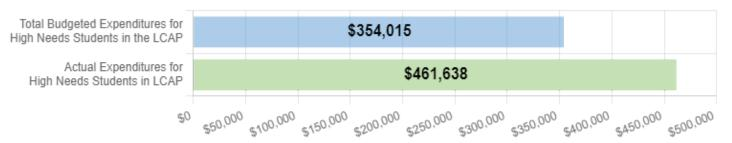
The budgeted expenditure that are not included in the LCAP will be used for general operating expenses.

Increased or Improved Services for High Needs Students in the LCAP for the 2024-25 School Year

In 2024-25, Golden Valley Orchard is projecting it will receive \$194,678 based on the enrollment of foster youth, English learner, and low-income students. Golden Valley Orchard must describe how it intends to increase or improve services for high needs students in the LCAP. Golden Valley Orchard plans to spend \$2,647,162 towards meeting this requirement, as described in the LCAP.

Update on Increased or Improved Services for High Needs Students in 2023-24

Prior Year Expenditures: Increased or Improved Services for High Needs Students



This chart compares what Golden Valley Orchard budgeted last year in the LCAP for actions and services that contribute to increasing or improving services for high needs students with what Golden Valley Orchard estimates it has spent on actions and services that contribute to increasing or improving services for high needs students in the current year.

In 2023-24, Golden Valley Orchard's LCAP budgeted \$354,015 for planned actions to increase or improve services for high needs students. Golden Valley Orchard actually spent \$461,638 for actions to increase or improve services for high needs students in 2023-24.

2023–24 Local Control and Accountability Plan Annual Update

The instructions for completing the Local Control and Accountability Plan (LCAP) follow the template.

Local Educational Agency (LEA) Name	Contact Name and Title	Email and Phone
10-010en Valley River	The state of the s	cbuckley@goldenvalleycharter.org 916-597-1478

Goals and Actions

Goal

Goal #	Description
Goal 1	The school will provide students with appropriate learning environment and conditions.

Measuring and Reporting Results

	Metric#	Metric	Baseline	Year 1 Outcome	Year 2 Outcome	Target for Year 3 Outcome	Current Difference from Baseline
1		Valley evaluation process and forms. The school will use an evaluation form aligned with CA Standards for Teaching	100% of teachers are evaluated. Due to the pandemic and distance learning, no teachers were formally observed in person during the 2020-21 school year.	of teachers were	100% of teachers	In 2023-24, 100% of teachers were evaluated.	100% of teachers evaluated

2	Attendance rate of teachers attending professional development opportunities.	Due to the pandemic, professional development was offered online through a video conference platform or online self-study during the 2020-21 school year.	teachers attended professional development	teachers attended professional development opportunities	Over 95% of teachers attended professional development opportunities offered in 2023-24.	Teacher attendance rates for annual professional development opportunities will be at least 95%
3	teachers' credential	In 2020-21, 95%	of certificated class teacher positions are held by staff	of certificated class teacher positions are held by staff that hold a preliminary or clear teaching credential.	teaching credential, 7.1% teacher positions are held by staff with an	100% class teacher staff fully credentialed.

Goal Analysis

An analysis of how this goal was carried out in the previous year.

A description of any substantive differences in planned actions and actual implementation of these actions.

No substantive difference between planned and actual implementation of actions.

An explanation of material differences between Budgeted Expenditures and Estimated Actual Expenditures and/or Planned Percentages of Improved Services and Estimated Actual Percentages of Improved Services.

The induction costs were slightly higher as more teachers than were expected participated in the program. The costs to participate in summer and Waldorf certificate trainings increase and resulted in expenditures being slightly higher than anticipated.

An explanation of how effective the specific actions were in making progress toward the goal.

The actions were effective in making progress toward the anticipated end result of most metrics. One area where the school did not meet the anticipated outcomes was for monitoring teacher credential statuses. With the statewide teacher shortage the school has had to employee teachers in internship programs and these teachers lack a preliminary or clear credential. The school has also had to utilize teachers that are teaching out-of-field for their given CA credential in order to provide accelerated math classes to middle school students. This also resulted in the school not meeting the goal of having 100% of teachers holding a preliminary or clear CA credential for their current teaching assignment.

A description of any changes made to the planned goal, metrics, desired outcomes, or actions for the coming year that resulted from reflections on prior practice.

Moving forward Goals 1 and 2 will be combined into one goal with more comprehensive metrics and actions. Actions will be more focused and specific to meet the specific needs of students as data reflects a need.

Goal

Goal #	Description
Goal 2	The school will provide a high-quality educational system and comprehensive instructional public Waldorf inspired program to increase achievement in the classroom through the use of multiple measures including local and state assessments and accountability targets.

Measuring and Reporting Results

Metric #	Metric	Baseline	Year 1 Outcome	Year 2 Outcome	Target for Year 3 Outcome	Current Difference from Baseline
1	3	become the baseline.	grade 3-8 that were assessed scored at	students assessed in grades 3-8 scored at or above	In 23-24, 61.5% of students assessed in grades 3-8 scored at or above grade level in	improve performance as

			arts on the Fastbridge aReading assessment. 58% of the students in grade 3-8 that were assessed scored at or above grade level in language	or above grade	0 0	Fastbridge Reading assessments.
 2	Broad Course of Study for all students including pupils with exceptional needs (local indicator)	access to a broad course of study that includes all subject areas defined in Ed	students had access to a broad course of study that includes all subject areas defined in Ed Code 51210 and 51220 as measured by master schedules and course	includes all subject	access to a broad course of study that includes all subject areas defined in Ed Code 51210 and 51220 as measured by master schedules and course	All students have access to a broad course of study that includes all subject areas defined in Ed Code 51210 and 51220 as measured by master schedules and course offerings.
3	Smarter Balanced ELA-average distance from standard	The 2019-20 CAASPP was not administered, local assessments were used in lieu of the CAASPP.	The 2020-21 CAASPP was not administered, local assessments were used in lieu of the CAASPP data will	On the 2022 Dashboard, school was 24 points below standard in English Language Arts.	On the 2023 Dashboard, school was 16.9 points below standard in English Language Arts.	The school will achieve an average distance from standard score of 19 points below standard or higher in ELA on the 2023 Dashboard.

4	Smarter Balanced Mathematics Assessment- average distance from standard	The 2019-20 CAASPP was not administered, local assessments were used in lieu of the CAASPP.	The 2020-21 CAASPP was not administered, local assessments were used in lieu of the CAASPP. 2021-22 CAASPP data will be reported in Year 2 Outcome.	Dashboard, school was 74.3 points	On the 2023 Dashboard, school was 71.5 points below standard in mathematics.	The school will achieve and average distance from standard of 69.3 points below standard or higher in mathematics on the 2023 Dashboard.
5	Fastbridge Math	2021 data will become the baseline.	level in mathematics on the Fastbridge aMath assessment. 40% of the students in grade 3-8 that were assessed scored at or above grade level in mathematics on the Fastbridge CBM Math Automaticity	students assessed in grades 3-8 scored at or above grade level in mathematics on the Fastbridge aMath assessment, and 50.5% of students assessed scored at or above grade	In 23-24, 47.9% of students assessed in grades 3-8 scored at or above grade level in mathematics on the Fastbridge aMath assessment, and 55.8% of students assessed scored at or above grade level on the Fastbridge AUTOmath assessment.	Maintain or improve performance as measured by Fastbridge Math assessments.

Goal Analysis

An analysis of how this goal was carried out in the previous year.

A description of any substantive differences in planned actions and actual implementation of these actions.

There were no substantive difference in planned actions and actual implementation of these actions.

An explanation of material differences between Budgeted Expenditures and Estimated Actual Expenditures and/or Planned Percentages of Improved Services and Estimated Actual Percentages of Improved Services.

There were unanticipated increases in expenditures related to Educational Support Services that were dictated by student need.

An explanation of how effective the specific actions were in making progress toward the goal.

The LEA did meet desired outcomes for all metrics except for metric 1 and 3. While the LEA did not meet the expected outcome for ELA on the Dashboard (metric 1) there was improvement from the baseline Dashboard data from 2022, therefore, the actions were effective in making progress toward the goal (a gain of 2.8 points in mathematics and 7.1 points in ELA).

A description of any changes made to the planned goal, metrics, desired outcomes, or actions for the coming year that resulted from reflections on prior practice.

The goal of the LEA moving forward will be to build upon the progress made in student achievement scores. Overall, the students are closing the learning loss that was the result of the pandemic. The LEA will aim to improve achievement scores for unduplicated pupils, students with exceptional needs, and chronically absent students as the achievement scores for these student groups have not increased at the rate of the whole student population of the LEA.

Goal

Goal #	Description
Goal 3	The school will enhance parent engagement and improve communication among home and school educational partners.

Measuring and Reporting Results

Metri	с#	Metric	Baseline	Year 1 Outcome	Year 2 Outcome	Target for Year 3 Outcome	Current Difference from Baseline
1		& promote parental participation in	according to the local indicator self-	according to the local indicator self-	according to the local indicator self-	according to the local indicator self-reflection tool.	Full Implementation and Sustainability according to the local indicator self-reflection tool.

	students and students with exceptional needs.				
2	Provide Parent	virtual parent enrichment	two virtual and one in-person parent enrichment opportunities on various relevant	three parent	

Goal Analysis

An analysis of how this goal was carried out in the previous year.

A description of any substantive differences in planned actions and actual implementation of these actions.

There were no substantive difference in planned actions and actual implementation of these actions.

An explanation of material differences between Budgeted Expenditures and Estimated Actual Expenditures and/or Planned Percentages of Improved Services and Estimated Actual Percentages of Improved Services.

All planned budgeted expenditures were relatively close to the actual expenditures.

An explanation of how effective the specific actions were in making progress toward the goal.

The actions were effective in meeting the desired outcomes listed for each of the metrics for this goal.

A description of any changes made to the planned goal, metrics, desired outcomes, or actions for the coming year that resulted from reflections on prior practice.

In the next LCAP cycle there will be an emphasis on collaborating with educational partners more to engage in discussion and collaboration to better meet the unique needs of identified student groups to support the continued improvement of students.

Goal

Goal #	Description
1(-02) /	The school will promote the complete education, both academically and socially by providing support systems to ensure that all students successfully access the curriculum.

Measuring and Reporting Results

Metric #	Metric	Baseline	Year 1 Outcome	Year 2 Outcome	Target for Year 3 Outcome	Current Difference from Baseline
1		No suspensions during the 2020-21 school year.	The school had a suspension rate of 1.01% in 2021-22.	The school had a suspension rate of 1.59% in 2022-23.	The school had a suspension rate of 1.0% in 2023-24.	0.5% or less
2	annually in the	Students in grade 5-8 participated in the annual survey.	Students in grade 6-8 participated in the annual survey.	All students in grades 5-8 were provided with an opportunity to participate in the GVRS feedback survey.	opportunity to	Students in grades 5-8 will participate in the annual survey.
3	chronic	In 2020-21 the chronic absenteeism rate was 2.24%	seriously impacted	In 2022-23 the chronic absenteeism rate was 30.9%	As of May 2023, the chronic absenteeism rate is 15.0%.	1.94% or lower
4		97.442% in May 2021.	Due to the COVID- 19 pandemic and public health quarantine guidelines, the attendance rate was significantly impacted. The attendance rate for	The attendance rate for 2022-23 was 93.37% (as of May 2023).	94.3% as of May 2024	more than 95%

2021-22 was 88%	
(as of May 2022).	

Goal Analysis

An analysis of how this goal was carried out in the previous year.

A description of any substantive differences in planned actions and actual implementation of these actions.

There were no substantive difference in planned actions and actual implementation of these actions.

An explanation of material differences between Budgeted Expenditures and Estimated Actual Expenditures and/or Planned Percentages of Improved Services and Estimated Actual Percentages of Improved Services.

The cost for food and cost increased the actual expenditures for the meal program offered at the LEA substantially. Another large factor in the difference in cost was that the school does not have an operational cost and would not be able to run a more cost-effective self-operational meal program unless our authorizing district was willing and able to remodel the school kitchen. In Sacramento there is only one school meal vendor available, and the cost was considerable to the school due to transporting meals from out of town every day. The reimbursement for meals covered the cost of the meals but did not cover most of the operational costs associated with the meal program. The expenditures for the ELO program were higher than anticipated mostly due to the need for additional staff to maintain program ratios as well as the addition of a position to oversee the program management. The costs for materials increased significantly over what was budgeted due to the increased student enrollment in the program. The Mindfulness Room budget underestimated the total personnel and materials cost for the management of the new program.

An explanation of how effective the specific actions were in making progress toward the goal.

While the LEA did not meet the expected outcome for attendance rates there was vast improvement in this area. The attendance rates continue to improve each year and look more like pre-pandemic attendance rates. In the same respect, chronic absenteeism rates, while still high, have decreased significantly. From 22-23 to 23-24 the chronic absenteeism rate was reduced by nearly half.

A description of any changes made to the planned goal, metrics, desired outcomes, or actions for the coming year that resulted from reflections on prior practice.

The LEA will continue to work towards improving attendance rates and chronic absenteeism rates annually. There will be a shift toward implementing early interventions with students categorized as being chronically absent. The LEA will continue it's work with behavioral

intervention and supports, but will monitor and adjust actions to better support the students. The LEA will focus on student groups that have not shown progress at the same rate as the "overall" student group, such as homeless students, socioeconomically disadvantaged students, and students with disabilities.

Goal

Goal #	Description
1(1()41:)	The school will have positive growth in math and language arts assessment scores for unduplicated pupils identified as socioeconomically disadvantaged.

Measuring and Reporting Results

	Metric#	Metric	Baseline	Year 1 Outcome	Year 2 Outcome	Target for Year 3 Outcome	Current Difference from Baseline
		(DFS) points for unduplicated pupils identified as socioeconomically disadvantaged by	CAASPP data will become baseline data (see Year 2	No CAASPP data is available for 20- 21. The 2022 CAASPP data will become baseline data.	On the 2022 Dashboard, students identified as socioeconomically disadvantaged scored 96.6 points below standard on the Mathematics SBAC assessment.	On the 2023 Dashboard, students identified as socioeconomically disadvantaged scored 81.4 points below standard on the Mathematics SBAC assessment.	On the 2023 Dashboard, students identified as socioeconomically disadvantaged will score at least 91.6 points below standard (or higher) on the mathematics SBAC assessment.
2		increase the number of unduplicated pupils identified as socioeconomically disadvantaged that score at or above grade level	socioeconomically disadvantaged performed at or above grade level on the aMath Fastbridge		students identified as socioeconomically disadvantaged in grades 3-8 were at or above grade level on the aMath assessment. This	In 23-24, 38.5% of students identified as socioeconomically disadvantaged in grades 3-8 were at or above grade level on the aMath assessment. This was a 2.5%	By 2023-24, 35% unduplicated pupils will perform at the College Pathways or Low Risk categories on 45% of unduplicated pupils identified as low income will perform at the

	and Low Risk categories) on the Fastbridge aMath assessment by 5% each year.			from the previous school year.	previous school year.	College Pathways or Low Risk categories on the Math aMath Fastbridge assessment.
3	socioeconomically disadvantaged that so score at or above di grade level (College Pathways or and Low Risk le categories) on the	tudents identified s s ocioeconomically	N/A	students identified as socioeconomically disadvantaged in	students identified as socioeconomically disadvantaged in grades 3-8 were at or above grade level on the aReading	In 23-24, 64% of students identified as socioeconomically disadvantaged in grades 3-8 were at or above grade level on the aReading assessment.
4	from standard (DFS) points for unduplicated pupils identified as socioeconomically disadvantaged by at least 5 points	Students identified is ocioeconomically lisadvantaged cored 32.5 points relow standard on the English anguage Arts SBAC assessment.	N/A	as socioeconomically disadvantaged scored 32.5 points below standard on	Students identified as socioeconomically disadvantaged scored 26.5 points below standard on the English Language Arts SBAC assessment.	On the 2023 Dashboard, students identified as socioeconomically disadvantaged will score 27.5 points below standard or higher on the English Language Arts SBAC assessment.

Goal Analysis

An analysis of how this goal was carried out in the previous year.

A description of any substantive differences in planned actions and actual implementation of these actions.

No further materials or support was needed for the newly adopted math curriculum.

An explanation of material differences between Budgeted Expenditures and Estimated Actual Expenditures and/or Planned Percentages of Improved Services and Estimated Actual Percentages of Improved Services.

All of the expenditures tied to this goal were for devices to support the implementation of programs to provide interventions for low income students with identified need. Title I funds were used to purchase the materials.

An explanation of how effective the specific actions were in making progress toward the goal.

The actions for interventions were somewhat effective in meeting the metrics of this goal. Identified students did not meet the desired outcomes for of the metrics for the goal utilizing local assessment data but met outcomes for state assessment metrics.

A description of any changes made to the planned goal, metrics, desired outcomes, or actions for the coming year that resulted from reflections on prior practice.

The goals and actions for the new LCAP will focus on improving identifying students in need of intensive academic interventions with an emphasis on all unduplicated pupils. Actions for professional development will focus on supporting students in the classroom with differentiation, unique needs of unduplicated pupils, and increasing academic rigor and depth of knowledge. There will also be actions to develop advisory committees to increase the educational partners voice around the needs of specific student groups and how to support these student at home and school. The process for identifying students in need of more intensive academic interventions will be developed to improve upon the efficiency and efficacy of intensive interventions with an emphasis on unduplicated pupils.

Instructions

For additional questions or technical assistance related to the completion of the Local Control and Accountability Plan (LCAP) template, please contact the local county office of education (COE), or the California Department of Education's (CDE's) Local Agency Systems Support Office, by phone at 916-319-0809 or by email at LCFF@cde.ca.gov.

Complete the prompts as instructed for each goal included in the 2023–24 LCAP. Duplicate the tables as needed. The 2023–24 LCAP Annual Update must be included with the 2024–25 LCAP.

Goals and Actions

Goal(s)

Description:

Copy and paste verbatim from the 2023-24 LCAP.

Measuring and Reporting Results

• Copy and paste verbatim from the 2023–24 LCAP.

Metric:

• Copy and paste verbatim from the 2023–24 LCAP.

Baseline:

• Copy and paste verbatim from the 2023–24 LCAP.

Year 1 Outcome:

• Copy and paste verbatim from the 2023–24 LCAP.

Year 2 Outcome:

• Copy and paste verbatim from the 2023–24 LCAP.

Year 3 Outcome:

• When completing the 2023–24 LCAP Annual Update, enter the most recent data available. Indicate the school year to which the data applies.

Desired Outcome:

Copy and paste verbatim from the 2023–24 LCAP.

Timeline for completing the "Measuring and Reporting Results" part of the Goal.

Metric	Baseline	Year 1 Outcome	Year 2 Outcome	Year 3 Outcome	Desired Outcome for Year 3 (2023–24)
verbatim from the	verbatim from the	verbatim from the	Copy and paste verbatim from the	completing the 2023–	Copy and paste verbatim from the 2023–24 LCAP.

Goal Analysis

Using actual annual measurable outcome data, including data from the Dashboard, analyze whether the planned actions were effective in achieving the goal. Respond to the prompts as instructed.

A description of any substantive differences in planned actions and actual implementation of these actions.

 Describe the overall implementation of the actions to achieve the articulated goal. Include a discussion of relevant challenges and successes experienced with the implementation process. This must include any instance where the LEA did not implement a planned action or implemented a planned action in a manner that differs substantively from how it was described in the adopted LCAP.

An explanation of material differences between Budgeted Expenditures and Estimated Actual Expenditures and/or Planned Percentages of Improved Services and Estimated Actual Percentages of Improved Services.

• Explain material differences between Budgeted Expenditures and Estimated Actual Expenditures and between the Planned Percentages of Improved Services and Estimated Actual Percentages of Improved Services, as applicable. Minor variances in expenditures or percentages do not need to be addressed, and a dollar-for-dollar accounting is not required.

An explanation of how effective or ineffective the specific actions were in making progress toward the goal during the three-year LCAP cycle.

- Describe the effectiveness or ineffectiveness of the specific actions in making progress toward the goal during the three-year LCAP cycle. "Effectiveness" means the degree to which the actions were successful in producing the desired result and "ineffectiveness" means that the actions did not produce any significant or desired result.
 - o In some cases, not all actions in a goal will be intended to improve performance on all of the metrics associated with the goal.

- When responding to this prompt, LEAs may assess the effectiveness of a single action or group of actions within the goal in
 the context of performance on a single metric or group of specific metrics within the goal that are applicable to the action(s).
 Grouping actions with metrics will allow for more robust analysis of whether the strategy the LEA is using to impact a specified
 set of metrics is working and increase transparency for educational partners. LEAs are encouraged to use such an approach
 when goals include multiple actions and metrics that are not closely associated.
- Beginning with the development of the 2024–25 LCAP, the LEA must change actions that have not proven effective over a three-year period.

A description of any changes made to the planned goal, metrics, desired outcomes, or actions for the coming year that resulted from reflections on prior practice.

- Describe any changes made to this goal, expected outcomes, metrics, or actions to achieve this goal as a result of this analysis and analysis of the data provided in the Dashboard or other local data, as applicable.
 - As noted above, beginning with the development of the 2024–25 LCAP, the LEA must change actions that have not proven
 effective over a three-year period. For actions that have been identified as ineffective, the LEA must identify the ineffective
 action and must include a description of the following:
 - The reasons for the ineffectiveness, and
 - How changes to the action will result in a new or strengthened approach.

Local Control and Accountability Plan

The instructions for completing the Local Control and Accountability Plan (LCAP) follow the template.

Local Educational Agency (LEA) Name	Contact Name and Title	Email and Phone
Kiolden Valley River		cbuckley@goldenvalleycharter.org 916-597-1478

Plan Summary 2024-25

General Information

A description of the LEA, its schools, and its students in grades transitional kindergarten–12, as applicable to the LEA.

Golden Valley is a vibrant learning community of forward thinkers, open and enthusiastically moving toward a better future for public charter schools. Students, staff, teachers, administrators, and families work together purposefully and respectfully, developing longlasting and productive relationships. Teams of like-minded individuals work with care to produce outcomes beneficial for our children now and in the future. Developmentally appropriate education is at the heart of all our decisions and drives our speech and action in every encounter. Mission: We nurture a passion for learning through head, heart, and hand experiences which prepare students to engage in a dynamic world. Vision: Expanding access for children and families to a community of public Waldorf Schools. Core Values: 1.) Curiosity- at Golden Valley Charter Schools we value and nurture curiosity and approach learning wholeheartedly with eagerness. We live with enthusiasm and are open to the wonders that each day holds. 2.) Reverence- The Golden Valley Charter Schools community honors and respects each other, ourselves, our environment, and all living things. Through our rituals and actions, we demonstrate care and courtesy and nurture both our physical and emotional wellbeing. As lifelong learners we give our best to all we do and compassionately build honest relationships and appreciation of diversity. 3.) Creating Community- At Golden Valley Charter Schools we invest in creating community. We see ourselves as part of the larger world, honor the value and diversity of each individual and invest in a community where we have compassion for and trust one another, are inclusive, build strong relationships, appreciate differences, seek strong relationships, appreciate differences, seek common ground, and resolve conflict peacefully. 4.) Joyful Service-At Golden Valley Charter Schools we freely participate, share, and contribute with enthusiasm. Teachers, students, staff, and volunteers willingly share our time, our talents, and our donations to serve our students and our community. 5.) Empathy- At Golden Valley Charter Schools we practice empathy and have compassion, care, and concern for one another's needs. We endeavor to be present for each other's thoughts and feelings and seek to understand their experience. With empathy we reflect on how our actions affect others and create spaces of safety and well-being. 6.) Commitment- The Golden Valley community is committed to Waldorf inspired learning and the gentle unfolding of learning. We are willing to make and meet commitments to one another and carry responsibility for our agreements and our stated policies bridging school and home. We are faithful to our relationships. We endeavor to act in integrity with our values and commitments, be accountable and take responsibility for our choices with grace. People can rely on us. Strategic Goals: 1.) Vibrant Learning Communities- We are a unified mosaic of diverse students, families, employees, and volunteers committed to fostering healthy learning opportunities for all. We build meaningful relationships sustaining our shared lifelong passion for learning and growth. 2.) Holistic Waldorf Education- We inspire and educate our students by providing an engaging Waldorf education that integrates the head, heart, and hands experiences. Our highly qualified educators deliver a comprehensive and integrated curriculum. Within a collaborative atmosphere main lessons and specialty classes are taught to our thriving community of learners. As early advocates of public Waldorf education, we continue to be leaders in the growing Waldorf charter school movement. 3.) Exemplary Sustainable Rhythms- Our school operates effectively, efficiently, and comfortably. Employees and volunteers conduct our educational and administrative responsibilities at a sustainable pace. Our daily and seasonal rhythms cultivate a positive learning experience. We demonstrate an exceptional ability to meet operational needs in service to our community. We prioritize our goals and objectives and measure our success. 4.) Accessible Harmonious Environments- Our learning environments include our classrooms, campuses, gardens, facilities, and surrounding natural spaces. Working together, we create a safe, sustainable, healthy, and vibrant atmosphere that promotes learning through all the senses. We are accessible to families in the Sacramento area who desire public Waldorf educational model. 5.) Responsible Fiscal Stewardship- We maintain a healthy and balanced budget. This enables our schools to achieve our short- and long-term educational and operational goals. The business team stays current on legal, political, and technological trends. We work together with Golden Valley Educational Foundation and the community for developing beneficial fundraisers. Golden Valley River School: Our school is a community of parents and teachers using a curriculum inspired by Waldorf

education that nourishes and inspires our students from transitional kindergarten through eighth grade. This type of education brings forth creative imagination, critical thinking, self-confidence, a sense of delight, and respect for nature and humanity while building a strong academic foundation. Within this framework, each teacher selects and presents the subject matter using a curriculum inspired by Waldorf Education or other best practices tailored to the learning needs of the children in their class and aligned with Common Core Content Standards. Golden Valley River School serves approximately 305 students in grades TK through 8. Our student population is: • English Learner- 2.95% • Low income- 32.1% • Homeless- 8.6% • Students with Disabilities- 11.1% • White- 69.90% • Hispanic- 21.31% • Black or African American- 1.31% • Asian- 1.64% • Filipino- 0.33% • Native Hawaiian or Other Pacific Islander- 0.33% • Multiple- 8.52% • Not Reported- 0.66%

Reflections: Annual Performance

A reflection on annual performance based on a review of the California School Dashboard (Dashboard) and local data.

English Language Arts (ELA) performance data from the California School Dashboard indicates significant disparities in achievement across different student groups (groups with 11 or more students). The "all" student group is performing 17 points below the standard. While this indicates a need for improvement, it doesn't provide detailed insights into specific areas of weakness or potential causes. Hispanic students are performing 21 points below the standard, which is slightly higher than the overall student group. This suggests that there may be specific challenges or factors impacting the ELA performance of Hispanic students that need to be addressed. Socioeconomically disadvantaged students are performing 27 points below the standard, indicating a significant achievement gap compared to their peers. This highlights the impact of socio-economic factors on academic performance and the need for targeted support and resources for these students. Students with disabilities are performing 66 points below the standard, indicating the most significant disparity among the student groups analyzed. This underscores the importance of providing appropriate accommodations, specialized instruction, and support services to meet the diverse needs of students with disabilities in ELA education. Overall, this data highlights the existence of achievement gaps across different student groups, with students with disabilities and socioeconomically disadvantaged students experiencing the greatest challenges. Addressing these disparities will require targeted interventions, resources, and support services tailored to the specific needs of each student group. Additionally, it emphasizes the importance of adopting inclusive and equitable practices to ensure all students have access to high-quality ELA education and opportunities for academic success. The mathematics performance data performance data from the California School Dashboard indicates significant disparities in achievement across different student groups (groups with 11 or more students). The "all" student group is performing 72 points below the standard in mathematics. This indicates a substantial gap between the expected proficiency level and the actual performance of the student population as a whole. Hispanic students are performing 80 points below the standard in mathematics, which is slightly higher than the overall student group. This suggests that Hispanic students may face specific challenges or barriers in mathematics education that need to be addressed. Socioeconomically disadvantaged students are performing 81 points below the standard, indicating a significant achievement gap compared to their peers. This highlights the impact of socio-economic factors on mathematical achievement and the need for targeted support and resources for these students. Students with disabilities are performing 151 points below the standard in mathematics, representing the largest disparity among the student groups analyzed. This indicates the substantial challenges that students with disabilities may face in mastering mathematical concepts and skills,

underscoring the importance of providing appropriate accommodations, specialized instruction, and support services. Overall, this data reveals significant disparities in mathematics achievement across different student groups, with students with disabilities and socioeconomically disadvantaged students experiencing the greatest challenges. Addressing these disparities will require targeted interventions, resources, and support services tailored to the specific needs of each student group. It also emphasizes the importance of adopting inclusive and equitable practices to ensure all students have access to high-quality mathematics education and opportunities for academic success.

Reflections: Technical Assistance

As applicable, a summary of the work underway as part of technical assistance.

Not applicable.

Comprehensive Support and Improvement

An LEA with a school or schools eligible for comprehensive support and improvement must respond to the following prompts.

Schools Identified

A list of the schools in the LEA that are eligible for comprehensive support and improvement.

Not applicable.

Support for Identified Schools

A description of how the LEA has or will support its eligible schools in developing comprehensive support and improvement plans.

Not applicable.

Monitoring and Evaluating Effectiveness

A description of how the LEA will monitor and evaluate the plan to support student and school improvement.



Engaging Educational Partners

A summary of the process used to engage educational partners in the development of the LCAP.

School districts and county offices of education must, at a minimum, consult with teachers, principals, administrators, other school personnel, local bargaining units, parents, and students in the development of the LCAP.

Charter schools must, at a minimum, consult with teachers, principals, administrators, other school personnel, parents, and students in the development of the LCAP.

An LEA receiving Equity Multiplier funds must also consult with educational partners at schools generating Equity Multiplier funds in the development of the LCAP, specifically, in the development of the required focus goal for each applicable school.

Educational Partner(s)	Process for Engagement
1. LCAP Committee	Weekly meetings during April and May to review state priorities, evaluate needs assessment data, and develop goals and actions.
2. Title 1 Families	Meeting in December to review data and set priorities and actions for student identified as Title I; Climate survey in February 2024; LCAP Feedback Survey April-May 2024.
3. Leadership Team	Weekly updates on LCAP goals and priorities for current school year as well as for the new LCAP.
4. Faculty & Staff	Climate survey in February 2023; staff meeting feedback on goals and actions being developed (April-May 2024); LCAP Feedback Survey in May 2024.
5. Board of Trustees	Mid-year update on LCAP in February 2024; LCAP Hearing May 22, 2024
6. Students	Climate survey in February 2024
7. Families of Students with Exceptional Needs	Climate survey in February 2024; LCAP Feedback Survey April-May 2024.
8. Golden Valley Parents & Families	Climate survey in February 2024; LCAP Feedback Survey April-May 2024.
Families of identified unduplicated pupils	Climate survey in February 2024; LCAP Feedback Survey April-May 2024.
10. San Juan Unified	Collaboration with FACE Department staff regarding attendance and chronic absenteeism improvement interventions and supports

A description of how the adopted LCAP was influenced by the feedback provided by educational partners.

The LCAP was influenced by educational partners in the following ways: 1. School Climate Survey: Based on the results of the survey from all educational partners on the school climate survey Goal 2 Action 2 and 3 were written into the LCAP to increase the social emotional wellbeing, decrease student behavior challenges, and improve overall school climate. 2. LCAP Feedback Survey: Base on

the results of the feedback survey the LEA icorporate actions in Goal 1 to improve the rigor of instruction, provide professional development (differentiation, working with neurodivergent students, building relationships and trust with families, etc.), and academic interventions and enrichment opportunities. 3. Educational Partner Collaboration: implementing family engagement opportunities to improve chronic absenteeism rates in Goal 3.

Goals and Actions

Goal

Goal #	Description	Type of Goal
IC-Oal T	Developmentally Appropriate Education: All students will be provided access to a comprehensive public Waldorf-inspired curriculum that is rigorous, relevant, and engaging.	Broad

State Priorities addressed by this goal.

1, 2, 4, 7, 8

An explanation of why the LEA has developed this goal.

In an effort to align with the LEA"s continuous improvement work the LEA in conjunction with educational partners in response to state and local Dashboard data areas, and are reflective of the shared interests across educational partner groups. The goal, metrics, and actions have been strategically groups together based on careful analysis of quantitative and qualitative data to identify underlying causes contributing to the Dashboard results. Analysis of data consisted of careful review of state and local data, educational partner voice, and research with a focus on increasing student outcomes, experiences, and access to opportunities. Performance will be measured using the multiple metrics under the Measuring and Reporting Results section of the goal. To achieve each goal, actions and expenditures will be implemented and updated on an annual basis and will reflect educational partner input and state and local data.

Measuring and Reporting Results

Metric	# Metric	Baseline	Year 1 Outcome	Year 2 Outcome	Target for Year 3 Outcome	Current Difference from Baseline
1	Assigned Teachers	85.2% of teachers are clear out of the 14.7 FTE teachers.			85% of teachers or higher will be clear out of the FTE teachers.	

	Assignment Monitoring Outcomes report)		
2	Access to Instructional Materials (Percentage of students with access to standards aligned instructional materials-SARC)	100% of students have access to standards aligned instructional materials.	100% of students have access to standards aligned instructional materials.
3		Full Implementation in all areas	Full Implementation in all areas
4	EL Access to CA Standards including ELD standards (Local Indicator Priority 2 Self-Reflection Tool)	Full Implementation	Full Implementation
5	Indicator: Distance	points below standard; socioeconomically	Each student group listed will score at or above the following distance from standard: All students 10 points below standard; socioeconomically disadvantaged students 20 points below standard; white students 13

		below standard; students with disabilities 65.6 points below standard	points below standard; hispanic students 16 below standard; students with disabilities 60 points below
6	Pupil Achievement on Statewide Assessments (Mathematics Academic Indicator: Distance from Standard (DFS))	All students 71.5 points below standard; socioeconomically disadvantaged students 81.4 points below standard; white students 68.2 points below standard; hispanic students 80.2 below standard; students with disabilities 150.8 points below standard.	Each student group listed will score at or above the following distance from standard: All students 65 points below standard; socioeconomically disadvantaged students 76 points below standard; white students 63 points below standard; hispanic students 75 below standard; students with disabilities 145 points below standard.
7	on Statewide Assessments (CAST Percent Met/Exceeded)	27.17% students met or exceeded standard for science.	30% students met or exceeded standard for science.
8	study including courses described under EC Sections	In 2022-23, all students had access to a broad course of study that included all subject areas.	All students will have access to a broad course of study that included all subject areas.

	Priority 7 Self- Reflection Tool)				
9	Outcomes (Fastbridge aReading percent	61.5% of students at or above grade level on the Fastbridge aReading assessment.	63% of stood or above of the stood of the st	grade ne e	
10	Outcomes (Fastbridge AUTOreading	55.8% of students at or above grade level on the Fastbridge AUTOreading assessment.	57% of sto or above of level on the Fastbridge AUTOreact assessme	grade ne e ding	
11	Outcomes (Fastbridge aMath	47.9% of students at or above grade level on the Fastbridge aMath assessment.	51% of str or above of level on the Fastbridge assessme	grade ne e aMath	
12	(Fastbridge CBM Math percent of students at or	55.8% of students at or above grade level on the Fastbridge CBM Math Automaticity assessment.	57% of stood or above of above of the stood	grade ne e CBM omaticity	

A report of the Total Estimated Actual Expenditures for last year's actions may be found in the Annual Update Table. A report of the Estimated Actual Percentages of Improved Services for last year's actions may be found in the Contributing Actions Annual Update Table.

Goal Analysis

An analysis of how this goal was carried out in the previous year.

A description of any substantive differences in planned actions and actual implementation of these actions.

[Intentionally Blank]

An explanation of material differences between Budgeted Expenditures and Estimated Actual Expenditures and/or Planned Percentages of Improved Services and Estimated Actual Percentages of Improved Services.

[Intentionally Blank]

An explanation of how effective the specific actions were in making progress toward the goal.

[Intentionally Blank]

A description of any changes made to the planned goal, metrics, desired outcomes, or actions for the coming year that resulted from reflections on prior practice.

[Intentionally Blank]

Actions

Action #	Title	Description	Total Funds	Contributing
Action #1	Math	Support teachers in creating classrooms with rich-academic language, engaging tasks, and targeted assessment. Strategies and materials to incorporate real-world problemsolving situations, and equitable access to learning for all students.		Yes
Action #2	English Language Arts	Support teachers in creating classrooms with rich academic language, engaging tasks, and targeted assessment in English Language Arts. Teachers will be supported to participate in meaningful professional	\$9,619.00	Yes

Action #	Title	Description	Total Funds	Contributing
		learning around increasing rigor and depth of knowledge with literacy-related lessons and activities as well as how to adjust instruction to ensure the instruction and content is meeting the needs of all students. This includes materials.		
Action #3	Intervention	Support implementation of tiered interventions using relevant data to target instruction and monitor literacy and math. Students that are identified and Title I and Unduplicated Pupils will be prioritized for receiving interventions; Staff to provide instructional and support services for all students; ensure that there are research-based materials and technology needed to perform interventions that meet the needs of all students.	\$116,600.00	Yes
Action #4	Academic Supports for EL Students		\$45,000.00	Yes

Action #	Title	Description	Total Funds	Contributing
		and strategies for integrated ELD instruction.		
Action #5	Title I Supports	Provide support to school focused on meeting the needs of Title I students focused on academic and social emotional learning.	\$0.00	Yes
Action #6	Enrichment Opportunities	Provide access to after school, intersession, and summer enrichment programs, prioritizing unduplicated pupils, to provide enriching academic, physical, visual and performing arts, and STEM related activities and opportunities that extend learning beyond the instructional day; professional learning opportunities for Eagle's Nest (ELO-P) staff; and ensure that students have the materials needed for all enrichment opportunities.		Yes
Action #7	Professional Development	Provide support and training to new and veteran teachers in a system of professional growth; trainings in Waldorf pedagogy; curriculum development and support.	\$30,000.00	Yes
Action #8	Specialty Classes	Students will receive instruction related to arts, music, world languages, physical education, etc. to support the education of the whole child; and materials to support instruction in specialty classes.		No

Action #	Title	Description	Total Funds	Contributing
ΔCTION #U	Central Office System Supports for Continuous Improvement	Support to school from central office staff to support continuous improvement principles and practices with educational partners with a focus on increasing and improving services and supports for targeted student groups. This includes staff, professional learning, and supplies.	\$405,956.00	No
Action #10	Supports and Services for Students with Exceptional Needs	Support for implementing inclusive practices for students with exceptional needs. This includes staff, professional development opportunities, and materials.	\$320,272.00	Yes
Action #11	Class Teachers	Appropriately assigned and credentialed class teachers to provide instruction in grades TK-8.	\$900,000.00	Yes
Action #12	Classroom Materials	All classroom materials will be provided for all students.	\$65,000.00	No

Goal

Goal #	Description	Type of Goal
Goal 2	Intentional Culture of Care: The school will promote the complete education, both academically and socially, to ensure the success and safety of all students.	Broad

State Priorities addressed by this goal.

1, 5, 6

An explanation of why the LEA has developed this goal.

In an effort to align with the LEA"s continuous improvement work the LEA in conjunction with educational partners in response to state and local Dashboard data areas, and are reflective of the shared interests across educational partner groups. The goal, metrics, and actions have been strategically groups together based on careful analysis of quantitative and qualitative data to identify underlying causes contributing to the Dashboard results. Analysis of data consisted of careful review of state and local data, educational partner voice, and research with a focus on increasing student outcomes, experiences, and access to opportunities. Performance will be measured using the multiple metrics under the Measuring and Reporting Results section of the goal. To achieve each goal, actions and expenditures will be implemented and updated on an annual basis and will reflect educational partner input and state and local data.

Measuring and Reporting Results

Metric #	Metric	Baseline	Year 1 Outcome	Year 2 Outcome	Target for Year 3 Outcome	Current Difference from Baseline
1	Safe, Clean & Functional School	Instances Where Facilities Do Not Meet The "Good Repair" Standard: 0			Instances Where Facilities Do Not Meet The "Good Repair" Standard: 0	
	School Attendance Rate (Local: Aeries-SIS)	94.3%			>95%	
	Middle School Dropout Rate (CALPADS)	0%			Maintain 0%	
4	('limata Survav	Overall School Climate: 4.27 (staff); 4.18 (parents); 3.64 (students)			Overall: 4.27(staff); 4.18(parents); 3.85(students)	

A report of the Total Estimated Actual Expenditures for last year's actions may be found in the Annual Update Table. A report of the Estimated Actual Percentages of Improved Services for last year's actions may be found in the Contributing Actions Annual Update Table.

Goal Analysis

An analysis of how this goal was carried out in the previous year.

A description of any substantive differences in planned actions and actual implementation of these actions.

[Intentionally Blank]

An explanation of material differences between Budgeted Expenditures and Estimated Actual Expenditures and/or Planned Percentages of Improved Services and Estimated Actual Percentages of Improved Services.

[Intentionally Blank]

An explanation of how effective the specific actions were in making progress toward the goal.

[Intentionally Blank]

A description of any changes made to the planned goal, metrics, desired outcomes, or actions for the coming year that resulted from reflections on prior practice.

[Intentionally Blank]

Actions

Action #	Title	Description	Total Funds	Contributing
Action #1	Facility	Students and staff will have a safe and clean school to support the instructional program.	\$323,263.00	No
Action #2	Renewal Room	Students will have access to a physical space and staff to help with social-emotional learning and behavioral supports.	\$62,500.00	No
Action #3	School Climate Improvement	Build and create culturally responsive, psychologically, socially, emotionally, and academically safe environments by providing professional development to support the school with student engagement, alternative	\$3,500.00	Yes

Action #	Title	Description	Total Funds	Contributing
		practices to suspensions (Restorative Practice, Positive Behavioral Interventions and Supports, and social-emotional learning).		
Action #4	Universal Meals	Students will have access to two meals each day at no cost each instructional day.	\$170,000.00	No

Goal

Goal #	Description	Type of Goal
(₇ 02) 3	Vibrant Learning Community: The school will build relationships to connect students and families with programs and resources to help foster healthy learning opportunities for all students.	Broad

State Priorities addressed by this goal.

3, 6, 7

An explanation of why the LEA has developed this goal.

In an effort to align with the LEA's continuous improvement work the LEA in conjunction with educational partners in response to state and local Dashboard data areas, and are reflective of the shared interests across educational partner groups. The goal, metrics, and actions have been strategically groups together based on careful analysis of quantitative and qualitative data to identify underlying causes contributing to the Dashboard results. Analysis of data consisted of careful review of state and local data, educational partner voice, and research with a focus on increasing student outcomes, experiences, and access to opportunities. Performance will be measured using the multiple metrics under the Measuring and Reporting Results section of the goal. To achieve each goal, actions and expenditures will be implemented and updated on an annual basis and will reflect educational partner input and state and local data.

Measuring and Reporting Results

Metric #	Metric	Baseline	Year 1 Outcome	Year 2 Outcome	Target for Year 3 Outcome	Current Difference from Baseline
	•	Full Implementation in all areas			Full Implementation in all areas	

	Self-Reflection Tool)				
2	Absenteeism Rate (CA School Dashboard)	All Students: 27.8% Socioeconomically Disadvantaged: 33.6% Students with Disabilities: 35.3% Hispanic: 34.8% White: 26.3% Two or More Races: 37.5%		10% or less for all student groups	
3	Pupil Suspension Rates (CA School Dashboard)	All Students: 1.9% Socioeconomically Disadvantaged: 3.5% Students with Disabilities: 5.7% Hispanic: 1.5% White: 2.3% Two or More Races: 0%		Maintain 1% or lower	
4	Pupil Expulsion Rates (DataQuest Expulsion Rate)	0%		Maintain 0%	

A report of the Total Estimated Actual Expenditures for last year's actions may be found in the Annual Update Table. A report of the Estimated Actual Percentages of Improved Services for last year's actions may be found in the Contributing Actions Annual Update Table.

Goal Analysis

An analysis of how this goal was carried out in the previous year.

A description of any substantive differences in planned actions and actual implementation of these actions.

[Intentionally Blank]

An explanation of material differences between Budgeted Expenditures and Estimated Actual Expenditures and/or Planned Percentages of Improved Services and Estimated Actual Percentages of Improved Services.

[Intentionally Blank]

An explanation of how effective the specific actions were in making progress toward the goal.

[Intentionally Blank]

A description of any changes made to the planned goal, metrics, desired outcomes, or actions for the coming year that resulted from reflections on prior practice.

[Intentionally Blank]

Actions

Action #	Title	Description	Total Funds	Contributing
Action #1	Accessible and Responsive Schools for Students with Exceptional Needs	Provide responsive programs, curriculum, and instruction to support the needs of students with exceptional needs.	\$87,860.00	No
Action #2	Accessible and Responsive Schools for Unduplicated Pupils	Provide responsive programs, curriculum, and instruction to support unduplicated pupils (students identified and socioeconomically disadvantaged, foster/homeless youth, and English Language Learners).	\$87,860.00	Yes
Action #3	Family and Community Engagement	Provide avenues where families are valued as active participants in building and fostering strong school and community relationships and connections. Provide information to families on how to support the efforts of the	\$21,290.00	Yes

Total Funds	Contributing
leadership	
,	ild capacity e leadership specific

Increased or Improved Services for Foster Youth, English Learners, and Low-Income Students for 2024-25

Total Projected LCFF Supplemental and/or Concentration Grants	Projected Additional 15 percent LCFF Concentration Grant
\$208,567.00	\$0.00

Required Percentage to Increase or Improve Services for the LCAP Year

Projected Percentage to Increase or Improve Services for the Coming School Year	LCFF Carryover — Percentage	LCFF Carryover — Dollar	Total Percentage to Increase or Improve Services for the Coming School Year
6.42%	0.00%	\$0.00	6.42%

The Budgeted Expenditures for Actions identified as Contributing may be found in the Contributing Actions Table.

Required Descriptions

LEA-wide and Schoolwide Actions

For each action being provided to an entire LEA or school, provide an explanation of (1) the unique identified need(s) of the unduplicated student group(s) for whom the action is principally directed, (2) how the action is designed to address the identified need(s) and why it is being provided on an LEA or schoolwide basis, and (3) the metric(s) used to measure the effectiveness of the action in improving outcomes for the unduplicated student group(s).

Goal and Action #(s)	How the Action(s) Address Need(s) and Why it is Provided on an LEA-wide or Schoolwide Basis	Metric(s) to Monitor Effectiveness
----------------------	---	------------------------------------

Action 4,Goal 1 Action 5,Goal 1 Action 6,Goal 1 Action 7,Goal 1 Action 9,Goal 1 Action 1 Action 1 Action	anduplicated pupil group with more than 11 students for GVRS. While the overall student group falls into the "yellow" category for ELA and Mathematics on the Dashboard, SED students are currently performing slightly lower than the overall group for both subject areas. The data shows a need to address these slight achievement gaps in ELA and mathematics for SED students.	but will also help to address the identified decificts for the overall student group as a result of the implementation of these actions.	Dashboard, and local assessment data.
Action	chronic absenteeism and suspension than the overall student group at the LEA.	Chronic absenteeism rates and suspension rates are high across all student groups at the LEA. However, the rates are decreasing at a slower rate than the overall student group. The LEA will be re-evaluating and implementing interventions shown to improve chronic absenteeism and suspension rates for	

t ii r	SED students but will also be used with the overall student group to continue improvement for all students as they require improvement in these areas as well.	
--------------	--	--

Limited Actions

For each action being solely provided to one or more unduplicated student group(s), provide an explanation of (1) the unique identified need(s) of the unduplicated student group(s) being served, (2) how the action is designed to address the identified need(s), and (3) how the effectiveness of the action in improving outcomes for the unduplicated student group(s) will be measured.

Goal and Action #(s)	Identified Need(s)	How the Action(s) are Designed to Address Need(s)	Metric(s) to Monitor Effectiveness
Goal 1 Action 4	The EL student group is below 11 students, but the LEA wants to monitor the progress of identified EL students to ensure academic achievement and success in the instructional program.	effective instructional strategies and	ELA and mathematics indicator on Dashboard, and local assessment data (Fastbridge)
Goal 3 Action 2	SED students are performing below the overall student group in academic areas, chronic absenteeism, and suspension.	•	Local indicator priority 3 self-reflection, chronic absenteeism and pupil suspension rates

For any limited action contributing to meeting the increased or improved services requirement that is associated with a Planned Percentage of Improved Services in the Contributing Summary Table rather than an expenditure of LCFF funds, describe the methodology that was used to determine the contribution of the action towards the proportional percentage, as applicable.

Not applicable

Additional Concentration Grant Funding

A description of the plan for how the additional concentration grant add-on funding identified above will be used to increase the number of staff providing direct services to students at schools that have a high concentration (above 55 percent) of foster youth, English learners, and low-income students, as applicable.

Not applicable

	Schools with a student concentration of 55 percent or less	Schools with a student concentration of greater than 55 percent
Staff-to-student ratio of classified staff providing direct services to students		N/A
Staff-to-student ratio of certificated staff providing direct services to students		N/A

2024-25 Total Planned Expenditures Table

LCAP Year	1. Projected LCFF Base Grant	2. Projected LCFF Supplemental and/or Concentration Grants	3. Projected Percentage to Increase or Improve Services for the Coming School Year (2 divided by 1)	Percentage from	Total Percentage to Increase or Improve Services for the Coming School Year (3 + Carryover %)
2024-25	\$3,247,019.00	\$208,567.00	6.42%	0.00%	6.42%

Totals	LCFF Funds	Other State Funds	Local Funds	Federal Funds	Total Funds	Total Personnel	Total Non- Personnel
Totals	\$2,692,929.00	\$288,634.00	\$0.00	\$35,016.00	\$3,016,579.00	\$1,781,605.00	\$1,234,974.00

Goal #	Action #	Action Title	Student Group(s)	Contributing to Increased or Improved Services?	Scope	Unduplicated Student Group(s)	Location	Time Span
1	1	Math	All	Yes	LEA-Wide	Low Income	All Schools	Ongoing
1	2	English Language Arts	AII	Yes	LEA-Wide	Low Income	All Schools	Ongoing
1	3	Intervention	All	Yes	LEA-Wide	Low Income	All Schools	Ongoing
1	4	Academic Supports for EL Students	EL	Yes	Limited	EL	All Schools	Ongoing
1	5	Title I Supports	All	Yes	LEA-Wide	Low Income, Homeless and Foster Youth, EL	All Schools	Ongoing
1	6	Enrichment Opportunities	All	Yes	LEA-Wide	Low Income, Homeless and Foster Youth, EL	All Schools	Ongoing

Goal #	Action #	Action Title	Student Group(s)	Contributing to Increased or Improved Services?	Scope	Unduplicated Student Group(s)	Location	Time Span
1	7	Professional Development	All	Yes	LEA-Wide	Low Income, Homeless and Foster Youth, EL	All Schools	Ongoing
1	8	Specialty Classes	All	No	LEA-Wide	Low Income, Homeless and Foster Youth, EL	All Schools	Ongoing
1	9	Central Office System Supports for Continuous Improvement	All	No	LEA-Wide	Low Income, Homeless and Foster Youth, EL	All Schools	Ongoing
1	10	Supports and Services for Students with Exceptional Needs	All	Yes	LEA-Wide	Low Income, Homeless and Foster Youth, EL	All Schools	Ongoing
1	11	Class Teachers	All	Yes	LEA-Wide	Low Income, Homeless and Foster Youth, EL	All Schools	Ongoing
1	12	Classroom Materials	All	No	LEA-Wide	Low Income, Homeless and Foster Youth, EL	All Schools	Ongoing
2	1	Facility	All	No	LEA-Wide	Low Income, Homeless and Foster Youth, EL	All Schools	Ongoing
2	2	Renewal Room	All	No	LEA-Wide	Low Income, Homeless and	All Schools	Ongoing

Goal #	Action #	Action Title	Student Group(s)	Contributing to Increased or Improved Services?	Scope	Unduplicated Student Group(s)	Location	Time Span
						Foster Youth, EL		
2	3	School Climate Improvement	All	Yes	LEA-Wide	Low Income, Homeless and Foster Youth, EL	All Schools	Ongoing
2	4	Universal Meals	All	No	LEA-Wide	Low Income	LEA Wide	Ongoing
3	1	Accessible and Responsive Schools for Students with Exceptional Needs	Students with Disabilities	No	LEA-Wide	Low Income, Homeless and Foster Youth, EL	All Schools	Ongoing
3	2	Accessible and Responsive Schools for Unduplicated Pupils	Unduplicated Pupils	Yes	Limited	Low Income	All Schools	Ongoing
3	3	Family and Community Engagement	All	Yes	LEA-Wide	Low Income	All Schools	Ongoing

Goal #	Action #				Other State Funds	Local Funds	Federal Funds	Total Funds	Planned Percentage of Improved Services
1	1	\$0.00	\$9,619.00	\$0.00	\$0.00	\$0.00	\$9,619.00	\$9,619.00	0.00%

Goal #	Action #	Total Personnel	Total Non- personnel	LCFF Funds	Other State Funds	Local Funds	Federal Funds	Total Funds	Planned Percentage of Improved Services
1	2	\$0.00	\$9,619.00	\$0.00	\$0.00	\$0.00	\$9,619.00	\$9,619.00	0.00%
1	3	\$100,000.00	\$16,600.00	\$80,000.00	\$26,981.00	\$0.00	\$9,619.00	\$116,600.00	0.00%
1	4	\$30,000.00	\$15,000.00	\$45,000.00	\$0.00	\$0.00	\$0.00	\$45,000.00	0.00%
1	5	\$0.00	\$0.00	\$0.00	\$0.00	\$0.00	\$0.00	\$0.00	0.00%
1	6	\$115,385.00	\$0.00	\$115,385.00	\$0.00	\$0.00	\$0.00	\$115,385.00	0.00%
1	7	\$0.00	\$30,000.00	\$23,841.00	\$0.00	\$0.00	\$6,159.00	\$30,000.00	0.00%
1	8	\$200,000.00	\$42,855.00	\$200,000.00	\$42,855.00	\$0.00	\$0.00	\$242,855.00	0.00%
1	9	\$0.00	\$405,956.00	\$405,956.00	\$0.00	\$0.00	\$0.00	\$405,956.00	0.00%
1	10	\$200,000.00	\$120,272.00	\$160,000.00	\$160,272.00	\$0.00	\$0.00	\$320,272.00	0.00%
1	11	\$900,000.00	\$0.00	\$841,474.00	\$58,526.00	\$0.00	\$0.00	\$900,000.00	0.00%
1	12	\$0.00	\$65,000.00	\$65,000.00	\$0.00	\$0.00	\$0.00	\$65,000.00	0.00%
2	1	\$0.00	\$323,263.00	\$323,263.00	\$0.00	\$0.00	\$0.00	\$323,263.00	0.00%
2	2	\$60,500.00	\$2,000.00	\$62,500.00	\$0.00	\$0.00	\$0.00	\$62,500.00	0.00%
2	3	\$0.00	\$3,500.00	\$3,500.00	\$0.00	\$0.00	\$0.00	\$3,500.00	0.00%
2	4	\$0.00	\$170,000.00	\$170,000.00	\$0.00	\$0.00	\$0.00	\$170,000.00	0.00%
3	1	\$87,860.00	\$0.00	\$87,860.00	\$0.00	\$0.00	\$0.00	\$87,860.00	0.00%
3	2	\$87,860.00	\$0.00	\$87,860.00	\$0.00	\$0.00	\$0.00	\$87,860.00	0.00%
3	3	\$0.00	\$21,290.00	\$21,290.00	\$0.00	\$0.00	\$0.00	\$21,290.00	0.00%

2024-25 Contributing Actions Table

1. Projected LCFF Base Grant	2. Projected LCFF Supplemental and/or Concentration Grants	3. Projected Percentage to Increase or Improve Services for the Coming School Year (2 divided by 1)	LCFF Carryover - Percentage (Percentage from Prior Year)	Total Percentage to Increase or Improve Services for the Coming School Year (3 + Carryover %)		5. Total Planned Percentage of Improved Services (%)	Planned Percentage to Increase or Improve Services for the Coming School Year (4 divided by 1 plus 5)
\$3,247,019.00	\$208,567.00	6.42%	0.00%	6.42%	\$2,692,929.00	0.00%	82.94%

Totals by Type	Total LCFF Funds
Total:	\$2,692,929.00
LEA-wide Total:	\$2,560,069.00
Limited Total:	\$132,860.00
Schoolwide Total:	\$0.00

Goal #	Action #		Contributing to Increased or Improved Services?	Scope	Unduplicated Student Group(s)	Location		Percentage of Improved Services (%)
1	1	Math	Yes	LEA-Wide	Low Income	All Schools	\$0.00	0.00%
1	2	English Language Arts	Yes	LEA-Wide	Low Income	All Schools	\$0.00	0.00%
1	3	Intervention	Yes	LEA-Wide	Low Income	All Schools	\$80,000.00	0.00%
1	4	Academic Supports for EL Students	Yes	Limited	EL	All Schools	\$45,000.00	0.00%

Goal #	Action #	Action Title	Contributing to Increased or Improved Services?	Scope	Unduplicated Student Group(s)	Location		Percentage of Improved Services (%)
1	5	Title I Supports	Yes	LEA-Wide	Low Income, Homeless and Foster Youth, EL	All Schools	\$0.00	0.00%
1	6	Enrichment Opportunities	Yes	LEA-Wide	Low Income, Homeless and Foster Youth, EL	All Schools	\$115,385.00	0.00%
1	7	Professional Development	Yes	LEA-Wide	Low Income, Homeless and Foster Youth, EL	All Schools	\$23,841.00	0.00%
1	10	Supports and Services for Students with Exceptional Needs	Yes	LEA-Wide	Low Income, Homeless and Foster Youth, EL	All Schools	\$160,000.00	0.00%
1	11	Class Teachers	Yes	LEA-Wide	Low Income, Homeless and Foster Youth, EL	All Schools	\$841,474.00	0.00%
2	3	School Climate Improvement	Yes	LEA-Wide	Low Income, Homeless and Foster Youth, EL	All Schools	\$3,500.00	0.00%
3	2	Accessible and Responsive Schools for	Yes	Limited	Low Income	All Schools	\$87,860.00	0.00%

Goal #	Action #	Action Title	Contributing to Increased or Improved Services?	Scope	Unduplicated Student Group(s)	Location	Contributing	Percentage of Improved Services (%)
		Unduplicated Pupils						
3	3	Family and Community Engagement	Yes	LEA-Wide	Low Income	All Schools	\$21,290.00	0.00%

2023-24 Annual Update Table

Totals	Last Year's Total Planned Expenditures (Total Funds)	Total Estimated Actual Expenditures (Total Funds)		
Totals	\$571,050.00	\$853,530.89		

Last Year's	Last Year's		Contributed to	Last Year's Total	Estimated Actual	
Goal #	Action #	Action Title	Increased or Improved	Planned Expenditures	Expenditures (Input	
Guai #	Action #		Services?	(Total Funds)	Total Funds)	
1	1	Summer Waldorf Training	No	\$2,000.00	\$720.25	
1	2	Waldorf certification	No	\$10,000.00	\$17,514.39	
1	3	Induction Program	No	\$8,200.00	\$8,484.73	
1	4	Mentorship	No	\$30,000.00	\$36,214.95	
2	1	Fastbridge	No	\$2,300.00	\$2,090.00	
2	2	Educational Support Services	Yes	\$250,000.00	\$334,473.00	
2	3	Analysis of assessments	No	\$0.00	\$0.00	
2	4	Professional Development	Yes	\$1,000.00	\$565.91	

Last Year's Goal #	Last Year's Action #	Action Title	Contributed to Increased or Improved Services?	Last Year's Total Planned Expenditures (Total Funds)	Estimated Actual Expenditures (Input Total Funds)
3	1	Parent Enrichment Opportunities	No	\$1,000.00	\$150.00
3	2	Aeries Communication/Parent Square	No	\$5,300.00	\$1,324.40
3	3	Parent Involvement	No	\$0.00	\$0.00
4	1	Renewal Room	No	\$30,000.00	\$62,478.00
4	2	Expanded learning opportunities program	No	\$150,000.00	\$195,212.00
4	3	Universal Meals	No	\$50,000.00	\$188,126.00
4	4	Student Survey	No	\$250.00	\$934.00
4	5	Attendance	No	\$0.00	\$0.00
4	6		No	\$0.00	\$0.00
4	7		No	\$0.00	\$0.00
4	8		No	\$0.00	\$0.00
5	1	Math curriculum	Yes	\$1,000.00	\$0.00
5	2	Targeted and Intensive Interventions	Yes	\$30,000.00	\$5,243.26

2023-24 Contributing Actions Annual Update Table

Totals	6. Estimated Actual LCFF Supplemental and/or Concentration Grants (Input Dollar Amount)	4. Total Planned Contributing Expenditures (LCFF Funds)	7. Total Estimated Actual Expenditures for Contributing Actions (LCFF Funds)	Difference Between Planned and Estimated Actual Expenditures for Contributing Actions (Subtract 7 from 4)	5. Total Planned Percentage of Improved Services (%)	8. Total Estimated Actual Percentage of Improved Services (%)	Difference Between Planned and Estimated Actual Percentage of Improved Services (Subtract 5 from 8)
Totals	\$196,965.00	\$252,000.00	\$335,038.91	(\$83,038.91)	9.24%	11.17%	1.93%

Last Year's Goal #	Last Year's Action #	Action Title	Contributed to Increased or Improved Services?		Expenditures for Contributing	Planned Percentage of Improved Services (%)	Estimated Actual Percentage of Improved Services (Input Percentage)
2	2	Educational Support Services	Yes	\$250,000.00	\$334,473.00	8.20%	10.98%
2	4	Professional Development	Yes	\$1,000.00	\$565.91	0.03%	0.02%
5	1	Math curriculum	Yes	\$1,000.00	\$0.00	0.03%	0.00%
5	2	Targeted and Intensive Interventions	Yes	\$0.00	\$0.00	0.98%	0.17%

2023-24 LCFF Carryover Table

# E	D. Estimated Actual LCFF Base Grant Input Dollar Amount)	6. Estimated Actual LCFF Supplemental and/or Concentration	(Input Percentage from Prior Year)	to Increase or Improve Services for the Current School Year (6 divided by 9 plus	Actual Expenditures for Contributing Actions	Actual Percentage of Improved	Actual Percentage of Increased	12. LCFF Carryover — Dollar Amount (Subtract 11	Carryover — Percentage (12 divided by 9)
9	3,047,100.00	\$196,965.00	0.00%	6.46%	\$335,038.91	11.17%	122 17%	*	0.00% - No Carryover

Local Control and Accountability Plan Instructions

Plan Summary

Engaging Educational Partners

Goals and Actions

Increased or Improved Services for Foster Youth, English Learners, and Low-Income Students

For additional questions or technical assistance related to the completion of the Local Control and Accountability Plan (LCAP) template, please contact the local county office of education (COE), or the California Department of Education's (CDE's) Local Agency Systems Support Office, by phone at 916-319-0809 or by email at LCFF@cde.ca.gov.

Introduction and Instructions

The Local Control Funding Formula (LCFF) requires local educational agencies (LEAs) to engage their local educational partners in an annual planning process to evaluate their progress within eight state priority areas encompassing all statutory metrics (COEs have 10 state priorities). LEAs document the results of this planning process in the LCAP using the template adopted by the State Board of Education.

The LCAP development process serves three distinct, but related functions:

- Comprehensive Strategic Planning: The process of developing and annually updating the LCAP supports comprehensive strategic planning, particularly to address and reduce disparities in opportunities and outcomes between student groups indicated by the California School Dashboard (California Education Code [EC] Section 52064[e][1]). Strategic planning that is comprehensive connects budgetary decisions to teaching and learning performance data. LEAs should continually evaluate the hard choices they make about the use of limited resources to meet student and community needs to ensure opportunities and outcomes are improved for all students.
- Meaningful Engagement of Educational Partners: The LCAP development process should result in an LCAP that reflects
 decisions made through meaningful engagement (EC Section 52064[e][1]). Local educational partners possess valuable
 perspectives and insights about an LEA's programs and services. Effective strategic planning will incorporate these perspectives
 and insights in order to identify potential goals and actions to be included in the LCAP.
- Accountability and Compliance: The LCAP serves an important accountability function because the nature of some LCAP
 template sections require LEAs to show that they have complied with various requirements specified in the LCFF statutes and
 regulations, most notably:
 - Demonstrating that LEAs are increasing or improving services for foster youth, English learners, including long-term English learners, and low-income students in proportion to the amount of additional funding those students generate under LCFF (EC Section 52064[b][4-6]).
 - Establishing goals, supported by actions and related expenditures, that address the statutory priority areas and statutory metrics (EC sections 52064[b][1] and [2]).
 - **NOTE:** As specified in *EC* Section 62064(b)(1), the LCAP must provide a description of the annual goals, for all pupils and each subgroup of pupils identified pursuant to *EC* Section 52052, to be achieved for each of the state priorities. Beginning in 2023–24, *EC* Section 52052 identifies long-term English learners as a separate and distinct pupil subgroup with a numerical significance at 15 students.
 - Annually reviewing and updating the LCAP to reflect progress toward the goals (EC Section 52064[b][7]).
 - Ensuring that all increases attributable to supplemental and concentration grant calculations, including concentration grant add-on funding and/or LCFF carryover, are reflected in the LCAP (*EC* sections 52064[b][6], [8], and [11]).

The LCAP template, like each LEA's final adopted LCAP, is a document, not a process. LEAs must use the template to memorialize the outcome of their LCAP development process, which must: (a) reflect comprehensive strategic planning, particularly to address and

reduce disparities in opportunities and outcomes between student groups indicated by the California School Dashboard (Dashboard), (b) through meaningful engagement with educational partners that (c) meets legal requirements, as reflected in the final adopted LCAP. The sections included within the LCAP template do not and cannot reflect the full development process, just as the LCAP template itself is not intended as a tool for engaging educational partners.

If a county superintendent of schools has jurisdiction over a single school district, the county board of education and the governing board of the school district may adopt and file for review and approval a single LCAP consistent with the requirements in *EC* sections 52060, 52062, 52066, 52068, and 52070. The LCAP must clearly articulate to which entity's budget (school district or county superintendent of schools) all budgeted and actual expenditures are aligned.

The revised LCAP template for the 2024–25, 2025–26, and 2026–27 school years reflects statutory changes made through Senate Bill 114 (Committee on Budget and Fiscal Review), Chapter 48, Statutes of 2023.

At its most basic, the adopted LCAP should attempt to distill not just what the LEA is doing for students in transitional kindergarten through grade twelve (TK–12), but also allow educational partners to understand why, and whether those strategies are leading to improved opportunities and outcomes for students. LEAs are strongly encouraged to use language and a level of detail in their adopted LCAPs intended to be meaningful and accessible for the LEA's diverse educational partners and the broader public.

In developing and finalizing the LCAP for adoption, LEAs are encouraged to keep the following overarching frame at the forefront of the strategic planning and educational partner engagement functions:

Given present performance across the state priorities and on indicators in the Dashboard, how is the LEA using its budgetary resources to respond to TK–12 student and community needs, and address any performance gaps, including by meeting its obligation to increase or improve services for foster youth, English learners, and low-income students?

LEAs are encouraged to focus on a set of metrics and actions which, based on research, experience, and input gathered from educational partners, the LEA believes will have the biggest impact on behalf of its TK–12 students.

These instructions address the requirements for each section of the LCAP, but may include information about effective practices when developing the LCAP and completing the LCAP document. Additionally, the beginning of each template section includes information emphasizing the purpose that section serves.

Plan Summary

Purpose

A well-developed Plan Summary section provides a meaningful context for the LCAP. This section provides information about an LEA's community as well as relevant information about student needs and performance. In order to present a meaningful context for the rest

of the LCAP, the content of this section should be clearly and meaningfully related to the content included throughout each subsequent section of the LCAP.

Requirements and Instructions

General Information

A description of the LEA, its schools, and its students in grades transitional kindergarten–12, as applicable to the LEA.

Briefly describe the LEA, its schools, and its students in grades TK-12, as applicable to the LEA.

- For example, information about an LEA in terms of geography, enrollment, employment, the number and size of specific schools, recent community challenges, and other such information the LEA may wish to include can enable a reader to more fully understand the LEA's LCAP.
- As part of this response, identify all schools within the LEA receiving Equity Multiplier funding.

Reflections: Annual Performance

A reflection on annual performance based on a review of the California School Dashboard (Dashboard) and local data.

Reflect on the LEA's annual performance on the Dashboard and local data. This may include both successes and challenges identified by the LEA during the development process.

LEAs are encouraged to highlight how they are addressing the identified needs of student groups, and/or schools within the LCAP as part of this response.

As part of this response, the LEA must identify the following, which will remain unchanged during the three-year LCAP cycle:

- Any school within the LEA that received the lowest performance level on one or more state indicators on the 2023 Dashboard;
- Any student group within the LEA that received the lowest performance level on one or more state indicators on the 2023
 Dashboard; and/or
- Any student group within a school within the LEA that received the lowest performance level on one or more state indicators on the 2023 Dashboard.

Reflections: Technical Assistance

As applicable, a summary of the work underway as part of technical assistance.

Annually identify the reason(s) the LEA is eligible for or has requested technical assistance consistent with *EC* sections 47607.3, 52071, 52072, or 52072.5, and provide a summary of the work underway as part of receiving technical assistance. The most common form of this technical assistance is frequently referred to as Differentiated Assistance, however this also includes LEAs that have requested technical assistance from their COE.

If the LEA is not eligible for or receiving technical assistance, the LEA may respond to this prompt as "Not Applicable."

Comprehensive Support and Improvement

An LEA with a school or schools identified for comprehensive support and improvement (CSI) under the Every Student Succeeds Act must respond to the following prompts:

Schools Identified

A list of the schools in the LEA that are eligible for comprehensive support and improvement.

Identify the schools within the LEA that have been identified for CSI.

Support for Identified Schools

A description of how the LEA has or will support its eligible schools in developing comprehensive support and improvement plans.

Describe how the LEA has or will support the identified schools in developing CSI plans that included a school-level needs
assessment, evidence-based interventions, and the identification of any resource inequities to be addressed through the
implementation of the CSI plan.

Monitoring and Evaluating Effectiveness

A description of how the LEA will monitor and evaluate the plan to support student and school improvement.

 Describe how the LEA will monitor and evaluate the implementation and effectiveness of the CSI plan to support student and school improvement.

Engaging Educational Partners

Purpose

Significant and purposeful engagement of parents, students, educators, and other educational partners, including those representing the student groups identified by LCFF, is critical to the development of the LCAP and the budget process. Consistent with statute, such engagement should support comprehensive strategic planning, particularly to address and reduce disparities in opportunities and

outcomes between student groups indicated by the Dashboard, accountability, and improvement across the state priorities and locally identified priorities (*EC* Section 52064[e][1]). Engagement of educational partners is an ongoing, annual process.

This section is designed to reflect how the engagement of educational partners influenced the decisions reflected in the adopted LCAP. The goal is to allow educational partners that participated in the LCAP development process and the broader public to understand how the LEA engaged educational partners and the impact of that engagement. LEAs are encouraged to keep this goal in the forefront when completing this section.

Requirements

School districts and COEs: *EC* sections <u>52060(g) (California Legislative Information)</u> and <u>52066(g) (California Legislative Information)</u> specify the educational partners that must be consulted when developing the LCAP:

- Teachers,
- · Principals,
- Administrators,
- Other school personnel,
- Local bargaining units of the LEA,
- Parents, and
- Students

A school district or COE receiving Equity Multiplier funds must also consult with educational partners at schools generating Equity Multiplier funds in the development of the LCAP, specifically, in the development of the required focus goal for each applicable school.

Before adopting the LCAP, school districts and COEs must share it with the applicable committees, as identified below under Requirements and Instructions. The superintendent is required by statute to respond in writing to the comments received from these committees. School districts and COEs must also consult with the special education local plan area administrator(s) when developing the LCAP.

Charter schools: *EC* Section <u>47606.5(d) (California Legislative Information)</u> requires that the following educational partners be consulted with when developing the LCAP:

- Teachers,
- Principals,
- Administrators,
- Other school personnel,

- · Parents, and
- Students

A charter school receiving Equity Multiplier funds must also consult with educational partners at the school generating Equity Multiplier funds in the development of the LCAP, specifically, in the development of the required focus goal for the school.

The LCAP should also be shared with, and LEAs should request input from, schoolsite-level advisory groups, as applicable (e.g., schoolsite councils, English Learner Advisory Councils, student advisory groups, etc.), to facilitate alignment between schoolsite and district-level goals. Information and resources that support effective engagement, define student consultation, and provide the requirements for advisory group composition, can be found under Resources on the CDE's LCAP webpage.

Before the governing board/body of an LEA considers the adoption of the LCAP, the LEA must meet the following legal requirements:

- For school districts, see <u>Education Code Section 52062 (California Legislative Information)</u>;
 - Note: Charter schools using the LCAP as the School Plan for Student Achievement must meet the requirements of EC Section 52062(a).
- For COEs, see <u>Education Code Section 52068 (California Legislative Information)</u>; and
- For charter schools, see <u>Education Code Section 47606.5 (California Legislative Information)</u>.
- NOTE: As a reminder, the superintendent of a school district or COE must respond, in writing, to comments received by the
 applicable committees identified in the Education Code sections listed above. This includes the parent advisory committee and
 may include the English learner parent advisory committee and, as of July 1, 2024, the student advisory committee, as
 applicable.

Instructions

Respond to the prompts as follows:

A summary of the process used to engage educational partners in the development of the LCAP.

School districts and county offices of education must, at a minimum, consult with teachers, principals, administrators, other school personnel, local bargaining units, parents, and students in the development of the LCAP.

Charter schools must, at a minimum, consult with teachers, principals, administrators, other school personnel, parents, and students in the development of the LCAP.

An LEA receiving Equity Multiplier funds must also consult with educational partners at schools generating Equity Multiplier funds in the development of the LCAP, specifically, in the development of the required focus goal for each applicable school.

Complete the table as follows:

Educational Partners

Identify the applicable educational partner(s) or group(s) that were engaged in the development of the LCAP.

Process for Engagement

Describe the engagement process used by the LEA to involve the identified educational partner(s) in the development of the LCAP. At a minimum, the LEA must describe how it met its obligation to consult with all statutorily required educational partners, as applicable to the type of LEA.

- A sufficient response to this prompt must include general information about the timeline of the process and meetings or other
 engagement strategies with educational partners. A response may also include information about an LEA's philosophical
 approach to engaging its educational partners.
- An LEA receiving Equity Multiplier funds must also include a summary of how it consulted with educational partners at schools
 generating Equity Multiplier funds in the development of the LCAP, specifically, in the development of the required focus goal for
 each applicable school.

A description of how the adopted LCAP was influenced by the feedback provided by educational partners.

Describe any goals, metrics, actions, or budgeted expenditures in the LCAP that were influenced by or developed in response to the educational partner feedback.

- A sufficient response to this prompt will provide educational partners and the public with clear, specific information about how the
 engagement process influenced the development of the LCAP. This may include a description of how the LEA prioritized
 requests of educational partners within the context of the budgetary resources available or otherwise prioritized areas of focus
 within the LCAP.
- An LEA receiving Equity Multiplier funds must include a description of how the consultation with educational partners at schools generating Equity Multiplier funds influenced the development of the adopted LCAP.
- For the purposes of this prompt, this may also include, but is not necessarily limited to:

- Inclusion of a goal or decision to pursue a Focus Goal (as described below)
- Inclusion of metrics other than the statutorily required metrics
- Determination of the target outcome on one or more metrics
- Inclusion of performance by one or more student groups in the Measuring and Reporting Results subsection
- Inclusion of action(s) or a group of actions
- Elimination of action(s) or group of actions
- · Changes to the level of proposed expenditures for one or more actions
- Inclusion of action(s) as contributing to increased or improved services for unduplicated students
- Analysis of effectiveness of the specific actions to achieve the goal
- Analysis of material differences in expenditures
- Analysis of changes made to a goal for the ensuing LCAP year based on the annual update process
- Analysis of challenges or successes in the implementation of actions

Goals and Actions

Purpose

Well-developed goals will clearly communicate to educational partners what the LEA plans to accomplish, what the LEA plans to do in order to accomplish the goal, and how the LEA will know when it has accomplished the goal. A goal statement, associated metrics and expected outcomes, and the actions included in the goal must be in alignment. The explanation for why the LEA included a goal is an opportunity for LEAs to clearly communicate to educational partners and the public why, among the various strengths and areas for improvement highlighted by performance data and strategies and actions that could be pursued, the LEA decided to pursue this goal, and the related metrics, expected outcomes, actions, and expenditures.

A well-developed goal can be focused on the performance relative to a metric or metrics for all students, a specific student group(s), narrowing performance gaps, or implementing programs or strategies expected to impact outcomes. LEAs should assess the performance of their student groups when developing goals and the related actions to achieve such goals.

Requirements and Instructions

LEAs should prioritize the goals, specific actions, and related expenditures included within the LCAP within one or more state priorities. LEAs must consider performance on the state and local indicators, including their locally collected and reported data for the local indicators that are included in the Dashboard, in determining whether and how to prioritize its goals within the LCAP. As previously stated, strategic planning that is comprehensive connects budgetary decisions to teaching and learning performance data. LEAs should continually evaluate the hard choices they make about the use of limited resources to meet student and community needs to

ensure opportunities and outcomes are improved for all students, and to address and reduce disparities in opportunities and outcomes between student groups indicated by the Dashboard.

In order to support prioritization of goals, the LCAP template provides LEAs with the option of developing three different kinds of goals:

- Focus Goal: A Focus Goal is relatively more concentrated in scope and may focus on a fewer number of metrics to measure
 improvement. A Focus Goal statement will be time bound and make clear how the goal is to be measured.
 - All Equity Multiplier goals must be developed as focus goals. For additional information, see Required Focus Goal(s) for LEAs Receiving Equity Multiplier Funding below.
- Broad Goal: A Broad Goal is relatively less concentrated in its scope and may focus on improving performance across a wide range of metrics.
- Maintenance of Progress Goal: A Maintenance of Progress Goal includes actions that may be ongoing without significant changes and allows an LEA to track performance on any metrics not addressed in the other goals of the LCAP.

Requirement to Address the LCFF State Priorities

At a minimum, the LCAP must address all LCFF priorities and associated metrics articulated in *EC* sections 52060(d) and 52066(d), as applicable to the LEA. The <u>LCFF State Priorities Summary</u> provides a summary of *EC* sections 52060(d) and 52066(d) to aid in the development of the LCAP.

Respond to the following prompts, as applicable:

Focus Goal(s)

Description

The description provided for a Focus Goal must be specific, measurable, and time bound.

- An LEA develops a Focus Goal to address areas of need that may require or benefit from a more specific and data intensive approach.
- The Focus Goal can explicitly reference the metric(s) by which achievement of the goal will be measured and the time frame
 according to which the LEA expects to achieve the goal.

Type of Goal

Identify the type of goal being implemented as a Focus Goal.

State Priorities addressed by this goal.

Identify each of the state priorities that this goal is intended to address.

An explanation of why the LEA has developed this goal.

Explain why the LEA has chosen to prioritize this goal.

- An explanation must be based on Dashboard data or other locally collected data.
- LEAs must describe how the LEA identified this goal for focused attention, including relevant consultation with educational partners.
- LEAs are encouraged to promote transparency and understanding around the decision to pursue a focus goal.

Required Focus Goal(s) for LEAs Receiving Equity Multiplier Funding

Description

LEAs receiving Equity Multiplier funding must include one or more focus goals for each school generating Equity Multiplier funding. In addition to addressing the focus goal requirements described above, LEAs must adhere to the following requirements.

Focus goals for Equity Multiplier schoolsites must address the following:

- (A) All student groups that have the lowest performance level on one or more state indicators on the Dashboard, and
- (B) Any underlying issues in the credentialing, subject matter preparation, and retention of the school's educators, if applicable.
- Focus Goals for each and every Equity Multiplier schoolsite must identify specific metrics for each identified student group, as applicable.
- An LEA may create a single goal for multiple Equity Multiplier schoolsites if those schoolsites have the same student group(s)
 performing at the lowest performance level on one or more state indicators on the Dashboard or, experience similar issues in the
 credentialing, subject matter preparation, and retention of the school's educators.
 - When creating a single goal for multiple Equity Multiplier schoolsites, the goal must identify the student groups and the
 performance levels on the Dashboard that the Focus Goal is addressing; or,

 The common issues the schoolsites are experiencing in credentialing, subject matter preparation, and retention of the school's educators, if applicable.

Type of Goal

Identify the type of goal being implemented as an Equity Multiplier Focus Goal.

State Priorities addressed by this goal.

Identify each of the state priorities that this goal is intended to address.

An explanation of why the LEA has developed this goal.

Explain why the LEA has chosen to prioritize this goal.

- An explanation must be based on Dashboard data or other locally collected data.
- LEAs must describe how the LEA identified this goal for focused attention, including relevant consultation with educational partners.
- LEAs are encouraged to promote transparency and understanding around the decision to pursue a focus goal.
- In addition to this information, the LEA must also identify:
 - The school or schools to which the goal applies

LEAs are encouraged to approach an Equity Multiplier goal from a wholistic standpoint, considering how the goal might maximize student outcomes through the use of LCFF and other funding in addition to Equity Multiplier funds.

- Equity Multiplier funds must be used to supplement, not supplant, funding provided to Equity Multiplier schoolsites for purposes of the LCFF, the Expanded Learning Opportunities Program (ELO-P), the Literacy Coaches and Reading Specialists (LCRS) Grant Program, and/or the California Community Schools Partnership Program (CCSPP).
- This means that Equity Multiplier funds must not be used to replace funding that an Equity Multiplier schoolsite would
 otherwise receive to implement LEA-wide actions identified in the LCAP or that an Equity Multiplier schoolsite would
 otherwise receive to implement provisions of the ELO-P, the LCRS, and/or the CCSPP.

Note: *EC* Section <u>42238.024(b)(1) (California Legislative Information)</u> requires that Equity Multiplier funds be used for the provision of evidence-based services and supports for students. Evidence-based services and supports are based on objective evidence that has

informed the design of the service or support and/or guides the modification of those services and supports. Evidence-based supports and strategies are most commonly based on educational research and/or metrics of LEA, school, and/or student performance.

Broad Goal

Description

Describe what the LEA plans to achieve through the actions included in the goal.

- The description of a broad goal will be clearly aligned with the expected measurable outcomes included for the goal.
- The goal description organizes the actions and expected outcomes in a cohesive and consistent manner.
- A goal description is specific enough to be measurable in either quantitative or qualitative terms. A broad goal is not as specific
 as a focus goal. While it is specific enough to be measurable, there are many different metrics for measuring progress toward
 the goal.

Type of Goal

Identify the type of goal being implemented as a Broad Goal.

State Priorities addressed by this goal.

Identify each of the state priorities that this goal is intended to address.

An explanation of why the LEA has developed this goal.

Explain why the LEA developed this goal and how the actions and metrics grouped together will help achieve the goal.

Maintenance of Progress Goal

Description

Describe how the LEA intends to maintain the progress made in the LCFF State Priorities not addressed by the other goals in the LCAP.

Use this type of goal to address the state priorities and applicable metrics not addressed within the other goals in the LCAP.

The state priorities and metrics to be addressed in this section are those for which the LEA, in consultation with educational
partners, has determined to maintain actions and monitor progress while focusing implementation efforts on the actions covered
by other goals in the LCAP.

Type of Goal

Identify the type of goal being implemented as a Maintenance of Progress Goal.

State Priorities addressed by this goal.

Identify each of the state priorities that this goal is intended to address.

An explanation of why the LEA has developed this goal.

Explain how the actions will sustain the progress exemplified by the related metrics.

Measuring and Reporting Results:

For each LCAP year, identify the metric(s) that the LEA will use to track progress toward the expected outcomes.

- LEAs must identify metrics for specific student groups, as appropriate, including expected outcomes that address and reduce disparities in outcomes between student groups.
- The metrics may be quantitative or qualitative; but at minimum, an LEA's LCAP must include goals that are measured using all
 of the applicable metrics for the related state priorities, in each LCAP year, as applicable to the type of LEA.
- To the extent a state priority does not specify one or more metrics (e.g., implementation of state academic content and performance standards), the LEA must identify a metric to use within the LCAP. For these state priorities, LEAs are encouraged to use metrics based on or reported through the relevant local indicator self-reflection tools within the Dashboard.
- Required metrics for LEA-wide actions: For each action identified as 1) contributing towards the requirement to increase or
 improve services for foster youth, English learners, including long-term English learners, and low-income students and 2) being
 provided on an LEA-wide basis, the LEA must identify one or more metrics to monitor the effectiveness of the action and its
 budgeted expenditures.
 - These required metrics may be identified within the action description or the first prompt in the increased or improved services section, however the description must clearly identify the metric(s) being used to monitor the effectiveness of the action and the action(s) that the metric(s) apply to.

- Required metrics for Equity Multiplier goals: For each Equity Multiplier goal, the LEA must identify:
 - The specific metrics for each identified student group at each specific schoolsite, as applicable, to measure the progress toward the goal, and/or
 - The specific metrics used to measure progress in meeting the goal related to credentialing, subject matter preparation, or educator retention at each specific schoolsite.

Complete the table as follows:

Metric#

Enter the metric number.

Metric

• Identify the standard of measure being used to determine progress towards the goal and/or to measure the effectiveness of one or more actions associated with the goal.

Baseline

- Enter the baseline when completing the LCAP for 2024–25.
 - Use the most recent data associated with the metric available at the time of adoption of the LCAP for the first year of the three-year plan. LEAs may use data as reported on the 2023 Dashboard for the baseline of a metric only if that data represents the most recent available data (e.g., high school graduation rate).
 - Using the most recent data available may involve reviewing data the LEA is preparing for submission to the California Longitudinal Pupil Achievement Data System (CALPADS) or data that the LEA has recently submitted to CALPADS.
 - Indicate the school year to which the baseline data applies.
 - The baseline data must remain unchanged throughout the three-year LCAP.
 - This requirement is not intended to prevent LEAs from revising the baseline data if it is necessary to do so. For example, if an LEA identifies that its data collection practices for a particular metric are leading to inaccurate data and revises its practice to obtain accurate data, it would also be appropriate for the LEA to revise the baseline data to align with the more accurate data process and report its results using the accurate data.

- If an LEA chooses to revise its baseline data, then, at a minimum, it must clearly identify the change as part of its response to the description of changes prompt in the Goal Analysis for the goal. LEAs are also strongly encouraged to involve their educational partners in the decision of whether or not to revise a baseline and to communicate the proposed change to their educational partners.
- Note for Charter Schools: Charter schools developing a one- or two-year LCAP may identify a new baseline each year, as applicable.

Year 1 Outcome

- When completing the LCAP for 2025–26, enter the most recent data available. Indicate the school year to which the data applies.
 - Note for Charter Schools: Charter schools developing a one-year LCAP may provide the Year 1 Outcome when completing the LCAP for both 2025–26 and 2026–27 or may provide the Year 1 Outcome for 2025–26 and provide the Year 2 Outcome for 2026–27.

Year 2 Outcome

- When completing the LCAP for 2026–27, enter the most recent data available. Indicate the school year to which the data applies.
 - Note for Charter Schools: Charter schools developing a one-year LCAP may identify the Year 2 Outcome as not applicable when completing the LCAP for 2026–27 or may provide the Year 2 Outcome for 2026–27.

Target for Year 3 Outcome

- When completing the first year of the LCAP, enter the target outcome for the relevant metric the LEA expects to achieve by the end of the three-year LCAP cycle.
 - Note for Charter Schools: Charter schools developing a one- or two-year LCAP may identify a Target for Year 1 or Target for Year 2, as applicable.

Current Difference from Baseline

• When completing the LCAP for 2025–26 and 2026–27, enter the current difference between the baseline and the yearly outcome, as applicable.

 Note for Charter Schools: Charter schools developing a one- or two-year LCAP will identify the current difference between the baseline and the yearly outcome for Year 1 and/or the current difference between the baseline and the yearly outcome for Year 2, as applicable.

Timeline for school districts and COEs for completing the "Measuring and Reporting Results" part of the Goal.

Metric	Baseline	Year 1 Outcome	Year 2 Outcome	Target for Year 3 Outcome	Current Difference from Baseline
Enter information in this box when completing the LCAP for 2024–25 or when adding a new metric.	Enter information in this box when completing the LCAP for 2024–25 or when adding a new metric.	Enter information in this box when completing the LCAP for 2025–26 . Leave blank until then.	Enter information in this box when completing the LCAP for 2026–27 . Leave blank until then.	Enter information in this box when completing the LCAP for 2024–25 or when adding a new metric.	Enter information in this box when completing the LCAP for 2025–26 and 2026–27. Leave blank until then.

Goal Analysis:

Enter the LCAP Year.

Using actual annual measurable outcome data, including data from the Dashboard, analyze whether the planned actions were effective towards achieving the goal. "Effective" means the degree to which the planned actions were successful in producing the target result. Respond to the prompts as instructed.

Note: When completing the 2024–25 LCAP, use the 2023–24 Local Control and Accountability Plan Annual Update template to complete the Goal Analysis and identify the Goal Analysis prompts in the 2024–25 LCAP as "Not Applicable."

A description of overall implementation, including any substantive differences in planned actions and actual implementation of these actions, and any relevant challenges and successes experienced with implementation.

- Describe the overall implementation of the actions to achieve the articulated goal, including relevant challenges and successes experienced with implementation.
 - Include a discussion of relevant challenges and successes experienced with the implementation process.
 - This discussion must include any instance where the LEA did not implement a planned action or implemented a planned action in a manner that differs substantively from how it was described in the adopted LCAP.

An explanation of material differences between Budgeted Expenditures and Estimated Actual Expenditures and/or Planned Percentages of Improved Services and Estimated Actual Percentages of Improved Services.

• Explain material differences between Budgeted Expenditures and Estimated Actual Expenditures and between the Planned Percentages of Improved Services and Estimated Actual Percentages of Improved Services, as applicable. Minor variances in expenditures or percentages do not need to be addressed, and a dollar-for-dollar accounting is not required.

A description of the effectiveness or ineffectiveness of the specific actions to date in making progress toward the goal.

- Describe the effectiveness or ineffectiveness of the specific actions to date in making progress toward the goal. "Effectiveness"
 means the degree to which the actions were successful in producing the target result and "ineffectiveness" means that the
 actions did not produce any significant or targeted result.
 - In some cases, not all actions in a goal will be intended to improve performance on all of the metrics associated with the goal.
 - When responding to this prompt, LEAs may assess the effectiveness of a single action or group of actions within the goal in the context of performance on a single metric or group of specific metrics within the goal that are applicable to the action(s). Grouping actions with metrics will allow for more robust analysis of whether the strategy the LEA is using to impact a specified set of metrics is working and increase transparency for educational partners. LEAs are encouraged to use such an approach when goals include multiple actions and metrics that are not closely associated.
 - Beginning with the development of the 2024–25 LCAP, the LEA must change actions that have not proven effective over a three-year period.

A description of any changes made to the planned goal, metrics, target outcomes, or actions for the coming year that resulted from reflections on prior practice.

- Describe any changes made to this goal, expected outcomes, metrics, or actions to achieve this goal as a result of this analysis
 and analysis of the data provided in the Dashboard or other local data, as applicable.
 - As noted above, beginning with the development of the 2024–25 LCAP, the LEA must change actions that have not
 proven effective over a three-year period. For actions that have been identified as ineffective, the LEA must identify the
 ineffective action and must include a description of the following:
 - The reasons for the ineffectiveness, and
 - How changes to the action will result in a new or strengthened approach.

Actions:

Complete the table as follows. Add additional rows as necessary.

Action #

Enter the action number.

Title

Provide a short title for the action. This title will also appear in the action tables.

Description

- Provide a brief description of the action.
 - For actions that contribute to meeting the increased or improved services requirement, the LEA may include an
 explanation of how each action is principally directed towards and effective in meeting the LEA's goals for unduplicated
 students, as described in the instructions for the Increased or Improved Services for Foster Youth, English Learners, and
 Low-Income Students section.
 - As previously noted, for each action identified as 1) contributing towards the requirement to increase or improve services
 for foster youth, English learners, including long-term English learners, and low-income students and 2) being provided on
 an LEA-wide basis, the LEA must identify one or more metrics to monitor the effectiveness of the action and its budgeted
 expenditures.
 - These required metrics may be identified within the action description or the first prompt in the increased or improved services section; however, the description must clearly identify the metric(s) being used to monitor the effectiveness of the action and the action(s) that the metric(s) apply to.

Total Funds

• Enter the total amount of expenditures associated with this action. Budgeted expenditures from specific fund sources will be provided in the action tables.

Contributing

- Indicate whether the action contributes to meeting the increased or improved services requirement as described in the Increased
 or Improved Services section using a "Y" for Yes or an "N" for No.
 - Note: for each such contributing action, the LEA will need to provide additional information in the Increased or Improved Services section to address the requirements in *California Code of Regulations*, Title 5 [5 *CCR*] Section 15496 in the Increased or Improved Services section of the LCAP.

Actions for Foster Youth: School districts, COEs, and charter schools that have a numerically significant foster youth student subgroup are encouraged to include specific actions in the LCAP designed to meet needs specific to foster youth students.

Required Actions

- LEAs with 30 or more English learners and/or 15 or more long-term English learners must include specific actions in the LCAP related to, at a minimum:
 - Language acquisition programs, as defined in EC Section 306, provided to students, and
 - Professional development for teachers.
 - If an LEA has both 30 or more English learners and 15 or more long-term English learners, the LEA must include actions for both English learners and long-term English learners.
- LEAs eligible for technical assistance pursuant to *EC* sections 47607.3, 52071, 52071.5, 52072, or 52072.5, must include specific actions within the LCAP related to its implementation of the work underway as part of technical assistance. The most common form of this technical assistance is frequently referred to as Differentiated Assistance.
- LEAs that have Red Dashboard indicators for (1) a school within the LEA, (2) a student group within the LEA, and/or (3) a student group within any school within the LEA must include one or more specific actions within the LCAP:
 - The specific action(s) must be directed towards the identified student group(s) and/or school(s) and must address the identified state indicator(s) for which the student group or school received the lowest performance level on the 2023 Dashboard. Each student group and/or school that receives the lowest performance level on the 2023 Dashboard must be addressed by one or more actions.
 - These required actions will be effective for the three-year LCAP cycle.

Increased or Improved Services for Foster Youth, English Learners, and Low-Income Students

Purpose

A well-written Increased or Improved Services section provides educational partners with a comprehensive description, within a single dedicated section, of how an LEA plans to increase or improve services for its unduplicated students as defined in *EC* Section 42238.02 in grades TK–12 as compared to all students in grades TK–12, as applicable, and how LEA-wide or schoolwide actions

identified for this purpose meet regulatory requirements. Descriptions provided should include sufficient detail yet be sufficiently succinct to promote a broader understanding of educational partners to facilitate their ability to provide input. An LEA's description in this section must align with the actions included in the Goals and Actions section as contributing.

Please Note: For the purpose of meeting the Increased or Improved Services requirement and consistent with *EC* Section 42238.02, long-term English learners are included in the English learner student group.

Statutory Requirements

An LEA is required to demonstrate in its LCAP how it is increasing or improving services for its students who are foster youth, English learners, and/or low-income, collectively referred to as unduplicated students, as compared to the services provided to all students in proportion to the increase in funding it receives based on the number and concentration of unduplicated students in the LEA (*EC* Section 42238.07[a][1], *EC* Section 52064[b][8][B]; 5 *CCR* Section 15496[a]). This proportionality percentage is also known as the "minimum proportionality percentage" or "MPP." The manner in which an LEA demonstrates it is meeting its MPP is two-fold: (1) through the expenditure of LCFF funds or through the identification of a Planned Percentage of Improved Services as documented in the Contributing Actions Table, and (2) through the explanations provided in the Increased or Improved Services for Foster Youth, English Learners, and Low-Income Students section.

To improve services means to grow services in quality and to increase services means to grow services in quantity. Services are increased or improved by those actions in the LCAP that are identified in the Goals and Actions section as contributing to the increased or improved services requirement, whether they are provided across the entire LEA (LEA-wide action), provided to an entire school (Schoolwide action), or solely provided to one or more unduplicated student group(s) (Limited action).

Therefore, for *any* action contributing to meet the increased or improved services requirement, the LEA must include an explanation of:

- How the action is increasing or improving services for the unduplicated student group(s) (Identified Needs and Action Design), and
- How the action meets the LEA's goals for its unduplicated pupils in the state and any local priority areas (Measurement of Effectiveness).

LEA-wide and Schoolwide Actions

In addition to the above required explanations, LEAs must provide a justification for why an LEA-wide or Schoolwide action is being provided to all students and how the action is intended to improve outcomes for unduplicated student group(s) as compared to all students.

• Conclusory statements that a service will help achieve an expected outcome for the goal, without an explicit connection or further explanation as to how, are not sufficient.

• Further, simply stating that an LEA has a high enrollment percentage of a specific student group or groups does not meet the increased or improved services standard because enrolling students is not the same as serving students.

For School Districts Only

Actions provided on an **LEA-wide** basis at **school districts with an unduplicated pupil percentage of less than 55 percent** must also include a description of how the actions are the most effective use of the funds to meet the district's goals for its unduplicated pupils in the state and any local priority areas. The description must provide the basis for this determination, including any alternatives considered, supporting research, experience, or educational theory.

Actions provided on a **Schoolwide** basis for **schools with less than 40 percent enrollment of unduplicated pupils** must also include a description of how these actions are the most effective use of the funds to meet the district's goals for its unduplicated pupils in the state and any local priority areas. The description must provide the basis for this determination, including any alternatives considered, supporting research, experience, or educational theory.

Requirements and Instructions

Complete the tables as follows:

Total Projected LCFF Supplemental and/or Concentration Grants

 Specify the amount of LCFF supplemental and concentration grant funds the LEA estimates it will receive in the coming year based on the number and concentration of foster youth, English learner, and low-income students. This amount includes the Additional 15 percent LCFF Concentration Grant.

Projected Additional 15 percent LCFF Concentration Grant

• Specify the amount of additional LCFF concentration grant add-on funding, as described in *EC* Section 42238.02, that the LEA estimates it will receive in the coming year.

Projected Percentage to Increase or Improve Services for the Coming School Year

• Specify the estimated percentage by which services for unduplicated pupils must be increased or improved as compared to the services provided to all students in the LCAP year as calculated pursuant to 5 *CCR* Section 15496(a)(7).

LCFF Carryover — Percentage

• Specify the LCFF Carryover — Percentage identified in the LCFF Carryover Table. If a carryover percentage is not identified in the LCFF Carryover Table, specify a percentage of zero (0.00%).

LCFF Carryover — Dollar

• Specify the LCFF Carryover — Dollar amount identified in the LCFF Carryover Table. If a carryover amount is not identified in the LCFF Carryover Table, specify an amount of zero (\$0).

Total Percentage to Increase or Improve Services for the Coming School Year

Add the Projected Percentage to Increase or Improve Services for the Coming School Year and the Proportional LCFF Required
Carryover Percentage and specify the percentage. This is the LEA's percentage by which services for unduplicated pupils must
be increased or improved as compared to the services provided to all students in the LCAP year, as calculated pursuant to
5 CCR Section 15496(a)(7).

Required Descriptions:

LEA-wide and Schoolwide Actions

For each action being provided to an entire LEA or school, provide an explanation of (1) the unique identified need(s) of the unduplicated student group(s) for whom the action is principally directed, (2) how the action is designed to address the identified need(s) and why it is being provided on an LEA or schoolwide basis, and (3) the metric(s) used to measure the effectiveness of the action in improving outcomes for the unduplicated student group(s).

If the LEA has provided this required description in the Action Descriptions, state as such within the table.

Complete the table as follows:

Identified Need(s)

Provide an explanation of the unique identified need(s) of the LEA's unduplicated student group(s) for whom the action is principally directed.

An LEA demonstrates how an action is principally directed towards an unduplicated student group(s) when the LEA explains the need(s), condition(s), or circumstance(s) of the unduplicated student group(s) identified through a needs assessment and how the action addresses them. A meaningful needs assessment includes, at a minimum, analysis of applicable student achievement data and educational partner feedback.

How the Action(s) are Designed to Address Need(s) and Why it is Provided on an LEA-wide or Schoolwide Basis

Provide an explanation of how the action as designed will address the unique identified need(s) of the LEA's unduplicated student group(s) for whom the action is principally directed and the rationale for why the action is being provided on an LEA-wide or schoolwide basis.

- As stated above, conclusory statements that a service will help achieve an expected outcome for the goal, without an explicit connection or further explanation as to how, are not sufficient.
- Further, simply stating that an LEA has a high enrollment percentage of a specific student group or groups does not meet the increased or improved services standard because enrolling students is not the same as serving students.

Metric(s) to Monitor Effectiveness

Identify the metric(s) being used to measure the progress and effectiveness of the action(s).

Note for COEs and Charter Schools: In the case of COEs and charter schools, schoolwide and LEA-wide are considered to be synonymous.

Limited Actions

For each action being solely provided to one or more unduplicated student group(s), provide an explanation of (1) the unique identified need(s) of the unduplicated student group(s) being served, (2) how the action is designed to address the identified need(s), and (3) how the effectiveness of the action in improving outcomes for the unduplicated student group(s) will be measured.

If the LEA has provided the required descriptions in the Action Descriptions, state as such.

Complete the table as follows:

Identified Need(s)

Provide an explanation of the unique need(s) of the unduplicated student group(s) being served identified through the LEA's needs assessment. A meaningful needs assessment includes, at a minimum, analysis of applicable student achievement data and educational partner feedback.

How the Action(s) are Designed to Address Need(s)

Provide an explanation of how the action is designed to address the unique identified need(s) of the unduplicated student group(s) being served.

Metric(s) to Monitor Effectiveness

Identify the metric(s) being used to measure the progress and effectiveness of the action(s).

For any limited action contributing to meeting the increased or improved services requirement that is associated with a Planned Percentage of Improved Services in the Contributing Summary Table rather than an expenditure of LCFF funds, describe the methodology that was used to determine the contribution of the action towards the proportional percentage, as applicable.

- For each action with an identified Planned Percentage of Improved Services, identify the goal and action number and describe the methodology that was used.
- When identifying a Planned Percentage of Improved Services, the LEA must describe the methodology that it used to determine
 the contribution of the action towards the proportional percentage. The percentage of improved services for an action
 corresponds to the amount of LCFF funding that the LEA estimates it would expend to implement the action if it were funded.
- For example, an LEA determines that there is a need to analyze data to ensure that instructional aides and expanded learning providers know what targeted supports to provide to students who are foster youth. The LEA could implement this action by hiring additional staff to collect and analyze data and to coordinate supports for students, which, based on the LEA's current pay scale, the LEA estimates would cost \$165,000. Instead, the LEA chooses to utilize a portion of existing staff time to analyze data relating to students who are foster youth. This analysis will then be shared with site principals who will use the data to coordinate services provided by instructional assistants and expanded learning providers to target support to students. In this example, the LEA would divide the estimated cost of \$165,000 by the amount of LCFF Funding identified in the Total Planned Expenditures Table and then convert the quotient to a percentage. This percentage is the Planned Percentage of Improved Services for the action.

Additional Concentration Grant Funding

A description of the plan for how the additional concentration grant add-on funding identified above will be used to increase the number of staff providing direct services to students at schools that have a high concentration (above 55 percent) of foster youth, English learners, and low-income students, as applicable.

An LEA that receives the additional concentration grant add-on described in *EC* Section 42238.02 is required to demonstrate how it is using these funds to increase the number of staff who provide direct services to students at schools with an enrollment of unduplicated students that is greater than 55 percent as compared to the number of staff who provide direct services to students at schools with an enrollment of unduplicated students that is equal to or less than 55 percent. The staff who provide direct services to students must be certificated staff and/or classified staff employed by the LEA; classified staff includes custodial staff.

Provide the following descriptions, as applicable to the LEA:

- An LEA that does not receive a concentration grant or the concentration grant add-on must indicate that a response to this
 prompt is not applicable.
- Identify the goal and action numbers of the actions in the LCAP that the LEA is implementing to meet the requirement to increase the number of staff who provide direct services to students at schools with an enrollment of unduplicated students that is greater than 55 percent.
- An LEA that does not have comparison schools from which to describe how it is using the concentration grant add-on funds, such as a single-school LEA or an LEA that only has schools with an enrollment of unduplicated students that is greater than 55 percent, must describe how it is using the funds to increase the number of credentialed staff, classified staff, or both, including custodial staff, who provide direct services to students at selected schools and the criteria used to determine which schools require additional staffing support.
- In the event that an additional concentration grant add-on is not sufficient to increase staff providing direct services to students at a school with an enrollment of unduplicated students that is greater than 55 percent, the LEA must describe how it is using the funds to retain staff providing direct services to students at a school with an enrollment of unduplicated students that is greater than 55 percent.

Complete the table as follows:

- Provide the staff-to-student ratio of classified staff providing direct services to students with a concentration of unduplicated students that is 55 percent or less and the staff-to-student ratio of classified staff providing direct services to students at schools with a concentration of unduplicated students that is greater than 55 percent, as applicable to the LEA.
 - The LEA may group its schools by grade span (Elementary, Middle/Junior High, and High Schools), as applicable to the LEA.
 - The staff-to-student ratio must be based on the number of full-time equivalent (FTE) staff and the number of enrolled students as counted on the first Wednesday in October of each year.
- Provide the staff-to-student ratio of certificated staff providing direct services to students at schools with a concentration of unduplicated students that is 55 percent or less and the staff-to-student ratio of certificated staff providing direct services to

students at schools with a concentration of unduplicated students that is greater than 55 percent, as applicable to the LEA.

- The LEA may group its schools by grade span (Elementary, Middle/Junior High, and High Schools), as applicable to the LEA.
- The staff-to-student ratio must be based on the number of FTE staff and the number of enrolled students as counted on the first Wednesday in October of each year.

Action Tables

Complete the Total Planned Expenditures Table for each action in the LCAP. The information entered into this table will automatically populate the other Action Tables. Information is only entered into the Total Planned Expenditures Table, the Annual Update Table, the Contributing Actions Annual Update Table, and the LCFF Carryover Table. The word "input" has been added to column headers to aid in identifying the column(s) where information will be entered. Information is not entered on the remaining Action tables.

The following tables are required to be included as part of the LCAP adopted by the local governing board or governing body:

- Table 1: Total Planned Expenditures Table (for the coming LCAP Year)
- Table 2: Contributing Actions Table (for the coming LCAP Year)
- Table 3: Annual Update Table (for the current LCAP Year)
- Table 4: Contributing Actions Annual Update Table (for the current LCAP Year)
- Table 5: LCFF Carryover Table (for the current LCAP Year)

Note: The coming LCAP Year is the year that is being planned for, while the current LCAP year is the current year of implementation. For example, when developing the 2024–25 LCAP, 2024–25 will be the coming LCAP Year and 2023–24 will be the current LCAP Year.

Total Planned Expenditures Table

In the Total Planned Expenditures Table, input the following information for each action in the LCAP for that applicable LCAP year:

LCAP Year: Identify the applicable LCAP Year.

- 1. Projected LCFF Base Grant: Provide the total amount estimated LCFF entitlement for the coming school year, excluding the supplemental and concentration grants and the add-ons for the Targeted Instructional Improvement Block Grant program, the former Home-to-School Transportation program, and the Small School District Transportation program, pursuant to 5 CCR Section 15496(a)(8). Note that the LCFF Base Grant for purposes of the LCAP also includes the Necessary Small Schools and Economic Recovery Target allowances for school districts, and County Operations Grant for COEs. See EC sections 2574 (for COEs) and 42238.02 (for school districts and charter schools), as applicable, for LCFF entitlement calculations.
- 2. Projected LCFF Supplemental and/or Concentration Grants: Provide the total amount of LCFF supplemental and
 concentration grants estimated on the basis of the number and concentration of unduplicated students for the coming school
 year.
- 3. Projected Percentage to Increase or Improve Services for the Coming School Year: This percentage will not be entered; it is calculated based on the Projected LCFF Base Grant and the Projected LCFF Supplemental and/or Concentration Grants, pursuant to 5 CCR Section 15496(a)(8). This is the percentage by which services for unduplicated pupils must be increased or improved as compared to the services provided to all students in the coming LCAP year.
- **LCFF Carryover Percentage:** Specify the LCFF Carryover Percentage identified in the LCFF Carryover Table from the prior LCAP year. If a carryover percentage is not identified in the LCFF Carryover Table, specify a percentage of zero (0.00%).
- Total Percentage to Increase or Improve Services for the Coming School Year: This percentage will not be entered; it is
 calculated based on the Projected Percentage to Increase or Improve Services for the Coming School Year and the LCFF
 Carryover Percentage. This is the percentage by which the LEA must increase or improve services for unduplicated
 pupils as compared to the services provided to all students in the coming LCAP year.
- Goal #: Enter the LCAP Goal number for the action.
- Action #: Enter the action's number as indicated in the LCAP Goal.
- Action Title: Provide a title of the action.
- **Student Group(s)**: Indicate the student group or groups who will be the primary beneficiary of the action by entering "All," or by entering a specific student group or groups.

- Contributing to Increased or Improved Services?: Type "Yes" if the action is included as contributing to meeting the
 increased or improved services requirement; OR, type "No" if the action is not included as contributing to meeting the increased
 or improved services requirement.
- If "Yes" is entered into the Contributing column, then complete the following columns:
 - Scope: The scope of an action may be LEA-wide (i.e., districtwide, countywide, or charterwide), schoolwide, or limited.
 An action that is LEA-wide in scope upgrades the entire educational program of the LEA. An action that is schoolwide in scope upgrades the entire educational program of a single school. An action that is limited in its scope is an action that serves only one or more unduplicated student groups.
 - Unduplicated Student Group(s): Regardless of scope, contributing actions serve one or more unduplicated student groups. Indicate one or more unduplicated student groups for whom services are being increased or improved as compared to what all students receive.
 - Location: Identify the location where the action will be provided. If the action is provided to all schools within the LEA, the LEA must indicate "All Schools." If the action is provided to specific schools within the LEA or specific grade spans only, the LEA must enter "Specific Schools" or "Specific Grade Spans." Identify the individual school or a subset of schools or grade spans (e.g., all high schools or grades transitional kindergarten through grade five), as appropriate.
- **Time Span**: Enter "ongoing" if the action will be implemented for an indeterminate period of time. Otherwise, indicate the span of time for which the action will be implemented. For example, an LEA might enter "1 Year," or "2 Years," or "6 Months."
- Total Personnel: Enter the total amount of personnel expenditures utilized to implement this action.
- **Total Non-Personnel**: This amount will be automatically calculated based on information provided in the Total Personnel column and the Total Funds column.
- LCFF Funds: Enter the total amount of LCFF funds utilized to implement this action, if any. LCFF funds include all funds that make up an LEA's total LCFF target (i.e., base grant, grade span adjustment, supplemental grant, concentration grant, Targeted Instructional Improvement Block Grant, and Home-To-School Transportation).
 - Note: For an action to contribute towards meeting the increased or improved services requirement, it must include some
 measure of LCFF funding. The action may also include funding from other sources, however the extent to which an action

contributes to meeting the increased or improved services requirement is based on the LCFF funding being used to implement the action.

- Other State Funds: Enter the total amount of Other State Funds utilized to implement this action, if any.
 - Note: Equity Multiplier funds must be included in the "Other State Funds" category, not in the "LCFF Funds" category. As a reminder, Equity Multiplier funds must be used to supplement, not supplant, funding provided to Equity Multiplier schoolsites for purposes of the LCFF, the ELO-P, the LCRS, and/or the CCSPP. This means that Equity Multiplier funds must not be used to replace funding that an Equity Multiplier schoolsite would otherwise receive to implement LEA-wide actions identified in the LEA's LCAP or that an Equity Multiplier schoolsite would otherwise receive to implement provisions of the ELO-P, the LCRS, and/or the CCSPP.
- Local Funds: Enter the total amount of Local Funds utilized to implement this action, if any.
- **Federal Funds**: Enter the total amount of Federal Funds utilized to implement this action, if any.
- **Total Funds**: This amount is automatically calculated based on amounts entered in the previous four columns.
- Planned Percentage of Improved Services: For any action identified as contributing, being provided on a Limited basis to unduplicated students, and that does not have funding associated with the action, enter the planned quality improvement anticipated for the action as a percentage rounded to the nearest hundredth (0.00%). A limited action is an action that only serves foster youth, English learners, and/or low-income students.
 - As noted in the instructions for the Increased or Improved Services section, when identifying a Planned Percentage of Improved Services, the LEA must describe the methodology that it used to determine the contribution of the action towards the proportional percentage. The percentage of improved services for an action corresponds to the amount of LCFF funding that the LEA estimates it would expend to implement the action if it were funded. For example, an LEA determines that there is a need to analyze data to ensure that instructional aides and expanded learning providers know what targeted supports to provide to students who are foster youth. The LEA could implement this action by hiring additional staff to collect and analyze data and to coordinate supports for students, which, based on the LEA's current pay scale, the LEA estimates would cost \$165,000. Instead, the LEA chooses to utilize a portion of existing staff time to analyze data relating to students who are foster youth. This analysis will then be shared with site principals who will use the data to coordinate services provided by instructional assistants and expanded learning providers to target support to students. In this example, the LEA would divide the estimated cost of \$165,000 by the amount of LCFF Funding identified in the Data Entry Table and then convert the quotient to a percentage. This percentage is the Planned Percentage of Improved Services for the action.

Contributing Actions Table

As noted above, information will not be entered in the Contributing Actions Table; however, the 'Contributing to Increased or Improved Services?' column will need to be checked to ensure that only actions with a "Yes" are displaying. If actions with a "No" are displayed or

if actions that are contributing are not displaying in the column, use the drop-down menu in the column header to filter only the "Yes" responses.

Annual Update Table

In the Annual Update Table, provide the following information for each action in the LCAP for the relevant LCAP year:

• **Estimated Actual Expenditures**: Enter the total estimated actual expenditures to implement this action, if any.

Contributing Actions Annual Update Table

In the Contributing Actions Annual Update Table, check the 'Contributing to Increased or Improved Services?' column to ensure that only actions with a "Yes" are displaying. If actions with a "No" are displayed or if actions that are contributing are not displaying in the column, use the drop-down menu in the column header to filter only the "Yes" responses. Provide the following information for each contributing action in the LCAP for the relevant LCAP year:

- 6. Estimated Actual LCFF Supplemental and/or Concentration Grants: Provide the total amount of LCFF supplemental and
 concentration grants estimated based on the number and concentration of unduplicated students in the current school year.
- Estimated Actual Expenditures for Contributing Actions: Enter the total estimated actual expenditure of LCFF funds used to implement this action, if any.
- **Estimated Actual Percentage of Improved Services:** For any action identified as contributing, being provided on a Limited basis only to unduplicated students, and that does not have funding associated with the action, enter the total estimated actual quality improvement anticipated for the action as a percentage rounded to the nearest hundredth (0.00%).
 - Building on the example provided above for calculating the Planned Percentage of Improved Services, the LEA in the example implements the action. As part of the annual update process, the LEA reviews implementation and student outcome data and determines that the action was implemented with fidelity and that outcomes for foster youth students improved. The LEA reviews the original estimated cost for the action and determines that had it hired additional staff to collect and analyze data and to coordinate supports for students that estimated actual cost would have been \$169,500 due to a cost of living adjustment. The LEA would divide the estimated actual cost of \$169,500 by the amount of LCFF Funding identified in the Data Entry Table and then convert the quotient to a percentage. This percentage is the Estimated Actual Percentage of Improved Services for the action.

LCFF Carryover Table

• 9. Estimated Actual LCFF Base Grant: Provide the total amount of estimated LCFF Target Entitlement for the current school year, excluding the supplemental and concentration grants and the add-ons for the Targeted Instructional Improvement Block Grant program, the former Home-to-School Transportation program, and the Small School District Transportation program,

pursuant to 5 *CCR* Section 15496(a)(8). Note that the LCFF Base Grant for purposes of the LCAP also includes the Necessary Small Schools and Economic Recovery Target allowances for school districts, and County Operations Grant for COEs. See *EC* sections 2574 (for COEs) and 42238.02 (for school districts and charter schools), as applicable, for LCFF entitlement calculations.

• 10. Total Percentage to Increase or Improve Services for the Current School Year: This percentage will not be entered. The percentage is calculated based on the amounts of the Estimated Actual LCFF Base Grant (9) and the Estimated Actual LCFF Supplemental and/or Concentration Grants (6), pursuant to 5 CCR Section 15496(a)(8), plus the LCFF Carryover – Percentage from the prior year. This is the percentage by which services for unduplicated pupils must be increased or improved as compared to the services provided to all students in the current LCAP year.

Calculations in the Action Tables

To reduce the duplication of effort of LEAs, the Action Tables include functionality such as pre-population of fields and cells based on the information provided in the Data Entry Table, the Annual Update Summary Table, and the Contributing Actions Table. For transparency, the functionality and calculations used are provided below.

Contributing Actions Table

- 4. Total Planned Contributing Expenditures (LCFF Funds)
 - This amount is the total of the Planned Expenditures for Contributing Actions (LCFF Funds) column.
- 5. Total Planned Percentage of Improved Services
 - This percentage is the total of the Planned Percentage of Improved Services column.
- Planned Percentage to Increase or Improve Services for the coming school year (4 divided by 1, plus 5)
 - This percentage is calculated by dividing the Total Planned Contributing Expenditures (4) by the Projected LCFF Base Grant (1), converting the quotient to a percentage, and adding it to the Total Planned Percentage of Improved Services (5).

Contributing Actions Annual Update Table

Pursuant to *EC* Section 42238.07(c)(2), if the Total Planned Contributing Expenditures (4) is less than the Estimated Actual LCFF Supplemental and Concentration Grants (6), the LEA is required to calculate the difference between the Total Planned Percentage of Improved Services (5) and the Total Estimated Actual Percentage of Improved Services (7). If the Total Planned Contributing

Expenditures (4) is equal to or greater than the Estimated Actual LCFF Supplemental and Concentration Grants (6), the Difference Between Planned and Estimated Actual Percentage of Improved Services will display "Not Required."

6. Estimated Actual LCFF Supplemental and Concentration Grants

 This is the total amount of LCFF supplemental and concentration grants the LEA estimates it will actually receive based on of the number and concentration of unduplicated students in the current school year.

4. Total Planned Contributing Expenditures (LCFF Funds)

This amount is the total of the Last Year's Planned Expenditures for Contributing Actions (LCFF Funds).

7. Total Estimated Actual Expenditures for Contributing Actions

This amount is the total of the Estimated Actual Expenditures for Contributing Actions (LCFF Funds).

Difference Between Planned and Estimated Actual Expenditures for Contributing Actions (Subtract 7 from 4)

 This amount is the Total Estimated Actual Expenditures for Contributing Actions (7) subtracted from the Total Planned Contributing Expenditures (4).

5. Total Planned Percentage of Improved Services (%)

This amount is the total of the Planned Percentage of Improved Services column.

8. Total Estimated Actual Percentage of Improved Services (%)

This amount is the total of the Estimated Actual Percentage of Improved Services column.

Difference Between Planned and Estimated Actual Percentage of Improved Services (Subtract 5 from 8)

 This amount is the Total Planned Percentage of Improved Services (5) subtracted from the Total Estimated Actual Percentage of Improved Services (8).

LCFF Carryover Table

- 10. Total Percentage to Increase or Improve Services for the Current School Year (6 divided by 9 plus Carryover %)
 - This percentage is the Estimated Actual LCFF Supplemental and/or Concentration Grants (6) divided by the Estimated Actual LCFF Base Grant (9) plus the LCFF Carryover – Percentage from the prior year.
- 11. Estimated Actual Percentage of Increased or Improved Services (7 divided by 9, plus 8)

• This percentage is the Total Estimated Actual Expenditures for Contributing Actions (7) divided by the LCFF Funding (9), then converting the quotient to a percentage and adding the Total Estimated Actual Percentage of Improved Services (8).

• 12. LCFF Carryover — Dollar Amount LCFF Carryover (Subtract 11 from 10 and multiply by 9)

o If the Estimated Actual Percentage of Increased or Improved Services (11) is less than the Estimated Actual Percentage to Increase or Improve Services (10), the LEA is required to carry over LCFF funds.
The amount of LCFF funds is calculated by subtracting the Estimated Actual Percentage to Increase or Improve Services (11) from the Estimated Actual Percentage of Increased or Improved Services (10) and then multiplying by the Estimated Actual LCFF Base Grant (9). This amount is the amount of LCFF funds that is required to be carried over to the coming year.

13. LCFF Carryover — Percentage (12 divided by 9)

 This percentage is the unmet portion of the Percentage to Increase or Improve Services that the LEA must carry over into the coming LCAP year. The percentage is calculated by dividing the LCFF Carryover (12) by the LCFF Funding (9).

LCFF Budget Overview for Parents

Local Educational Agency (LEA) Name: Golden Valley River

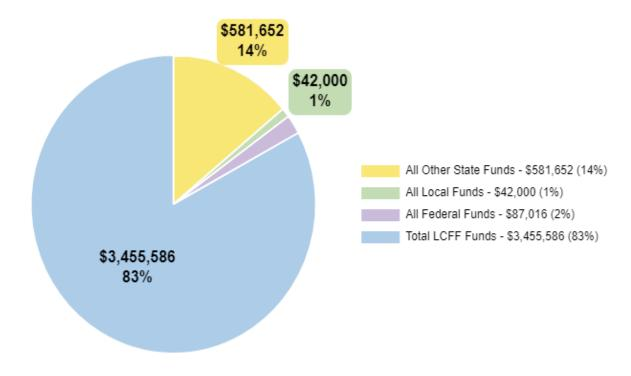
CDS Code: 34674470114983

School Year: 2024-25

LEA Contact Information: Caleb Buckley | cbuckley@goldenvalleycharter.org | 916-597-1478

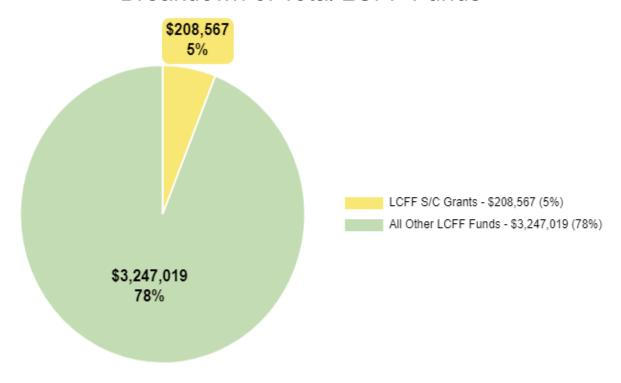
School districts receive funding from different sources: state funds under the Local Conmprove services for high needs studentstrol Funding Formula (LCFF), other state funds, local funds, and federal funds. LCFF funds include a base level of funding for all LEAs and extra funding - called "supplemental and concentration" grants - to LEAs based on the enrollment of high needs students (foster youth, English learners, and low-income students).

Budget Overview for the 2024-25 School Year Projected Revenue by Fund Source



Source	Funds	Percentage
All Other State Funds	\$581,652	14%
All Local Funds	\$42,000	1%
All Federal Funds	\$87,016	2%
Total LCFF Funds	\$3,455,586	83%

Breakdown of Total LCFF Funds



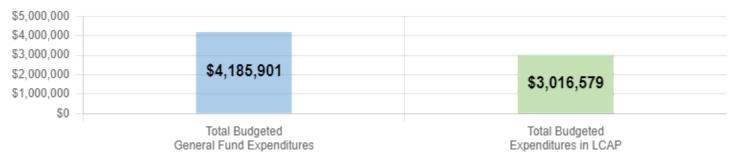
Source	Funds	Percentage
LCFF S/C Grants	\$208,567	5%
All Other LCFF Funds	\$3,247,019	78%

These charts show the total general purpose revenue Golden Valley River expects to receive in the coming year from all sources.

The total revenue projected for Golden Valley River is \$4,166,254, of which \$3,455,586 is Local Control Funding Formula (LCFF), \$581,652 is other state funds, \$42,000 is local funds, and \$87,016 is federal funds. Of the \$3,455,586 in LCFF Funds, \$208,567 is generated based on the enrollment of high needs students (foster youth, English learner, and low-income students).

The LCFF gives school districts more flexibility in deciding how to use state funds. In exchange, school districts must work with parents, educators, students, and the community to develop a Local Control and Accountability Plan (LCAP) that shows how they will use funds to serve students.

Budgeted Expenditures in the LCAP



This chart provides a quick summary of how much Golden Valley River plans to spend for 2024-25. It shows how much of the total is tied to planned actions and services in the LCAP.

Golden Valley River plans to spend \$4,185,901 for the 2024-25 school year. Of that amount, \$3,016,579 is tied to actions/services in the LCAP and \$1,169,322 is not included in the LCAP. The budgeted expenditures that are not included in the LCAP will be used for the following:

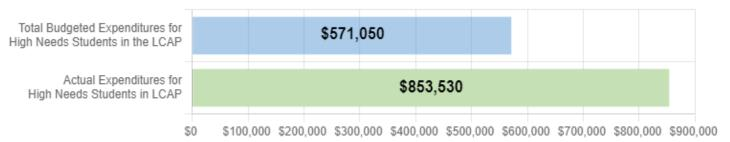
The budgeted expenditure that are not included in the LCAP will be used for general operating expenses.

Increased or Improved Services for High Needs Students in the LCAP for the 2024-25 School Year

In 2024-25, Golden Valley River is projecting it will receive \$208,567 based on the enrollment of foster youth, English learner, and low-income students. Golden Valley River must describe how it intends to increase or improve services for high needs students in the LCAP. Golden Valley River plans to spend \$2,692,929 towards meeting this requirement, as described in the LCAP.

Update on Increased or Improved Services for High Needs Students in 2023-24

Prior Year Expenditures: Increased or Improved Services for High Needs Students



This chart compares what Golden Valley River budgeted last year in the LCAP for actions and services that contribute to increasing or improving services for high needs students with what Golden Valley River estimates it has spent on actions and services that contribute to increasing or improving services for high needs students in the current year.

In 2023-24, Golden Valley River's LCAP budgeted \$571,050 for planned actions to increase or improve services for high needs students. Golden Valley River actually spent \$853,530 for actions to increase or improve services for high needs students in 2023-24.